

Reference Architecture Foundation for Service Oriented Architecture Version 1.0

Committee Specification Draft 04 / Public Review Draft 03

01 August 2012

Specification URIs

This version:

soa-ra-v1.0-csprd03.pdf (Authoritative) soa-ra-v1.0-csprd03.html soa-ra-v1.0-csprd03.doc

Previous version:

http://docs.oasis-open.org/soa-rm/soa-ra/v1.0/csprd02/soa-ra-v1.0-csprd02.pdf (Authoritative) http://docs.oasis-open.org/soa-rm/soa-ra/v1.0/csprd02/soa-ra-v1.0-csprd02.html http://docs.oasis-open.org/soa-rm/soa-ra/v1.0/csprd02/soa-ra-v1.0-csprd02.doc

Latest version:

N/A

Technical Committee:

OASIS Service Oriented Architecture Reference Model TC

Chair:

Ken Laskey (klaskey@mitre.org), MITRE Corporation

Editors:

Peter Brown (peter@peterfbrown.com), Individual Member
Jeff A. Estefan (jeffrey.a.estefan@jpl.nasa.gov), Jet Propulsion Laboratory
Ken Laskey (klaskey@mitre.org), MITRE Corporation
Francis G. McCabe (fmccabe@gmail.com), Individual Member
Danny Thornton (danny.thornton@ngc.com), Northrop Grumman

Related work:

This specification is related to:

 Reference Model for Service Oriented Architecture 1.0. 12 October 2006. OASIS Standard. http://docs.oasis-open.org/soa-rm/v1.0/soa-rm.html.

Abstract:

This document specifies the OASIS Reference Architecture Foundation for Service Oriented Architecture (SOA-RAF). It follows from the concepts and relationships defined in the OASIS Reference Model for Service Oriented Architecture as well as work conducted in other organizations. While it remains abstract in nature, the current document describes the foundation upon which specific SOA concrete architectures can be built.

The focus of the SOA-RAF is on an approach to integrating business with the information technology needed to support it. These issues are always present but are all the more important when business integration involves crossing ownership boundaries.

The SOA-RAF follows the recommended practice of describing architecture in terms of models, views, and viewpoints, as prescribed in the ANSI/IEEE 1471-2000 (now ISO/IEC 42010-2007) Standard.

It has three main views: the *Participation in a SOA Ecosystem* view which focuses on the way that participants are part of a Service Oriented Architecture ecosystem; the *Realization of a SOA Ecosystem* view which addresses the requirements for constructing a SOA-based system in a SOA ecosystem; and the *Ownership in a SOA Ecosystem* view which focuses on what is meant to own a SOA-based system.

The SOA-RAF is of value to Enterprise Architects, Business and IT Architects as well as CIOs and other senior executives involved in strategic business and IT planning.

Status:

This document was last revised or approved by the OASIS Service Oriented Architecture Reference Model TC on the above date. The level of approval is also listed above.

Technical Committee members should send comments on this specification to the Technical Committee's email list. Others should send comments to the Technical Committee by using the "Send A Comment" button on the Technical Committee's web page at http://www.oasisopen.org/committees/soa-rm/.

For information on whether any patents have been disclosed that may be essential to implementing this specification, and any offers of patent licensing terms, please refer to the Intellectual Property Rights section of the Technical Committee web page (http://www.oasisopen.org/committees/soa-rm/ipr.php).

Citation format:

When referencing this specification the following citation format should be used:

[SOA-RAF]

Reference Architecture Foundation for Service Oriented Architecture Version 1.0. 01 August 2012. OASIS Committee Specification Draft 04 / Public Review Draft 03.

Notices

Copyright © OASIS Open 2012. All Rights Reserved.

All capitalized terms in the following text have the meanings assigned to them in the OASIS Intellectual Property Rights Policy (the "OASIS IPR Policy"). The full Policy may be found at the OASIS website.

This document and translations of it may be copied and furnished to others, and derivative works that comment on or otherwise explain it or assist in its implementation may be prepared, copied, published, and distributed, in whole or in part, without restriction of any kind, provided that the above copyright notice and this section are included on all such copies and derivative works. However, this document itself may not be modified in any way, including by removing the copyright notice or references to OASIS, except as needed for the purpose of developing any document or deliverable produced by an OASIS Technical Committee (in which case the rules applicable to copyrights, as set forth in the OASIS IPR Policy, must be followed) or as required to translate it into languages other than English.

The limited permissions granted above are perpetual and will not be revoked by OASIS or its successors or assigns.

This document and the information contained herein is provided on an "AS IS" basis and OASIS DISCLAIMS ALL WARRANTIES, EXPRESS OR IMPLIED, INCLUDING BUT NOT LIMITED TO ANY WARRANTY THAT THE USE OF THE INFORMATION HEREIN WILL NOT INFRINGE ANY OWNERSHIP RIGHTS OR ANY IMPLIED WARRANTIES OF MERCHANTABILITY OR FITNESS FOR A PARTICULAR PURPOSE.

OASIS requests that any OASIS Party or any other party that believes it has patent claims that would necessarily be infringed by implementations of this OASIS Committee Specification or OASIS Standard, to notify OASIS TC Administrator and provide an indication of its willingness to grant patent licenses to such patent claims in a manner consistent with the IPR Mode of the OASIS Technical Committee that produced this specification.

OASIS invites any party to contact the OASIS TC Administrator if it is aware of a claim of ownership of any patent claims that would necessarily be infringed by implementations of this specification by a patent holder that is not willing to provide a license to such patent claims in a manner consistent with the IPR Mode of the OASIS Technical Committee that produced this specification. OASIS may include such claims on its website, but disclaims any obligation to do so.

OASIS takes no position regarding the validity or scope of any intellectual property or other rights that might be claimed to pertain to the implementation or use of the technology described in this document or the extent to which any license under such rights might or might not be available; neither does it represent that it has made any effort to identify any such rights. Information on OASIS' procedures with respect to rights in any document or deliverable produced by an OASIS Technical Committee can be found on the OASIS website. Copies of claims of rights made available for publication and any assurances of licenses to be made available, or the result of an attempt made to obtain a general license or permission for the use of such proprietary rights by implementers or users of this OASIS Committee Specification or OASIS Standard, can be obtained from the OASIS TC Administrator. OASIS makes no representation that any information or list of intellectual property rights will at any time be complete, or that any claims in such list are, in fact, Essential Claims.

The name "OASIS" is a trademark of OASIS, the owner and developer of this specification, and should be used only to refer to the organization and its official outputs. OASIS welcomes reference to, and implementation and use of, specifications, while reserving the right to enforce its marks against misleading uses. Please see http://www.oasis-open.org/policies-guidelines/trademark for above guidance.

Table of Contents

1.1 Context for Reference Architecture for SOA	10	01112221455
1.1.2 What is this Reference Architecture? 1.1.3 Relationship to the OASIS Reference Model for SOA 1.1.4 Relationship to other Reference Architectures 1.1.5 Expectations set by this Reference Architecture Foun 1.2 Service Oriented Architecture – An Ecosystems Perspecti 1.3 Viewpoints, Views and Models	11	111221455
 1.1.3 Relationship to the OASIS Reference Model for SOA 1.1.4 Relationship to other Reference Architectures 1.1.5 Expectations set by this Reference Architecture Foun 1.2 Service Oriented Architecture – An Ecosystems Perspecti 1.3 Viewpoints, Views and Models		1 1 2 2 4 4 5 5
 1.1.4 Relationship to other Reference Architectures 1.1.5 Expectations set by this Reference Architecture Foun 1.2 Service Oriented Architecture – An Ecosystems Perspecti 1.3 Viewpoints, Views and Models 	11 11 12 12 12 12 12 12 12 12 12 12 12 1	1 2 2 2 4 4 5 5
 1.1.4 Relationship to other Reference Architectures 1.1.5 Expectations set by this Reference Architecture Foun 1.2 Service Oriented Architecture – An Ecosystems Perspecti 1.3 Viewpoints, Views and Models 	11 11 12 12 12 12 12 12 12 12 12 12 12 1	1 2 2 2 4 4 5 5
Service Oriented Architecture – An Ecosystems Perspecti Sylviewpoints, Views and Models	ive	2 2 4 4 5 5
1.3 Viewpoints, Views and Models		2 4 4 5 5
·		2 4 4 5 5
1.3.1 ANSI/IEEE 1471-2000:ISO/IEC 42010-2007		4 4 5
		4 5 5
1.3.2 UML Modeling Notation		4 5
1.4 SOA-RAF Viewpoints		4 5
1.4.1 Participation in a SOA Ecosystem Viewpoint	15 15 15	5
1.4.2 Realization of a SOA Ecosystem Viewpoint	15 15	
1.4.3 Ownership in a SOA Ecosystem Viewpoint	15	5
1.5 Terminology		
1.6 References	4.5	5
1.6.1 Normative References	15	5
1.6.2 Non-Normative References	16	3
2 Architectural Goals and Principles	17	7
2.1 Goals and Critical Success Factors of the Reference Arch	itecture Foundation17	7
2.1.1 Goals		7
2.1.1.1 Effectiveness	17	7
2.1.1.2 Confidence		
2.1.1.3 Scalability		
2.1.2 Critical Success Factors		
2.1.2.1 Action		
2.1.2.2 Trust		
2.1.2.3 Interaction		
2.2 Principles of this Reference Architecture Foundation		
3 Participation in a SOA Ecosystem View		
3.1 SOA Ecosystem Model		
3.2 Social Structure in a SOA Ecosystem Model		
3.2.1 Stakeholders, Participants, Actors and Delegates		
3.2.2 Social Structures and Roles		
3.2.2.1 Authority, Rights, and Responsibilities		
3.2.2.2 Permissions and Obligations		
3.2.2.3 Service Roles		
3.2.3 Needs, Requirements and Capabilities		
3.2.4 Resource and Ownership		
3.2.4.1 Resource		
3.2.4.2 Ownership	32	2
3.2.5 Establishing Execution Context	32	2

	3.2.5.1 Trust and Risk	33
	3.2.5.2 Policies and Contracts	34
	3.2.5.3 Communication	35
	3.2.5.4 Semantics and Semantic Engagement	35
	3.3 Action in a SOA Ecosystem Model	36
	3.3.1 Services Reflecting Business	37
	3.3.2 Activity, Action, and Joint Action	38
	3.3.3 State and Shared State	40
	3.4 Architectural Implications	40
	3.4.1 Social structures	
	3.4.2 Resource and Ownership	40
	3.4.3 Policies and Contracts	41
	3.4.4 Communications as a Means of Mediating Action	41
	3.4.5 Semantics	
	3.4.6 Trust and Risk	
	3.4.7 Needs, Requirements and Capabilities	42
	3.4.8 The Importance of Action	
4		
	4.1 Service Description Model	
	4.1.1 The Model for Service Description	
	4.1.1.1 Elements Common to General Description	
	4.1.1.2 Assigning Values to Description Instances	
	4.1.1.3 Model Elements Specific to Service Description	48
	4.1.2 Use of Service Description	52
	4.1.2.1 Service Description in support of Service Interaction	52
	4.1.2.2 Description and Invoking Actions Against a Service	
	4.1.2.3 The Question of Multiple Business Functions	
	4.1.2.4 Service Description, Execution Context, and Service Interaction	
	4.1.3 Relationship to Other Description Models	
	4.1.4 Architectural Implications	
	4.2 Service Visibility Model	
	4.2.1 Visibility to Business	
	4.2.2 Visibility	
	4.2.2.1 Awareness	
	4.2.2.2 Willingness	
	4.2.2.3 Reachability	
	4.2.3 Architectural Implications	
	4.3 Interacting with Services Model	
	4.3.1 Interaction Dependencies	
	4.3.2 Actions and Events	
	4.3.3 Message Exchange	
	4.3.3.1 Message Exchange Patterns (MEPs)	
	4.3.3.2 Request/Response MEP	
	4.3.3.3 Event Notification MEP	
	4.3.4 Composition of Services	
	4.3.5 Implementing Service Composition	
	4.3.5.1 Service-Oriented Business Processes	/1

	4.3.5.2 Service-Oriented Business Collaborations	72
	4.3.6 Architectural Implications of Interacting with Services	73
	4.4 Policies and Contracts Model	74
	4.4.1 Policy and Contract Representation	74
	4.4.2 Policy and Contract Enforcement	
	4.4.2.1 Enforcing Simple Policy Constraints	
	4.4.2.2 Conflict Resolution	
	4.4.3 Architectural Implications	
5	•	
_	5.1 Governance Model	
	5.1.1 Understanding Governance	
	5.1.1.1 Terminology	
	5.1.1.2 Relationship to Management	
	5.1.1.3 Why is SOA Governance Important?	
	5.1.1.4 Governance Stakeholders and Concerns	
	5.1.2 A Generic Model for Governance	
	5.1.2.1 Motivating Governance	
	5.1.2.2 Setting Up Governance	
	5.1.2.3 Carrying Out Governance	
	5.1.2.4 Ensuring Governance Compliance	83
	5.1.2.5 Considerations for Multiple Governance Chains	
	5.1.3 Governance Applied to SOA	
	5.1.3.1 Where SOA Governance is Different	84
	5.1.3.2 What Must be Governed	84
	5.1.3.3 Overarching Governance Concerns	86
	5.1.3.4 Considerations for SOA Governance	87
	5.1.4 Architectural Implications of SOA Governance	88
	5.2 Security Model	88
	5.2.1 Secure Interaction Concepts	89
	5.2.1.1 Confidentiality	89
	5.2.1.2 Integrity	89
	5.2.1.3 Authentication	
	5.2.1.4 Authorization	90
	5.2.1.5 Non-repudiation	91
	5.2.1.6 Availability	
	5.2.2 Where SOA Security is Different	91
	5.2.3 Security Threats	91
	5.2.3.1 Message alteration	91
	5.2.3.2 Message interception	
	5.2.3.3 Man in the middle	
	5.2.3.4 Spoofing	
	5.2.3.5 Denial of service attack	
	5.2.3.6 Replay attack	
	5.2.3.7 False repudiation	
	5.2.4 Security Responses	
	5.2.4.1 Privacy Enforcement	
	5.2.4.2 Integrity Protection	
	5.2.4.3 Message Replay Protection	93

5.2.4.4	Auditing and Logging	93
5.2.4.5	Graduated engagement	94
5.2.5 Acc	ess Control	94
	Conveying Authentication and Authorization Information	
5.2.5.2	Access Control Approaches	96
5.2.6 Arc	hitectural Implications of SOA Security	97
5.3 Manage	ment Model	97
5.3.1 Mai	nagement	97
5.3.2 Mai	nagement Means and Relationships	101
5.3.2.1	Management Policy	101
	Network Management	
	Security Management	
	Usage Management	
	nagement and Governance	
	nagement and Contracts	
	Management for Contracts and Policies	
	Contracts	
	Policies	
	Service Description and Management	
	nagement for Monitoring and Reporting	
	nagement for Infrastructure	
	hitectural Implication of the SOA Management	
	sting Model	
	ditional Software Testing as Basis for SOA Testing	
	Types of Testing	
	Range of Test Conditions	
	ting and the SOA Ecosystem	
	Testing and the Consumer Communities	
	Testing and the Evolving SOA Ecosystem	
	ments of SOA Testing	
	What is to be Tested How Testing is to be Done	
	Who Performs the Testing	
	How Testing Results are Reported	
	ting SOA Services	
	hitectural Implications for SOA Testing	
	ance	
	nance Targets	
	nance and Architectural Implications	
	•	
	nance Summary	
Appendix A.	Acknowledgements	
Appendix B.	Index of Defined Terms	
Appendix C.	Relationship to other SOA Open Standards	
=	ing the SOA Open Standards Landscape Around Architecture	
	vice-Aware Interoperability Framework: Canonical	
	eference Architecture	
$C \land DM \land D$	D	110

Table of Figures

Figure 1 - Model elements described in the Participation in a SOA Ecosystem view	20
Figure 2 - SOA Ecosystem Model	21
Figure 3 - Social Structure Model	23
Figure 4 – Stakeholders, Actors, Participants and Delegates	25
Figure 5 - Social Structures, Roles and Action	27
Figure 6 - Roles in a Service	29
Figure 7 - Cycle of Needs, Requirements, and Fulfillment	30
Figure 8 - Resources	31
Figure 9 - Willingness and Trust	33
Figure 10 – Policies, Contracts and Constraints	34
Figure 11: An Activity, expressed informally as a graph of Actions	38
Figure 12: Activity involving Actions across an ownership boundary	39
Figure 13 - Model Elements Described in the Realization of a SOA Ecosystem view	43
Figure 14 - General Description	45
Figure 15 - Representation of a Description	46
Figure 16 - Service Description	48
Figure 17 - Service Interface Description	49
Figure 18 - Service Functionality	50
Figure 19 - Model for Policies and Contracts as related to Service Participants	51
Figure 20 - Policies and Contracts, Metrics, and Compliance Records	52
Figure 21 - Relationship between Action and Components of Service Description Model	53
Figure 22 - Execution Context	56
Figure 23 - Interaction Description	57
Figure 24 - Visibility to Business	60
Figure 25 - Mediated Awareness	62
Figure 26 - Awareness in a SOA Ecosystem	63
Figure 27 - Service Reachability	64
Figure 28 - Interaction dependencies	66
Figure 29 - A 'message' denotes either an action or an event	66
Figure 30 - Fundamental SOA message exchange patterns (MEPs)	68
Figure 31 - Simple model of service composition	70
Figure 32 - Abstract example of a simple business process exposed as a service	71
Figure 33 - Abstract example of a more complex composition that relies on collaboration	72
Figure 34 - Policies and Contracts	74
Figure 35 - Model Elements Described in the Ownership in a SOA Ecosystem View	78
Figure 36 - Motivating Governance	80
Figure 37 - Setting Up Governance	81
Figure 38 - Carrying Out Governance	82
Figure 39 - Ensuring Governance Compliance	83
Figure 40 - Relationship Among Types of Governance	85

Figure 41 - Authorization	90
Figure 42 - Management model in SOA ecosystem	99
Figure 43 - Management Means and Relationships in a SOA ecosystem	101
Figure 44 - Management of the service interaction	103
Figure 45 - SOA Reference Architecture Positioning	117

1 Introduction

1

11

12

13

14

15

16

17

18 19

20

21

- 2 Service Oriented Architecture (SOA) is an architectural paradigm that has gained significant attention
- 3 within the information technology (IT) and business communities. The SOA ecosystem described in this
- 4 document bridges the area between business and IT. It is neither wholly IT nor wholly business, but is of
- 5 both worlds. Neither business nor IT completely own, govern and manage this SOA ecosystem. Both sets
- 6 of concerns must be accommodated for the SOA ecosystem to fulfill its purposes.
- 7 The OASIS Reference Model for SOA [SOA-RM] provides a common language for understanding the
- 8 important features of SOA but does not address the issues involved in constructing, using or owning a
- 9 SOA-based system. This document focuses on these aspects of SOA.
- 10 The intended audiences of this document and expected benefits to be realized include non-exhaustively:
 - Enterprise Architects will gain a better understanding when planning and designing enterprise systems of the principles that underlie Service Oriented Architecture;
 - Standards Architects and Analysts will be able to better position specific specifications in relation to each other in order to support the goals of SOA;
 - Decision Makers will be better informed as to the technology and resource implications of commissioning and living with a SOA-based system; in particular, the implications following from multiple ownership domains; and
 - Users/Developers will gain a better understanding of what is involved in participating in a SOAbased system.

1.1 Context for Reference Architecture for SOA

1.1.1 What is a Reference Architecture?

- 22 A reference architecture models the abstract architectural elements in the domain of interest independent
- of the technologies, protocols, and products that are used to implement a specific solution for the domain.
- 24 It differs from a reference model in that a reference model describes the important concepts and
- 25 relationships in the domain focusing on what distinguishes the elements of the domain; a reference
- architecture elaborates further on the model to show a more complete picture that includes showing what
- 27 is involved in realizing the modeled entities, while staying independent of any particular solution but
- 28 instead applies to a class of solutions.
- 29 It is possible to define reference architectures at many levels of detail or abstraction, and for many
- 30 different purposes. A reference architecture is not a concrete architecture; i.e., depending on the
- 31 requirements being addressed by the reference architecture, it generally will not completely specify all the
- 32 technologies, components and their relationships in sufficient detail to enable direct implementation.

soa-ra-v1.0-csprd03 Standards Track Work Product

¹ By *business* we refer to any activity that people are engaged in. We do not restrict the scope of SOA ecosystems to commercial applications.

1.1.2 What is this Reference Architecture?

- 34 There is a continuum of architectures, from the most abstract to the most detailed. As a Committee, we
- 35 have liaised and worked with other groups and organizations working in this space to ensure that our
- 36 efforts overlap as little as possible (we look at some of these other works in Appendix C). The result is
- 37 that this Reference Architecture is an abstract realization of SOA, focusing on the elements and their
- 38 relationships needed to enable SOA-based systems to be used, realized and owned while avoiding
- 39 reliance on specific concrete technologies. This positions the work at the more abstract end of the
- 40 continuum, and constitutes what is described in [TOGAF v9] as a 'foundation architecture'. It is
- 41 nonetheless a reference architecture as it remains solution-independent and is therefore characterized as
- 42 a Reference Architecture Foundation because it takes a first principles approach to architectural modeling
- 43 of SOA-based systems.

33

46

47

48

49

50

51 52

53 54

63

72

- While requirements are addressed more fully in Section 2, the SOA-RAF makes key assumptions that SOA-based systems involve:
 - Use of resources that are distributed across ownership boundaries:
 - people and systems interacting with each other, also across ownership boundaries;
 - security, management and governance that are similarly distributed across ownership boundaries; and
 - interaction between people and systems that is primarily through the exchange of messages with reliability that is appropriate for the intended uses and purposes.
 - Even in apparently homogenous structures, such as within a single organization, different groups and departments nonetheless often have ownership boundaries between them. This reflects organizational reality as well as the real motivations and desires of the people running those organizations.
- Such an environment as described above is an *ecosystem* and, specifically in the context of SOA-based systems, is a **SOA ecosystem**. This concept of an ecosystem perspective of SOA is elaborated further in
- 57 Section 1.2.
- 58 This SOA-RAF shows how Service Oriented Architecture fits into the life of users and stakeholders, how
- 59 SOA-based systems may be realized effectively, and what is involved in owning and managing them.
- This serves two purposes: to ensure that SOA-based systems take account of the specific constraints of
- a SOA ecosystem, and to allow the audience to focus on the high-level issues without becoming over-
- burdened with details of a particular implementation technology.

1.1.3 Relationship to the OASIS Reference Model for SOA

- 64 The OASIS Reference Model for Service Oriented Architecture identifies the key characteristics of SOA
- 65 and defines many of the important concepts needed to understand what SOA is and what makes it
- 66 important. The Reference Architecture Foundation takes the Reference Model as its starting point, in
- 67 particular the vocabulary and definition of important terms and concepts.
- The SOA-RAF goes further in that it shows how SOA-based systems can be realized albeit in an
- abstract way. As noted above, SOA-based systems are better thought of as dynamic systems rather than
- 70 stand-alone software products. Consequently, how they are used and managed is at least as important
- architecturally as how they are constructed.

1.1.4 Relationship to other Reference Architectures

- 73 Other SOA reference architectures have emerged in the industry, both from the analyst community and
- 74 the vendor/solution provider community. Some of these reference architectures are quite abstract in
- 75 relation to specific implementation technologies, while others are based on a solution or technology stack.
- 76 Still others use middleware technology such as an Enterprise Service Bus (ESB) as their architectural
- 77 foundation.
- 78 As with the Reference Model, this Reference Architecture is primarily focused on large-scale distributed
- 79 IT systems where the participants may be legally separate entities. It is quite possible for many aspects of
- 80 this Reference Architecture to be realized on guite different platforms.
- 81 In addition, this Reference Architecture Foundation, as the title illustrates, is intended to provide
- 82 foundational models on which to build other reference architectures and eventual concrete architectures.

83 The relationship to several other industry reference architectures for SOA and related SOA open 84 standards is described in Appendix C.

1.1.5 Expectations set by this Reference Architecture Foundation

86 This Reference Architecture Foundation is not a complete blueprint for realizing SOA-based systems. Nor 87 is it a technology map identifying all the technologies needed to realize SOA-based systems. It does identify many of the key aspects and components that will be present in any well designed SOA-based 88 89 system. In order to actually use, construct and manage SOA-based systems, many additional design 90

decisions and technology choices will need to be made.

85

91

92 93

94

95

96

97 98

99

100

101

102

103

107

108

109

110

111

112 113

114 115

116

117 118

119

120

121

122

123 124

125

126

127

128

129

1.2 Service Oriented Architecture – An Ecosystems **Perspective**

Many systems cannot be completely understood by a simple decomposition into parts and subsystems – in particular when many autonomous parts of the system are governing interactions. We need also to understand the context within which the system functions and the participants involved in making it function. This is the ecosystem. For example, a biological ecosystem is a self-sustaining and dynamic association of plants, animals, and the physical environment in which they live. Understanding an ecosystem often requires a holistic perspective that considers the relationships between the elements of the system and their environment at least as important as the individual parts of the system.

This Reference Architecture Foundation views the SOA architectural paradigm from an ecosystems perspective: whereas a system will be a capability developed to fulfill a defined set of needs, a SOA ecosystem is a space in which people, processes and machines act together to deliver those capabilities as services.

104 Viewed as whole, a SOA ecosystem is a network of discrete processes and machines that, together with 105 a community of people, creates, uses, and governs specific services as well as external suppliers of resources required by those services. 106

In a SOA ecosystem there may not be any single person or organization that is really 'in control' or 'in charge' of the whole although there are identifiable stakeholders who have influence within the community and control over aspects of the overall system.

The three key principles that inform our approach to a SOA ecosystem are:

- a SOA is a paradigm for exchange of value between independently acting participants;
- participants (and stakeholders in general) have legitimate claims to ownership of resources that are made available within the SOA ecosystem; and
- the behavior and performance of the participants are subject to rules of engagement which are captured in a series of policies and contracts.

1.3 Viewpoints, Views and Models

1.3.1 ANSI/IEEE 1471-2000:ISO/IEC 42010-2007

The SOA-RAF uses and follows the IEEE "Recommended Practice for Architectural Description of Software-Intensive Systems" [ANSI/IEEE 1471] and [ISO/IEC 42010]. An architectural description conforming to this standard must include the following six (6) elements:

- 1. Architectural description identification, version, and overview information
- 2. Identification of the system stakeholders and their concerns judged to be relevant to the
- 3. Specifications of each viewpoint that has been selected to organize the representation of the architecture and the rationale for those selections
- One or more architectural views.
- 5. A record of all known inconsistencies among the architectural description's required constituents
- 6. A rationale for selection of the architecture (in particular, showing how the architecture supports the identified stakeholders' concerns).

The standard defines the following terms²:

Architecture

130 131

132

133

134 135

136

137

138

139

140

141

142

143 144

145

146

147148

149

150

151

152 153

154

155

156 157

158

159

160 161

162

163164

165

166

The fundamental organization of a system embodied in its components, their relationships to each other, and to the environment, and the principles guiding its design and evolution.

Architectural Description

A collection of products that document the architecture.

System

A collection of components organized to accomplish a specific function or set of functions.

System Stakeholder

A system stakeholder is an individual, team, or organization (or classes thereof) with interests in, or concerns relative to, a system.

A stakeholder's concern should not be confused with either a need or a formal requirement. A concern, as understood here, is an area or topic of interest. Within that concern, system stakeholders may have many different requirements. In other words, something that is of interest or importance is not the same as something that is obligatory or of necessity **[TOGAF v9]**.

When describing architectures, it is important to identify stakeholder concerns and associate them with viewpoints to insure that those concerns are addressed in some manner by the models that comprise the views on the architecture. The standard defines views and viewpoints as follows:

View

A representation of the whole system from the perspective of a related set of concerns.

Viewpoint

A specification of the conventions for constructing and using a view. A pattern or template from which to develop individual views by establishing the purposes and audience for a view and the techniques for its creation and analysis.

In other words, a view is what the stakeholders see whereas the viewpoint defines the perspective from which the view is taken and the methods for, and constraints upon, modeling that view.

It is important to note that viewpoints are independent of a particular system (or solutions). In this way, the architect can select a set of candidate viewpoints first, or create new viewpoints, and then use those viewpoints to construct specific views that will be used to organize the architectural description. A view, on the other hand, is specific to a particular system. Therefore, the practice of creating an architectural description involves first selecting the viewpoints and then using those viewpoints to construct specific views for a particular system or subsystem. Note that the standard requires that each view corresponds to exactly one viewpoint. This helps maintain consistency among architectural views which is a normative requirement of the standard.

A view is comprised of one or more architectural models, where model is defined as:

Model

An abstraction or representation of some aspect of a thing (in this case, a system)

² See http://www.iso-architecture.org/ieee-1471/cm/cm-1471-2000.html for a diagram of the standard's Conceptual Framework

All architectural models used in a particular view are developed using the methods established by the architectural viewpoint associated with that view. An architectural model may participate in more than one view but a view must conform to a single viewpoint.

1.3.2 UML Modeling Notation

170171

172

173 174

175

176

177 178

179

180 181

182

183

184

185

186 187

188

189

An open standard modeling language is used to help visualize structural and behavioral architectural concepts. Although many architecture description languages exist, we have adopted the Unified Modeling Language™ 2 (UML® 2) [UML 2] as the main viewpoint modeling language. Normative UML is used unless otherwise stated but it should be noted that it can only partially describe the concepts in each model – it is important to read the text in order to gain a more complete understanding of the concepts being described in each section.

The UML presented should not be treated blindly or automatically: the models are intended to formalize the concepts and relationships defined and described in the text but the nature of the RAF means that it still concerns an abstract layer rather than an implementable layer.

1.4 SOA-RAF Viewpoints

The SOA-RAF specifies three views (described in detail in Sections 3, 4, and 5) that conform to three viewpoints: *Participation in a SOA Ecosystem*, *Realization of a SOA Ecosystem*, and *Ownership in a SOA Ecosystem*. There is a one-to-one correspondence between viewpoints and views (see Table 1).

	Viewpoint			
Viewpoint Element	Participation in a SOA Ecosystem	Realization of a SOA Ecosystem	Ownership in a SOA Ecosystem	
Main concepts covered	Captures what is meant for people to participate in a SOA ecosystem.	Captures what is meant to realize a SOA-based system in a SOA ecosystem.	Captures what is meant to own a SOA-based system in a SOA ecosystem	
Stakeholders addressed	All participants in the SOA ecosystem	Those involved in the design, development and deployment of SOA-based systems	Those involved in governing, managing, securing, and testing SOA-based systems	
Concerns addressed	Understanding ecosystem constraints and contexts in which business can be conducted predictably and effectively.	Effective construction of SOA-based systems.	Processes to ensure governance, management, security, and testing of SOA-based systems.	
Modeling Techniques used	UML class diagrams	UML class, sequence, component, activity, communication, and composite structure diagrams	UML class and communication diagrams	

Table 1 - Viewpoint specifications for the OASIS Reference Architecture Foundation for

1.4.1 Participation in a SOA Ecosystem Viewpoint

This viewpoint captures a SOA ecosystem as an environment for people to conduct their business. We do not limit the applicability of such an ecosystem to commercial and enterprise systems. We use the term business to include any transactional activity between multiple users.

- 190 All stakeholders in the ecosystem have concerns addressed by this viewpoint. The primary concern for
- 191 people is to ensure that they can conduct their business effectively and safely in accordance with the
- 192 SOA paradigm. The primary concern of decision makers is the relationships between people and
- organizations using systems for which they, as decision makers, are responsible but which they may not
- entirely own, and for which they may not own all of the components of the system.
- 195 Given SOA's value in allowing people to access, manage and provide services across, we must explicitly
- identify those boundaries and the implications of crossing them.

1.4.2 Realization of a SOA Ecosystem Viewpoint

- This viewpoint focuses on the infrastructure elements that are needed to support the construction of SOA-
- 199 based systems. From this viewpoint, we are concerned with the application of well-understood
- 200 technologies available to system architects to realize the SOA vision of managing systems and services
- that cross ownership boundaries.
- The stakeholders are essentially anyone involved in designing, constructing and deploying a SOA-based
- 203 system.

197

204

213

228

229

1.4.3 Ownership in a SOA Ecosystem Viewpoint

- 205 This viewpoint addresses the concerns involved in owning and managing SOA-based systems within the
- SOA ecosystem. Many of these concerns are not easily addressed by automation; instead, they often
- involve people-oriented processes such as governance bodies.
- 208 Owning a SOA-based system implies being able to manage an evolving system. It involves playing an
- active role in a wider ecosystem. This viewpoint is concerned with how systems are managed effectively,
- 210 how decisions are made and promulgated to the required end points; how to ensure that people may use
- 211 the system effectively; and how the system can be protected against, and recover from consequences of,
- 212 malicious intent.

1.5 Terminology

- The keywords "MUST", "MUST NOT", "REQUIRED" (and by extension, "REQUIRES"), "SHALL", "SHALL
- 215 NOT", "SHOULD", "SHOULD NOT", "RECOMMENDED", "MAY", and "OPTIONAL" in this document are
- 216 to be interpreted as described in [RFC2119].
- 217 References are surrounded with [square brackets and are in bold text].
- The terms "SOA-RAF", "this Reference Architecture" and "Reference Architecture Foundation" refer to
- 219 this document, while "the Reference Model" and "SOA-RM" refer to the OASIS Reference Model for
- 220 Service Oriented Architecture. [SOA-RM].
- 221 Usage of Terms
- 222 Certain terms are used in this document (in sections 3 to 6) to denote concepts that are formally defined
- here and intended to be used with the specific meanings indicated. Where mention is first made of a
- formally defined concept, or the term is used within the definition of another concept, we use a **bold font**.
- When this occurrence appears in the text substantially in advance of the formal definition, it is also
- 226 hyperlinked to the definition in the body of the text. A list of all such terms is included in the Index of
- 227 Terms at Appendix B.

1.6 References

1.6.1 Normative References

- 230 [ANSI/IEEE 1471] IEEE Recommended Practice for Architectural Description of Software-Intensive
- Systems, American National Standards Institute/Institute for Electrical and Electronics Engineers, September 21, 2000.
- 233 **[ISO/IEC 10746-2]** Information Technology Open Distributed Processing Reference Model: Foundations, International Organization for Standardization and International

235 236		Electromechanical Commission, 1999 (Also published as ITU-T recommendation X.902)
237	[ISO/IEC IS 19793]	Information Technology – Open Distributed Processing – Use of UML for ODP
238		System Specification, International Organization for Standardization and
239		International Electromechanical Commission, 2008 (Also published as ITU-T
240		recommendation X.906).
241	[ISO/IEC 42010]	System and software engineering — Recommended practice for architectural
242	-	description of software-intensive systems, International Organization for
243		Standardization and International Electrotechnical Commission, July 15, 2007.
244	[RFC 2119]	Key words for use in RFCs to Indicate Requirement Levels, S. Bradner, IETF
245	-	RFC 2119, March 1997, http://www.ietf.org/rfc/rfc2119.txt
246	[SOA-RM]	Reference Model for Service Oriented Architecture 1.0, OASIS Standard,
247	-	12 October 2006. http://docs.oasis-open.org/soa-rm/v1.0/soa-rm.pdf
248	[UML 2]	Unified Modeling Language: Superstructure, Ver. 2.1.1, OMG Adopted
249		Specification, OMG document formal/2007-02-05, Object Management Group,
250		Needham, MA, February 5, 2007.
251	[WSA]	Web Services Architecture, David Booth, et al., W3C Working Group Note, World
252	•	Wide Web Consortium (W3C) (Massachusetts Institute of Technology, European
253		Research Consortium for Informatics and Mathematics, Keio University),
254		February, 2004. http://www.w3.org/TR/2004/NOTE-ws-arch-20040211/

1.6.2 Non-Normative References

255

256	[DCMI]	Dublin Core Metadata Initiative, http://dublincore.org.	
257	[HOTLE]	SOA Governance - What You Need to Know, Matt Hotle, Gartner, 2010	
258	[IEEE 829]	IEEE Standard for Software Test Documentation, Institute for Electrical and	
259		Electronics Engineers, 16 September 1998	
260	[ISO 11179]	Information Technology Metadata registries (MDR), ISO/IEC 11179,	
261		http://metadata-standards.org/11179/	
262	[ISO/IEC 27002]	Information technology Security techniques - Code of practice for information	
263		security management, International Organization for Standardization and	
264		International Electrotechnical Commission, 2007	
265	[LININGTON]	Building Enterprise Systems with ODP, Peter Linington, Zoran Milosevic, Akira	
266		Tanaka, Antonio Vallecillo, Chapman & Hall / CRC, 2012	
267	[NEWCOMER/LOMOW]		
268		Understanding SOA with Web Services, Eric Newcomer and Greg Lomow,	
269		Addison-Wesley: Upper Saddle River, NJ, 2005.	
270	[SMITH]	Mitigating Risks Associated with Transitive Trust in Service Based Identity	
271		Propagation, K. Smith, Information Security Journal: A Global Perspective, 21:2,	
272		71-78, April 2012)	
273	[SOA NAV]	Navigating the SOA Open Standards Landscape Around Architecture,	
274		Heather Kreger and Jeff Estefan (Eds.), Joint Paper, The Open Group, OASIS,	
275		and OMG, July 2009. http://www.oasis-	
276		open.org/committees/download.php/32911/wp_soa_harmonize_d1.pdf	
277	[TOGAF v9]	The Open Group Architecture Framework (TOGAF), Version 9 Enterprise	
278		Edition, The Open Group, Doc Number: G091, February 2009.	
279	[WEILL]	IT Governance: How Top Performers Manage IT Decision Rights for Superior	
280		Results, Peter Weill and Jeanne W. Ross, Harvard Business School Press, 2004	

2 Architectural Goals and Principles

This section identifies the goals of this Reference Architecture Foundation and the architectural principles that underpin it.

2.1 Goals and Critical Success Factors of the Reference Architecture Foundation

286 There are three principal goals:

281

284

285

287

288

289

290

291

293

294

295

296

315

- 1. to show how SOA-based systems can effectively bring participants with needs ('consumers') to interact with participants offering appropriate capabilities as services ('producers');
- 2. for participants to have a clearly understood level of confidence as they interact using SOA-based systems; and
- 3. for SOA-based systems to be scaled for small or large systems as needed.
- 292 There are four factors critical to the achievement of these goals:
 - 1. **Action**: an account of participants' action within the ecosystem;
 - 2. **Trust**: an account of how participants' internal perceptions of the reliability of others guide their behavior (i.e., the trust that participants may or may not have in others)
 - 3. Interaction: an account of how participants can interact with each other; and
- 4. **Control**: an account of how the management and governance of the entire SOA ecosystem can be arranged.
- 299 These goals and success factors are expanded in the following subsections.

300 **2.1.1 Goals**

301 2.1.1.1 Effectiveness

- 302 A primary purpose of the SOA-RAF is to show how SOA-based systems ensure that participants can use
- the facilities of the system to meet their needs. This does not imply that every need has a SOA solution,
- but for those needs that can benefit, we look at what is needed to use the SOA paradigm effectively.
- 305 The key factors that govern effectiveness from a participant's perspective are actions undertaken—
- 306 especially across ownership boundaries with other participants in the ecosystem and lead to
- 307 measurable results.

308 **2.1.1.2 Confidence**

- 309 SOA-based systems should enable service providers and consumers to conduct their business with the
- appropriate level of confidence in the interaction. Confidence is especially important in situations that are
- 311 high-risk; this includes situations involving multiple ownership domains as well as situations involving the
- 312 use of sensitive resources.
- 313 Confidence has many dimensions: confidence in the successful interactions with other participants,
- 314 confidence in the assessment of trust, as well as confidence that the ecosystem is properly managed.

2.1.1.3 Scalability

- 316 The third goal of this reference architecture is scalability. In architectural terms, we determine scalability in
- 317 terms of the smooth growth of complex systems as the number and complexity of services and
- 318 interactions between participants increases. Another measure of scalability is the ease with which
- interactions can cross ownership boundaries.

320 2.1.2 Critical Success Factors

- 321 A critical success factor (CSF) is a property of the intended system, or a sub-goal that directly supports a
- goal and there is strong belief that without it the goal is unattainable. CSFs are not necessarily
- measurable in themselves. CSFs can be associated with more than one goal.
- In many cases, critical success factors are often denoted by adjectives; reliability, trustworthiness, and so
- on. In our analysis of the SOA paradigm, however, it seems more natural to identify four critical concepts
- 326 (nouns) that characterize important aspects of SOA:

327 **2.1.2.1 Action**

- 328 Participants' principal mode of participation in a SOA ecosystem is action; typically action in the interest of
- 329 achieving some desired real world effect. Understanding how action is related to SOA is thus critical to
- 330 the paradigm.

331 **2.1.2.2 Trust**

- 332 The viability of a SOA ecosystem depends on participants being able to effectively measure the
- trustworthiness of the system and of participants. Trust is a private assessment of a participant's belief in
- the integrity and reliability of the SOA ecosystem (see Section 3.2.5.1).
- 335 Trust can be analyzed in terms of trust in infrastructure facilities (otherwise known as reliability), trust in
- the relationships and effects that are realized by interactions with services, and trust in the integrity and
- 337 confidentiality of those interactions particularly with respect to external factors (otherwise known as
- 338 security).
- Note that there is a distinction between trust in a SOA-based system and trust in the capabilities
- 340 accessed via the SOA-based system. The former focuses on the role of SOA-based systems as a
- 341 *medium* for conducting business, the latter on the trustworthiness of participants in such systems. This
- architecture focuses on the former, while trying to encourage the latter.

2.1.2.3 Interaction

- In order for a SOA ecosystem to function, it is essential that the means for participants to interact with
- each other is available throughout the system. Interaction encompasses not only the mechanics and
- semantics of **communication** but also the means for discovering and offering communication.

347 **2.1.2.4 Control**

- 348 Given that a large-scale SOA-based system may be populated with many services, and used by large
- numbers of people; managing SOA-based systems properly is a critical factor for engendering confidence
- in them. This involves both managing the services themselves and managing the relationships between
- 351 people and the SOA-based systems they are utilizing; the latter being more commonly identified with
- 352 governance.
- 353 The governance of SOA-based systems requires decision makers to be able to set policies about
- 354 participants, services, and their relationships. It requires an ability to ensure that policies are effectively
- described and enforced. It also requires an effective means of measuring the historical and current
- 356 performances of services and participants.
- 357 The scope of management of SOA-based systems is constrained by the existence of multiple ownership
- 358 domains.

359

2.2 Principles of this Reference Architecture Foundation

- 360 The following principles serve as core tenets that guided the evolution of this reference architecture.
- 361 **Technology Neutrality**
- 362 Statement: Technology neutrality refers to independence from particular technologies.

363 Rationale: We view technology independence as important for three main reasons: technology 364 specific approach risks confusing issues that are technology specific with those that are 365 integrally involved with realizing SOA-based systems; and we believe that the principles 366 that underlie SOA-based systems have the potential to outlive any specific technologies 367 that are used to deliver them. Finally, a great proportion of this architecture is inherently 368 concerned with people, their relationships to services on SOA-based systems and to 369 each other. 370 Implications: The Reference Architecture Foundation must be technology neutral, meaning that we 371 assume that technology will continue to evolve, and that over the lifetime of this 372 architecture that multiple, potentially competing technologies will co-exist. Another 373 immediate implication of technology independence is that greater effort is needed on the 374 part of architects and other decision makers to construct systems based on this 375 architecture. 376 **Parsimony** 377 Statement: Parsimony refers to economy of design, avoiding complexity where possible and 378 minimizing the number of components and relationships needed. 379 Rationale: The hallmark of good design is parsimony, or "less is better." It promotes better understandability or comprehension of a domain of discourse by avoiding gratuitous 380 381 complexity, while being sufficiently rich to meet requirements. 382 Implications: Parsimoniously designed systems tend to have fewer but better targeted features. 383 **Distinction of Concerns** 384 Statement: Distinction of Concerns refers to the ability to cleanly identify and separate out the 385 concerns of specific stakeholders in such a way that it is possible to create architectural 386 models that reflect those stakeholders' viewpoint. In this way, an individual stakeholder or 387 a set of stakeholders that share common concerns only see those models that directly 388 address their respective areas of interest. 389 Rationale: As SOA-based systems become more mainstream and increasingly complex, it will be 390 important for the architecture to be able to scale. Trying to maintain a single, monolithic 391 architecture description that incorporates all models to address all possible system stakeholders and their associated concerns will not only rapidly become unmanageable 392 393 with rising system complexity, but it will become unusable as well. 394 Implications: This is a core tenet that drives this reference architecture to adopt the notion of 395 architectural viewpoints and corresponding views. A viewpoint provides the formalization 396 of the groupings of models representing one set of concerns relative to an architecture, 397 while a view is the actual representation of a particular system. The ability to leverage an 398 industry standard that formalizes this notion of architectural viewpoints and views helps us better ground these concepts for not only the developers of this reference architecture 399 but also for its readers. The IEEE Recommended Practice for Architectural Description of 400 Software-Intensive Systems [ANSI/IEEE 1471], [ISO/IEC 42010] is the standard that 401 402 serves as the basis for the structure and organization of this document. 403 **Applicability** 404 Statement: Applicability refers to that which is relevant. Here, an architecture is sought that is 405 relevant to as many facets and applications of SOA-based systems as possible; even 406 those yet unforeseen. 407 Rationale: An architecture that is not relevant to its domain of discourse will not be adopted and thus 408 likely to languish. 409 Implications: The Reference Architecture Foundation needs to be relevant to the problem of matching 410 needs and capabilities under disparate domains of ownership; to the concepts of 'Intranet 411 SOA' (SOA within the enterprise) as well as 'Internet SOA' (SOA outside the enterprise);

412 413 to the concept of 'Extranet SOA' (SOA within the extended enterprise, i.e., SOA with

suppliers and trading partners); and finally, to 'net-centric SOA' or 'Internet-ready SOA.'

3 Participation in a SOA Ecosystem View

No man is an island

No man is an island entire of itself; every man is a piece of the continent, a part of the main; if a clod be washed away by the sea, Europe is the less, as well as if a promontory were, as well as any manner of thy friends or of thine own were; any man's death diminishes me, because I am involved in mankind. And therefore never send to know for whom the bell tolls; it tolls for thee.

John Donne

The Participation in a SOA Ecosystem view in the SOA-RAF focuses on the constraints and context in which people conduct business using a SOA-based system. By business we mean any shared activity whose objective is to satisfy particular **needs** of each participant. To effectively employ the SOA paradigm, the architecture must take into account the fact and implications of different **ownership** domains, and how best to organize and utilize capabilities that are distributed across those different ownership domains. These are the main architectural issues that the Participation in a SOA Ecosystem view tries to address.

The subsections below expand on the abstract Reference Model by identifying more fully and with more specificity what challenges need to be addressed in order to successfully apply the SOA paradigm. Although this view does not provide a specific recipe, it does identify the important things that need to be considered and resolved within an ecosystem context.

The main models in this view are:

- The SOA Ecosystem Model introduces the main relationships between the social structure and the SOA-based System, as well as the key role played by the hybrid concept of participant in both.
- the Social Structure in a SOA Ecosystem Model introduces the key elements that underlie the
 relationships between participants and that must be considered as pre-conditions in order to
 effectively bring needs and capabilities together across ownership boundaries;
- the Action in a SOA Ecosystem Model introduces the key concepts involved in service actions, and shows how joint action and real-world effect are the target outcomes that motivate interacting in a SOA ecosystem.

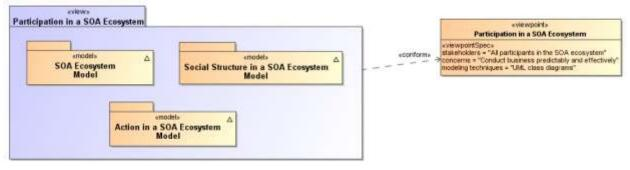


Figure 1 - Model elements described in the Participation in a SOA Ecosystem view

Furthermore, this *Participation in a SOA Ecosystem* view helps us understand the importance of execution context – the set of technical and business elements that allow interaction to occur in, and thus business to be conducted using, a SOA-based system.

The dominant mode of **communication** within a SOA ecosystem is electronic, supported by IT resources and artifacts. The **stakeholders** (see next section) are nonetheless people: since there is inherent indirection involved when people and systems interact using electronic means, we lay the foundations for

how *communication* can be used to represent and enable action. However, it is important to understand that these communications are usually a means to an end and not the primary interest of the participants of the ecosystem.

3.1 SOA Ecosystem Model

The OASIS SOA Reference Model defines *Service Oriented Architecture* (SOA) as "a paradigm for organizing and utilizing distributed capabilities that may be *under the control of different ownership domains*" (our emphasis) and *services* as "the mechanism by which needs and capabilities are brought together". The central focus of SOA is "the task or business function – getting something done."

Together, these ideas describe an environment in which business functions (realized in the form of services) address business needs. Service implementations utilize capabilities to produce specific (real world) effects that fulfill those business needs. Both those using the services, and the capabilities themselves, may be distributed across ownership domains, with different **policies** and conditions of use in force – this environment is referred to as a **SOA Ecosystem** and is modeled in *Figure 2*.

The role of a service in a SOA Ecosystem is to enable effective **business solutions** in this environment. Any technology system created to deliver a service in such an environment is referred to as a **SOA-based system**. SOA is thus a paradigm that guides the identification, design, implementation (i.e., organization), and utilization of such services. SOA-based systems act as technology-based proxies for activity that would otherwise be carried out within and between social structures.

A SOA-based system is concerned with how **actors** interact within a system to deliver a specific result - the delivery of a real world effect. The SOA ecosystem is concerned with all potential stakeholders and the roles that they can play; how some stakeholders' needs are satisfied by other stakeholders' solutions; how stakeholders assess **risk**; how they relate to each other through policies and **contracts**; and how they communicate and establish relationships of **trust** in the processes leading to the delivery of a specific result.

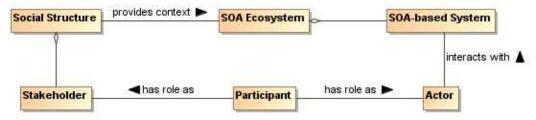


Figure 2 - SOA Ecosystem Model

SOA Ecosystem

An environment encompassing one or more **social structure(s)** and **SOA-based system(s)** that interact together to enable effective **business solutions**

SOA-based System

A technology system created to deliver a service within a **SOA Ecosystem**

Social Structures are defined and described in more detail in the next model, shown in *Figure 3*. **Stakeholders**, **Actors**, and **Participants** are formally defined in Section 3.2.1.

- Participants (as stakeholders and as actors), SOA-based systems, and the environment (or context)
- within which they all operate, taken together forms the SOA ecosystem. Participants (or their **delegates**)
- interact with a SOA-based system in the role of actors and are also members of a social structure in
- the role of stakeholders. Here we explicitly note that stakeholders and, thus, participants are people³
- because machines alone cannot truly have a stake in the outcomes of a social structure. Delegates may
- be human and nonhuman but are not directly stakeholders. Stakeholders, both Participants and Non-
- participants, may potentially benefit from the services delivered by the SOA-based system. Again, this is
- 495 discussed more fully in Section 3.2.1.
- 496 The SOA ecosystem may reflect the SOA-based activities within a particular enterprise or of a wider
- 497 network of one or more enterprises and individuals; these are modeled in and discussed with respect to
- 498 Figure 3. Although a SOA-based system is essentially an IT concern, it is nonetheless a system
- 499 engineered deliberately to be able to function in a SOA ecosystem. In this context, a service is the
- mechanism that brings a SOA-based system **capability** together with stakeholder needs in the wider
- 501 ecosystem.

510

- Several interdependent concerns are important in our view of a SOA ecosystem. The ecosystem includes
- stakeholders who are participants in the development, deployment and governance and use of a system
- and its services; or who may not participate in certain activities but are nonetheless are affected by the
- system. Actors whether stakeholder **participants** or delegates who act only on behalf of participants
- 506 (without themselves having any stake in the actions that they have been tasked to perform) are
- engaged in **actions** which have an impact on the real world and whose meaning and intent are
- 508 determined by implied or agreed-to semantics. This is discussed further in relation to the model in Figure 4
- and elaborated more fully in Section 3.3.

3.2 Social Structure in a SOA Ecosystem Model

- 511 The Social Structure Model explains the relationships between stakeholders and the social context in
- which they operate, within and between distinct boundaries. It is also the foundation for understanding
- security, governance and management in the SOA ecosystem.
- Actions undertaken by people (whether natural or legal persons) are performed in a social context that
- defines the relationships between them. That context is provided by **social structures** existing in society
- and the roles played by each person as stakeholders in those structures.
- 517 Whether informal peer groups, communities of practice, associations, enterprises, corporations,
- 518 government agencies, or entire nations, these structures interact with each other in the world, using
- treaties, contracts, market rules, handshakes, negotiations and when necessary have recourse to
- arbitration and legislation. They interact because there is a mutual benefit in doing so: one has something
- that the other can provide. They interact across defined or implicit **ownership boundaries** that define the
- limits of one structure (and the limits of its authority, responsibilities, capabilities, etc.) and the beginning
- of another.
- 525 Of allotties
- Social structures, together with their **constitution**, their stakeholders, their mission and goals, need
- 525 therefore to be understood when examining the role that technology plays. Technology systems play an
- increasing role in carrying out many of the functions performed by such structures and therefore model real-world procedures. The technology systems serve as proxies in digital space for these real-world
- 528 structures and procedures. The SOA paradigm is particularly concerned with designing, configuring and

soa-ra-v1.0-csprd03 Standards Track Work Product

³ 'People' and 'person' must be understood as both humans and 'legal persons', such as companies, who have **rights** and **responsibilities** similar to 'natural persons' (humans)

529 managing such systems across ownership boundaries precisely because this mirrors the real-world 530 interactions between discrete structures and across their ownership boundaries.

A stakeholder in a social structure will be involved in many 'actions' that do not involve a SOA-based system. Although such actions and the roles relating to them are outside the scope of this Reference Architecture Foundation, they may nonetheless result in constraining or otherwise impacting a given SOA ecosystem – for example, a new item of legislation that regulates service interactions. The terms Actor and Action used throughout the document refer thus only to SOA-based systems.

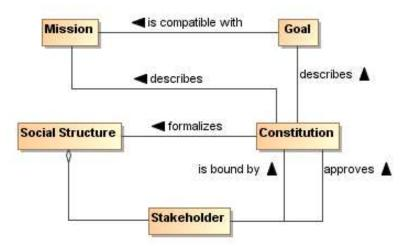


Figure 3 - Social Structure Model

Social Structure

A nexus of relationships amongst people brought together for a specific purpose, the structure's mission.

The social structure is established with an implied or explicitly defined mission, usually reflected in the goals laid down in the social structure's constitution or other 'charter'. Although goals are often expressed in terms of general ambitions for the social structure's work or of desired end states, objectives are expressed more formally in terms of specific, measurable, and achievable action required to realize those states. Action in the context of a social structure is discussed in Section 3.3.

A social structure may involve any number of persons as stakeholders and a large number of different relationships may exist among them. The organizing principle for these relationships is the social structure's mission. Any given person can be a stakeholder in multiple social structures and a social structure itself can be a stakeholder in its own right as part of a larger one or in another social structure entirely. These multiple roles can result in disagreements, particularly when the mission or goals of different social structures do not align.

A social structure can take different forms. An enterprise is a common kind of social structure with its distinct legal personality; an online community group might represent a social structure of peers that is very loose, albeit with a shared mission. A market represents a social structure of buyers and sellers. Legislation in different geo-political areas (from local and regional to national or global) provides a framework in which social structures can operate.

A social structure will further its goals in one of two ways:

- by acting alone, using its own resources;
- interacting with other structures and using their resources.

Many interactions take place within social structures. Some interactions may or may not cross ownership boundaries depending on the scale and internal organization of the structure (an enterprise, for example, can itself be composed of sub-enterprises). Our focus is on interactions *between* social structures, particularly as they determine the way that technology systems need to interact. Systems that are designed to do this are SOA-based systems.

The nature and extent of the interactions that take place will reflect, often implicitly, degrees of trust between people and the very specific circumstances of each person at the time, and over the course, of

their interactions. It is in the nature of a SOA ecosystem that these relationships are rendered more explicit and are formalized as a central part of what the **[SOA-RM]** refers to as Execution Context.

The validity of the interactions between social structures is not always clear and is often determined ultimately by relevant legislation. For example, when a customer buys a book over the Internet, the validity of the transaction may be determined by the place of incorporation of the book vendor, the residence of the buyer, or a combination of both. Such legal jurisdiction qualification is typically buried in the fine print of the service description.

Constitution

569

570

571

572

573574

575

576577

578

579

580

581 582

583 584

585

586

587

588

589

590

591

592

A set of **rules**, written or unwritten, that formalize the mission, goals, scope, and functioning of a **social structure**.

Every social structure functions according to **rules** by which people interact with each other within the structure. In some cases, this is based on an explicit agreement; in other cases, participants behave as though they agree to the constitution without a formal agreement. In still other cases, participants abide by the rules with some degree of reluctance. In all cases, the constitution may change over time; in those cases of implicit agreement, the change can occur quickly. Section 5.1 contains a detailed discussion of governance and SOA.

3.2.1 Stakeholders, Participants, Actors and Delegates

A social structure represents the interests of a collection of people who have **rights** and **responsibilities** within the structure. People have a 'stake' in such a social structure, and when that social structure is part of a SOA Ecosystem, the people continue to interact through their roles as stakeholders. In addition, people – either directly or through their delegates - interact with SOA-based (technology) systems. Here, the people interact through their roles as actors interacting with specific system-level activity.

A person who participates in a social structure as a stakeholder *and* interacts with a SOA-based system as an actor is defined as an ecosystem **Participant**. The concept of participant is particularly important as it reflects a hybrid role of a Stakeholder concerned with expressing needs and seeing those needs fulfilled *and* an Actor directly involved with system-level activity that result in necessary effects.

- The hybrid role of Participant provides a bridge between social structures within the wider (real-world) ecosystem in particular the world of the stakeholder and the more specific (usually technology-focused) system the world of the actor.
- The concept of the ecosystem therefore embraces all aspects of the 'real world', human-centered, social structures that are concerned with business interactions together with the technology-centered SOA-based system that deliver services:

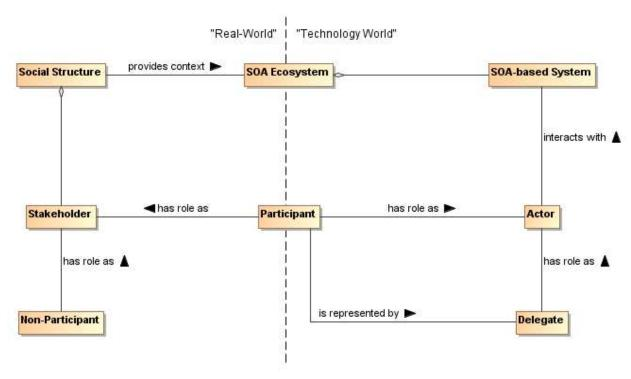


Figure 4 – Stakeholders, Actors, Participants and Delegates

Stakeholder

599 600

601

602

603

604

605 606

607

608 609

610

611 612

613

614

615

616 617

618 619

620

621

622

623

624

625

A person with an interest (a 'stake') in a **social structure**.

Not all stakeholders necessarily participate in all activities in the SOA ecosystem; indeed, the interest of non-participant stakeholders may be to realize the benefits of a well-functioning ecosystem and not suffer unwanted consequences. Non-participant stakeholders cannot all or always be identified in advance but due account is often taken of such stakeholder types, including potential customers, beneficiaries, and other affected third parties. A stakeholder may be a participant with respect to some activities and a non-participant with respect to others.

Actor

A role played either by a **Participant** or its **Delegate** and that interacts with a **SOA-based system**.

Participant

A person who plays a role *both* in the **SOA ecosystem** as a **stakeholder** *and* with the **SOA-based system** as an **actor** either

- directly, in the case of a human participant; or
- indirectly, via a delegate.

Not all participants are necessarily benign to the social structure: such 'negative stakeholders' might deliberately seek a negative impact on the ecosystem (such as hackers or criminals) and social structures will work to ensure that they are not able to operate as welcome participants.

Non-Participant

A person who plays no role as a **participant** in a **social structure**'s activities but nonetheless has an interest in, or is affected by, such activities.

Delegate

A role played by a human or an automated or semi-automated agent and acting on behalf of a **participant** but not directly sharing the participant's stake in the outcome.

- Many actors interact with a SOA-based system, including software agents that permit people to offer, and interact with, services; delegates that represent the interests of other participants; or security agents
- charged with managing the security of the ecosystem. Note that automated agents are *always* delegates,
- 629 in that they act on behalf of a participant.
- In the different models of the SOA-RAF, the term actor is used when action is being considered at the
- level of the SOA-based system and when it is not relevant who is carrying out the action. However, if the
- actor is acting explicitly on behalf of a participant, then we use the term delegate. This underlines the
- 633 importance of delegation in SOA-based systems, whether the delegation is of work procedures carried
- out by human agents who have no stake in the actions with which they are tasked but act on behalf of a
- participant who does; or whether the delegation is performed by technology (automation). On the other
- hand, if it is important to emphasize that when the actor is also a stakeholder in the ecosystem, then we
- use the term participant. This also underlines the pivotal role played by a participant, in a unique position
- between the social structure and the SOA-based system, in the broader ecosystem.
- The difference between a participant and a delegate is that a delegate acts on behalf of a participant and
- must have the authority to do so. Because of this, every social structure must clearly define the roles
- assigned to actors (whether participants or delegates) in carrying out activity within its domain.

3.2.2 Social Structures and Roles

- Social structures are abstractions: they cannot directly perform actions with SOA-based systems only
- actors can, whether they be participants acting under their own volition or delegates (human or not)
- simply following the instructions of participants. An actor advances the objectives of a social structure
- 646 through its interaction with SOA-based systems, influencing actions that deliver results. The specifics of
- the interaction depend on the roles defined by the social structure that the actor may assume or have conferred and the nature of the relationships between the stakeholders concerned. These relationship
- conferred and the nature of the relationships between the stakeholders concerned. These relationships can introduce constraints on an actor when engaged in an action. These points are illustrated in *Figure 5*.
- A role is not immutable and is often time-bound. An actor can have one or more roles concurrently and
- may change them over time and in different contexts, even over the course of a particular interaction.

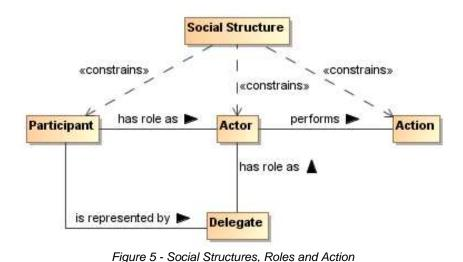
3.2.2.1 Authority, Rights, and Responsibilities

- One participant with appropriate authority in the social structure may formally designate a role for a
- delegate or another participant, with associated rights and responsibilities, and that authority may even
- qualify a period during which the designated role may be valid. In addition, while many roles are clearly
- 656 identified, with appropriate names and definitions of responsibilities, it is also possible to separately
- bestow rights, bestow or assume responsibilities and so on, often in a temporary fashion. For example,
- when a company president delegates certain responsibilities on another person, this does not imply that
- the other person has become company president. Likewise, a company president may bestow on
- someone else her role during a period of time that she is on vacation or otherwise unreachable with the
- understanding that she will re-assume the role when she returns from vacation.
- 662 Conversely, someone who exhibits qualification and skill may assume a role without any formal
- designation. For example, an office administrator who has demonstrated facility with personal computers
- may be known as (and thus assumed to role of) the 'go to' person for people who need help with their
- 665 computers.

642

652

- 666 The social structure is responsible for establishing the authority by which actors carry out actions in line
- with defined constraints:



668669670 Authority

671

672

673

674

675

676

677678

679 680

681

682 683

684 685

686

687

688 689

690

691

692

693

694

695 696

697 698

699

700

701

A **right** conferred on a **participant** to ensure that **actions** are carried out consistent with the objectives of a **social structure**.

Actions are carried out by actors, either participants themselves or delegates acting on their behalf, by interacting with the SOA-based system.

Right

A predetermined **permission** conferred upon an **actor** to perform some **action** or assume a role in relation to the **social structure**.

Rights can be constrained. For example, sellers might have a general right to refuse service to potential customers but this right could be constrained so as to be exercised only when certain criteria are met.

Responsibility

A predetermined **obligation** on a **participant** to ensure that some **action** is performed or assume a role in relation to other **participants**.

Responsibility implies human agency and thus aligns with participants and potentially human delegates but not with nonhuman delegates. This applies even if the consequences of such responsibility can impact other (human and non-human) actors. Having authority often implies having responsibility.

Rights, authorities, responsibilities and roles form the foundation for the security model as well as contributing to the governance model in the *Ownership in a SOA Ecosystem* View of the SOA-RAF.

3.2.2.2 Permissions and Obligations

People will assume and perform roles according to their actual or perceived rights and responsibilities, with or without explicit authority. In the context of a SOA ecosystem, human abilities and skills are relevant as they equip individuals with knowledge, information and tools that may be necessary to have meaningful and productive interactions with a view to achieving a desired outcome. For example, a person who wants a particular book, and has both the right and responsibility of purchasing the book from a given bookseller, will not have that need met from the online delegate of that bookstore if he does not know how to use a web browser. Equally, just because someone does have the requisite knowledge or skills does not entitle them *per se* to interact with a specific system.

Assuming or accepting rights and responsibilities depend on two important types of constraints that are relevant to a SOA ecosystem: Permission and Obligation.

Permission

A constraint that identifies **actions** that an **actor** is (or is not) allowed to perform and/or the **states** in which the actor is (or is not) permitted.

Note that permissions are distinct from ability, which refers to whether an actor has the capacity to perform the action. Permission does not always involve acting on behalf of anyone, nor does it imply or require the capacity to perform the action.

Obligation

702

703

704

705

706

707

708

709

710

711

712

713

714

715

716

717

718

719

720

721 722

723

724

725

726

727

728

729

730

A constraint that prescribes the **actions** that an **actor** must (or must not) perform and/or the **states** the actor must (or must not) attain or maintain.

An example of obligations is the case where the service **consumer** and **provider** (see below) have entered into an agreement to provide and consume a service such that the consumer is obligated to pay for the service and the provider is obligated to provide the service – based on the terms of the contract.

An obligation can also be a **requirement** to maintain a given **state**. This may range from a requirement to maintain a minimum balance on an account to a requirement that a service provider 'remember' that a particular service consumer is logged in.

Both permissions and obligations can be identified ahead of time, but only permissions can be validated a priori: before the intended action or before entering the constrained state. Obligations can only be validated a posteriori through some form of auditing or verification process.

3.2.2.3 Service Roles

As in roles generally, a participant can play one or more in the SOA ecosystem, depending on the context. A participant may be playing a role of a service provider in one relationship while simultaneously playing the role of a consumer in another. Roles inherent to the SOA paradigm include **Consumer**, **Provider**, **Owner**, and **Mediator**.

Provider

A role assumed by a **participant** who is offering a service.

Consumer

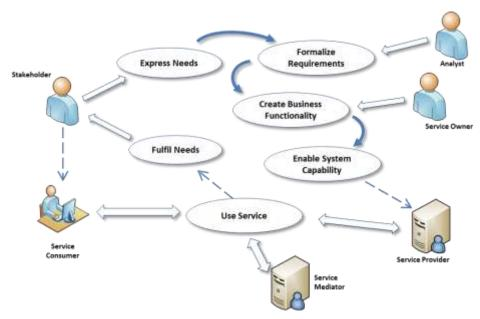
A role assumed by a participant who is interacting with a service in order to fulfill a need.

Mediator

A role assumed by a **participant** to facilitate interaction and connectivity in the offering and use of services.

Owner

A role assumed by a **participant** who is claiming and exercising **ownership** over a service.



754

766

767

768

769

770 771

772

773

- Service consumers typically initiate interactions, but this is not necessarily true in all situations.

 Additionally, several stakeholders may be involved in a service interaction supporting a given consumer.
- 735 The roles of service provider and service consumer are often seen as symmetrical, which is also not
- entirely correct. A stakeholder tends to express a **Need** in non-formal terms: "I want to buy that book".
- 737 The type of need that a service is intended to fulfill has to be formalized and encapsulated by designers
- and developers as a **Requirement**. This Requirement should then be reflected in the target service, as a
- 739 **Capability** that, when accessed via a service, delivers a **Real World Effect** to an arbitrary consumer:
- The chosen book is ordered for the consumer." It thus fulfills the need that has been defined for an archetypal consumer.
- Specific and particular customers may not experience a need exactly as captured by the service: "I don't
- want to pay that much for the book", "I wanted an eBook version", etc. There can therefore be a process
- of implicit and explicit negotiation between the consumer and the service, aimed at finding a 'best fit'
- between the consumer's specific need and the capabilities of the service that are available and consistent
- 746 with the service provider's offering. This process may continue up until the point that the consumer is able
- 747 to accept what is on offer as being the best fit and finally 'invokes' the service. 'Execution context' has
- thus been established. Conditions and agreements that contribute to the execution context are discussed
- 749 throughout this Reference Architecture.
- Service mediation by a participant can take many forms and may invoke and use other services in order
- to fulfill such mediation. For example, it might use a service registry in order to identify possible service
- partners; or, in our book-buying example, it might provide a price comparison service, suggest alternative
- suppliers, different language editions or delivery options.

3.2.3 Needs, Requirements and Capabilities

- Participants in a SOA ecosystem often need other participants to *do* something, leveraging a **capability** that they do not themselves possess. For example, a customer requiring a book may call upon a service
- 757 provider to deliver the book. Likewise, the service provider requires the customer to pay for it.
- There is a reason that participants are engaged: they have different **needs** and have or apply different
- 759 capabilities for satisfying them. These are core to the concept of a service. The SOA-RM defines a
- 760 service as "the mechanism by which needs and capabilities are brought together". This idea of services
- 761 being a mechanism 'between' needs and capabilities was introduced in order to emphasize capability as
- the notional or existing **business functionality** that would address a well-defined need. Service is
- 763 therefore the *implementation* of such business functionality such that it is accessible through a well-
- defined interface. A capability that is isolated (i.e., it is inaccessible to potential consumers) is

concerned with the underlying artifacts which make that delivery possible.

765 emphatically not a service.

Business Functionality

A defined set of business-aligned tasks that provide recognizable business value to consumer **stakeholders** and possibly others in the **SOA ecosystem**.

The idea of a service in a SOA ecosystem combines business functionality with implementation, including the artifacts needed and made available as IT resources. From the perspective of software developers, a SOA service enables the use of capabilities in an IT context. For the consumer, the service (combining business functionality and implementation) generates intended real world effects. The consumer is not

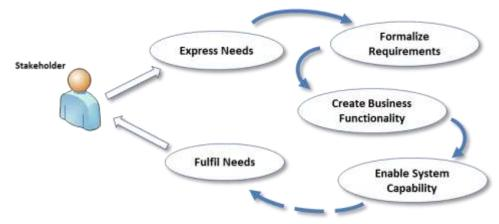


Figure 7 - Cycle of Needs, Requirements, and Fulfillment

In a SOA context, the stakeholder expresses a need (for example, the consumer who states "I want to buy a book") and looks to an appropriate service to fulfill that need and assesses issues such as the trustworthiness, intent and **willingness** of a particular provider. This ecosystem communication continues up to the point when the stakeholder is ready to act. The stakeholder will then interact with a provider by invoking a service (for example, by ordering the book using an online bookseller) and engaging in relevant actions with the system (at this point, in a role as an *actor*, interacting with the system through a browser or mobile device, validating the purchase, submitting billing and delivery details) with a view to achieving the desired real world effect (having the book delivered).

Need

A general statement expressed by a **stakeholder** of something deemed necessary.

A need may be formalized as one or more requirements that must be fulfilled in order to achieve a stated goal.

Requirement

A formal statement of a desired result (a real world effect) that, if achieved, will satisfy a need.

This requirement can then be used to create a capability that in turn can be brought to bear to satisfy that need. Both the requirement and the capability to fulfill it are expressed in terms of desired real world effect.

Capability

An ability to deliver a real world effect.

The Reference Model makes a distinction between a capability (as a *potential* to deliver the real world effect) and the ability of bringing that capability to bear (via a realized service) as the realization of the real world effect.

Real World Effect

A measurable change to the **shared state** of pertinent entities, relevant to and experienced by specific **stakeholders** of an **ecosystem**.

This implies measurable change in the overall state of the SOA ecosystem. In practice, however, it is specific state changes of certain entities that are relevant to particular participants that constitute the real world effect as experienced by those participants.

Objectives refer to real world effects that participants believe are achievable by a specific action or set of actions that deliver appropriate changes in shared state, as distinct from a more generally stated 'goal'. For example, someone may wish to have enough light to read a book. In order to satisfy that goal, the reader walks over to flip a light switch. The *objective* is to change the state of the light bulb, by turning on the lamp, whereas the *goal* is to be able to read. The *real world effect* is more light being available to enable the person to read.

While an effect is any measurable change resulting from an action, a SOA ecosystem is concerned more specifically with real world effects.

3.2.4 Resource and Ownership

3.2.4.1 Resource

A resource is generally understood as an asset: it has value to someone. Key to this concept in a SOA ecosystem is that a resource must be identifiable.

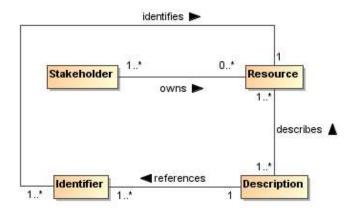


Figure 8 - Resources

Resource

An identifiable entity that has value to a **stakeholder**.

A resource may be identifiable by different methods but within a SOA ecosystem a resource must have at least one well-formed identifier that may be unambiguously resolved to the intended resource.

Codified (but not *implied*) contracts, policies, obligations, and permissions are all examples of resources, as are capabilities, services, service descriptions, and SOA-based systems. An *implied* policy, contract, obligation or permission would not be a resource, even though it may have value to a stakeholder, because it is not an identifiable entity.

Identifier

A sequence of characters that unambiguously indicates a particular **resource**.

Identifiers are assigned by social structures according to context, policies and procedures considered sufficient for that structure's purposes.

For example, a group of otherwise unrelated humans are all, in a given context, employees of a particular company and managed there as human resources. That company's policy is to assign each employee a unique identifier number and has processes in place to do this, including verifying documentary evidence (such as a birth certificate or ID). Each set of policies and procedures will reflect the needs of the social structure for its particular context. Resources are typically used or managed by different stakeholder groups, each of which may need to identify those resources in some particular way. As such, a given resource may have multiple identifiers, each valid for a different context. In a SOA ecosystem, it is good practice to use globally unique identifiers (for example, Internationalized Resource Identifiers, or IRIs) irrespective of any other resource identifier that might be in use for a particular context.

The ability to identify a resource is important in interactions to determine such things as rights and authorizations, to understand what functions are being performed and what the results mean, and to ensure repeatability or characterize differences with future interactions. Many interactions within a SOA ecosystem take place across ownership boundaries. Identifiers provide the means for all resources important to a given SOA-based system to be *unambiguously* identifiable at any moment and in any interaction.

Resources frequently have descriptions and the descriptions themselves may be considered resources.

This is discussed in Section 4.1.1. Resource description may link to other resources and their

descriptions; for example, a service description may link to a policy that constrains the conditions of use of the service.

3.2.4.2 Ownership

- Ownership is defined as a relationship between a stakeholder and a resource, where some stakeholder (in a role as owner) has certain claims with respect to the resource.
- Typically, the ownership relationship is one of control: the owner of a resource can control some aspect of the resource.

Ownership

849

854

855

856

857

858

859

860

861 862

863

872

873 874

875

876

877

878

879

880 881

882

883

884

885

A set of claims, expressed as **rights** and **responsibilities** that a **stakeholder** has in relation to a **resource**; it may include the right to transfer that ownership, or some subset of rights and responsibilities, to another entity.

To own a resource implies taking responsibility for creating, maintaining and, if it is to be available to others, provisioning the resource. More than one stakeholder may own different rights or responsibilities associated with a given service, such as one stakeholder having the responsibility to deploy a capability as a service, another owning the rights to the profits that result from charging consumers for using the service, and yet another owning the right to use the service. There may also be joint ownership of a resource, where the rights and responsibilities are shared.

A stakeholder who owns a resource may delegate some or all of these rights and responsibilities to others, but typically retains the responsibility to see that the delegated rights and responsibilities are exercised as intended

A crucial property that distinguishes ownership from a more limited right to use is the right to transfer rights and responsibilities totally and irrevocably to another. When participants use but do not own a resource, they may not be allowed to transfer the right to use the resource to a third participant. The owner of the resource maintains the rights and responsibilities of being able to authorize others to use the owned resource.

Ownership is defined in relation to the social structure relative to which the given rights and responsibilities are exercised. For example, there may be constraints on how ownership may be transferred, such as a government may not permit a corporation to transfer assets to a subsidiary in a different jurisdiction.

Ownership Boundary

The extent of **ownership** asserted by a **stakeholder** or a **social structure** over a set of **resources** and for which **rights** and **responsibilities** are claimed and (usually) recognized by other stakeholders.

3.2.5 Establishing Execution Context

In a SOA ecosystem, providers and consumers of services may be, or may be acting on behalf of, different owners, and thus the interaction between the provider and the consumer of a given service may necessarily cross an ownership boundary. It is important to identify these ownership boundaries in a SOA ecosystem and successfully crossing them in a key aspect of establishing execution context. This is turn requires that the elements identified in the following sections be addressed.

3.2.5.1 Trust and Risk

For an interaction to occur each actor must be able and willing to participate.

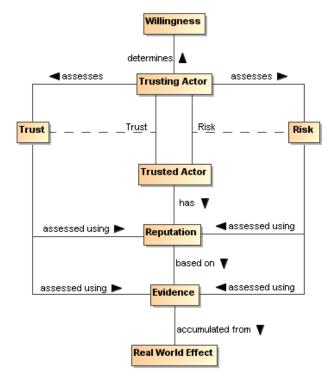


Figure 9 - Willingness and Trust

Willingness

The internal commitment of a human **actor** (or of an automated non-human agent acting on a **participant**'s behalf) to carry out its part of an interaction.

Willingness to interact is not the same as a willingness to perform requested actions, however. For example, a service provider that rejects all attempts to perform a particular action may still be fully willing and engaged in interacting with the consumer. Important considerations in establishing willingness are both **trust** and **risk**.

Trust

The private assessment or internal perception of one **actor** that another actor will perform **actions** in accordance with an assertion regarding a desired **real world effect**.

Risk

The private assessment or internal perception of the likelihood that certain undesirable **real world effects** will result from **actions** taken and the consequences or implications of such.

Trust is involved in all interactions and each actor will play a role as either (or alternately) a 'trusting' actor and a 'trusted' actor. These roles are needed in order that all actors can trust all others in any given interaction, at least to the extent required for continuance of the interaction. The degree and nature of that trust is likely to be different for each actor, most especially when those actors are in different ownership boundaries.

An actor perceiving risk may take actions to mitigate that risk. At one extreme this will result in a refusal to interact. Alternately, it may involve adding protection – for example by using encrypted communication and/or anonymization – to reduce the perception of risk. Often, standard procedures are put in place to increase trust and to mitigate risk.

 The assessments of trust and risk are based on evidence available to the *trusting* actor. In general, the trusting actor will seek evidence directly from the *trusted* actor (e.g., via documentation provided via the service description) as well as evidence of the reputation of the trusted actor (e.g., third-party annotations

916 such as consumer feedback).

Trust is based on the confidence that the trusting actor has accurately and sufficiently gathered and assessed evidence to the degree appropriate for the situation being assessed.

Assessment of trust is rarely binary. An actor is not completely trusted or untrusted because there is typically some degree of uncertainty in the accuracy or completeness of the evidence or the assessment. Similarly, there may be uncertainty in the amount and potential consequences of risk.

The relevance of trust to interaction depends on the assessment of risk. If there is little or no perceived risk, or the risk can be covered by another party who accepts responsibility for it, then the degree of trust may be less or not relevant in assessing possible actions. For example, most people consider there to be an acceptable level of risk to privacy when using search engines, and submit queries without any sense of trust being considered.

As perceived risk increases, the issue of trust becomes more of a consideration. For interactions with a high degree of risk, the trusting actor will typically require stronger or additional evidence when evaluating the balance between risk and trust. An example of high-risk is where a consumer's business is dependent on the provider's service meeting certain availability and security requirements. If the service fails to meet those requirements, the service consumer will go out of business. In this example, the consumer will look for evidence that the likelihood of the service not meeting the performance and security requirements is extremely low.

3.2.5.2 Policies and Contracts

As noted in the Reference Model, a policy represents some commitment and/or constraint advertised and enforced by a stakeholder and that stakeholder alone. A contract, on the other hand, represents an agreement by two or more participants. Enforcement of contracts may or may not be the responsibility of the parties to the agreement but is usually performed by a stakeholder in the ecosystem (public authority, legal system, etc.).

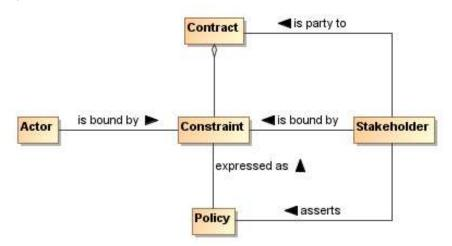


Figure 10 – Policies, Contracts and Constraints

Policy

An expression of constraints made by a **stakeholder** that the stakeholder commits to uphold and, if desired or necessary, enforce. The constraints are usually stated as **permissions** and **obligations** that affect the behavior of stakeholders or of any **actor** acting on their behalf.

Policies have an **owner** – the stakeholder who asserts and takes responsibility for the policy. This owner may or may not be the owner of the object of the policy. These constraints may affect the stakeholder asserting the policy or any other stakeholder involved. The constraints themselves represent some measurable limitation on the state or behavior of the object of the policy, or of those who interact with it.

Contract

950

951

952 953

954

955

956

957

958

959

960

961

962

963

964

965

966

967 968

969

970 971

972

973

974

975

976

977 978

984

985 986

987

988

989

An agreement made by two or more **participants** (the contracting parties) on a set of conditions (or contractual terms) together with a set of constraints that govern their behavior and/or **state** in fulfilling those conditions.

A service provider's policy may become a service provider/consumer contract when a service consumer agrees to the provider's policy. That agreement may be formal, or may be informal. If a consumer's policy and a provider's policy are mutually exclusive, then some form of negotiation (involving human interactions) or mediation must resolve the mutual exclusion before the service consumer/provider interaction can occur. Note that this also applies if the consumer instead of the provider introduces the policy.

Both policies and contracts imply a desire to see constraints respected and enforced. Stakeholders are responsible for ensuring that any constraints in the policy or contract are enforced, although the actual enforcement may be delegated to a different mechanism. A contract does not necessarily oblige the contracting parties to act (for example to use a service) but it does constrain how they act if and when the condition covered by the contract occurs (for example, when a service is invoked and used).

The realization of policies and contracts is discussed in Section 4.4 and contracts in the context of management are discussed in Section 5.3.4.

3.2.5.3 Communication

Communication

A process involving the exchange of information between a sender and one or more recipients and that ideally culminates in mutual understanding between them.

A communication involves a message, a sender of the message and at least one intended recipient, who must be able to correctly interpret the message – or at least those parts of the message relevant to sender and recipient in the particular context. Each must perform its respective role in order for the communication to be successful and failing which, communication is not effective.

A communication may involve any number of recipients. In some situations, the sender may not be aware of the recipient. However, without both a sender and a recipient, there is no communication. A given communication can be a simple one-way transmission and not require a response by the recipient. However, interaction does, necessarily, involve communication.

979 Message interpretation can itself be characterized in terms of **semantic engagement**: the proper understanding of a message in a given context.

We can characterize the necessary modes of interpretation in terms of a shared understanding of a common vocabulary (or mediation among vocabularies) and of the purpose of the communication. More formally, we can say that a communication has a combination of message and purpose.

In a SOA ecosystem, senders and recipients can be stakeholders, participants or actors, depending on whether execution context is being established or a specific interaction with the SOA-based system is in progress. Communications need not resemble human speech: indeed system-level machine-to-machine communication is typically highly stylized in form. It may take a particular form and involve terms not found in everyday human communication.

3.2.5.4 Semantics and Semantic Engagement

Shared understanding is vital to a trusted and effective ecosystem and is a prerequisite to joint action being carried out as intended. Semantics are therefore pervasive throughout SOA ecosystems and important in communications as described above, as well as a driver for policies and other aspects of the ecosystem.

In order to arrive at a shared understanding wherever this is necessary within the ecosystem, a
message's recipient must effectively understand and process statements, made in the sender's message,
in a manner appropriate and sufficient to the particular context. Within a SOA-based system, non-human
actors must at least be able to parse a message correctly (syntax) and act on the message's statements
in a manner consistent with the sender's intent.

Understanding and interpreting those assertions in a SOA-based system allows all the actors in any particular joint action to 'know' what may be expected of them. An actor can potentially 'understand' an assertion in a number of ways, but it is specifically the process of arriving at a *shared* understanding that is important in the ecosystem. This process is semantic engagement and it takes place in different forms throughout the SOA ecosystem. It can be instantaneous or progressively achieved. Participants – who play the role both as actors in the SOA-based system and as stakeholders in social structures and the wider ecosystem – can be pivotal in resolving problems of understanding and determining when there is a level of engagement appropriate and sufficient to the particular context.

Semantic Engagement

The process by which an **actor** engages with a set of assertions based on that actor's interpretation and understanding of those assertions.

Different actors have differing capabilities and requirements for understanding assertions. This is true for both human and non-human actors. For example, a purchase order process does not require that a message forwarding agent 'understand' the purchase order, but a processing agent does need to 'understand' the purchase order in order to know what to do with the order once received.

The impact of any assertion can only be fully understood in terms of specific social contexts that necessarily include the actors that are involved. For example, a policy statement that governs the actions relating to a particular resource may have a different impact or purpose for the participant that owns the resource than for the actor that is trying to access it: the former understands the purpose of the policy as a statement of enforcement - the latter understands it as a statement of constraint.

3.3 Action in a SOA Ecosystem Model

Participants cannot always achieve desired results by leveraging resources in their own ownership domain. This unfulfilled need leads them to seek and leverage services provided by other participants and using resources beyond their ownership and control. The participants identify service providers with which they think they can interact to achieve their objective and engage in joint action with those other actors (service providers) in order to bring about the desired outcome. The SOA ecosystem provides the environment in which this happens.

An action model is put forth a-priori by the service provider, and is effectively an undertaking by the service provider that the actions – identified in the action model and invoked consistent with the process model – will result in the described real world effect. The action model describes the actions leading to a real-world effect. A potential service consumer – who is interested in a particular outcome to satisfy their need – must understand those actions as capable of achieving that desired outcome.

When the consumer 'invokes' a service, a joint action is started as identified in the action model, consistent with the temporal sequence as defined by the process model, and where the consumer and the provider are the two parties of the joint action. Additionally, the consumer can be assured that the identified real-world effects will be accomplished through evidence provided via the service description.

Since the service provider does not know about all potential service consumers, the service provider may also describe what additional constraints are necessary in order for the service consumer to invoke particular actions, and thus participate in the joint action. These additional constraints, along with others that might not be listed, are preconditions for the joint action to occur and/or continue (as per the process model), and are referred to in the SOA-RM as execution context. Execution context goes all the way from human beings involved in aligning policies, semantics, network connectivity and communication protocols, to the automated negotiation of security protocols and end-points as the individual actions proceed through the process model.

Also, it is important to note that both actions and real world effect are recursive in nature, in the sense that they can often be broken down into more and more granularity depending on how they are examined and what level of detail is important.

All of these things are important to getting to the core of participants' concern in a SOA ecosystem: the ability to leverage resources or capabilities to achieve a desired outcome, and in particular where those resources or capabilities do not belong to them or are beyond their direct control. i.e., that are outside of their ownership boundary.

- 1050 In order to use such resources, participants must be able to identify their own needs; state those needs in
- the form of requirements; compose or identify a suitable business solution using resources or capabilities
- that will meet their needs; and engage in joint action the coordinated set of actions that participants
- 1053 pursue in order to achieve measurable results in furtherance of their goals.
- 1054 In order to act in a way that is appropriate and consistent, participants must communicate with each other
- about their own goals, objectives and policies, and those of others. This is the main concern of Semantic
- 1056 Engagement.

1062

1064

1065

1066 1067

1068

1069

1070

1071

1072

1073 1074

1075

- A key aspect of joint action revolves around the trust that both parties must exhibit in order to participate
- 1058 in the joint action. The willingness to act and a mutual understanding of both the information exchanged
- and the expected results is the particular focus of Sections 3.2.5.1 and 3.2.5.4.

3.3.1 Services Reflecting Business

- The SOA paradigm often emphasizes the interface through which service interaction is accomplished. While this enables predictable integration in the sense of traditional software development, the prescribed
- interface alone does not guarantee that services will be composable into business solutions.

Business Solution

A set of defined interactions that combine implemented or notional **business functionality** in order to address a set of business needs.

Composability

The ability to combine individual services, each providing defined **business functionality**, so as to provide more complex **business solutions**.

To achieve composability, capabilities must be identified that serve as building blocks for business solutions. In a SOA ecosystem, these building blocks are captured as services representing well-defined business functions, operating under well-defined policies and other constraints, and generating well-defined real world effects. These service building blocks should be relatively stable so as not to force repeated changes in the compositions that utilize them, but should also embody SOA attributes that readily support creating compositions that can be varied to reflect changing circumstances.

- The SOA paradigm emphasizes both composition of services and opacity of how a given service is implemented. With respect to opacity, the SOA-RM states that the service could carry out its described functionality through one or more automated and/or manual processes that in turn could invoke other available services.
- Any composition can itself be made available as a service and the details of the business functionality, conditions of use, and effects are among the information documented in its service description.
- 1082 Composability is important because many of the benefits of a SOA approach assume multiple uses for services, and multiple use requires that the service deliver a business function that is reusable in multiple business solutions. Simply providing a Web Service interface for an existing IT artifact does not, in general, create opportunities for sharing business functions. Furthermore, the use of tools to auto-
- 1086 generate service software interfaces will not guarantee services than can effectively be used within
- 1087 compositions if the underlying code represents programming constructs rather than business functions. In
- such cases, services that directly expose the software details will be as brittle to change as the underlying
- 1089 code and will not exhibit the characteristic of loose coupling.

3.3.2 Activity, Action, and Joint Action

1090

1091

1092

1093

1094 1095

1096

1097

1098

1099

1100

1101 1102

1103

In general terms, entities act in order to fulfill particular objectives. More precisely, they generate activity. An activity is made up of specific Actions (or other Activities) and is formally defined in **[ISO/IEC 10746-2]** as "a single-headed directed acyclic graph of actions..." It is most clearly understood diagrammatically:

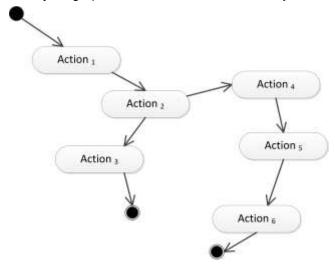
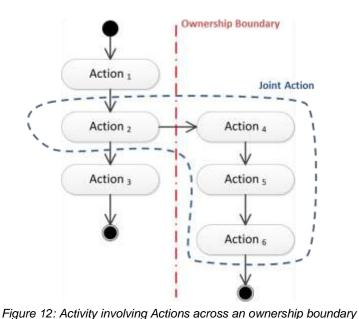


Figure 11: An Activity, expressed informally as a graph of Actions, with a single Start point and alternative End points

What constitutes an Action or an Activity will be a matter of context. For the SOA-RAF, an Action represents the smallest and most discrete activity that must be modeled for a given Viewpoint.

The form of Activity that is of most interest within a SOA ecosystem is that involving Actions as defined below and their interaction across ownership boundaries (and thus involving interaction between more than one actor) – we call this **joint action**. In *Figure 12* below, one line of activity (on the left) can be completed thru Action₃ without crossing any ownership boundary but the alternative path, starting at Action₄, can only be completed as a result of joint action across an ownership boundary:

⁴ See [ISO/IEC 10746] Part 2: Foundations



1105

Action

1104

1106

1107

1108

1109

1110

1111

1112

1127

1128

1129

1130

The application of intent by an **actor** to cause an effect.

The aspect of action that distinguishes it from mere force or accident is that someone *intends* that the action achieves a desired objective or effect. This definition of action is very general. In the case of SOA, we are mostly concerned with actions that take place within a system and have specific effects on the SOA ecosystem – defined in section 3.2.3 as real world effects. The actual real world effect of an action, however, may go beyond the intended effect.

- In order for multiple actors to participate in a joint action, they must each act according to their role within the joint action. This is achieved through communication and messaging.
- 1115 Communication the formulation, transmission, receipt and interpretation of messages is the 1116 foundation of all joint actions within the SOA ecosystem, given the inherent separation – often across 1117 ownership boundaries – of actors in the system.
- 1118 Communication between actors requires that they play the roles of 'sender' or 'receiver' of messages as 1119 appropriate to a particular action – although it is not necessarily required that they both be active 1120 simultaneously.
- An actor sends a message in order to communicate with other actors. The communication itself is often not intended as part of the desired real world effect but rather includes messages that seek to establish, manage, monitor report on, and guide the joint action throughout its execution.
- Like communication, joint action usually involves different actors. However, joint action resulting from the deliberate actions undertaken by different actors – *intentionally* impacts shared state within the system leading to real world effects.

Joint Action

The coordinated set of actions involving the efforts of two or more actors to achieve an effect.

- Note that the effect of a joint action is *not* always equivalent to one or more effects of the individual actions of the actors involved, i.e., it may be more than the sum of the parts.
- Different perspectives lead to either communication or joint action as being considered most important.
- For example, from the perspective of ecosystem security, the integrity of the communications may be
- dominant; from the perspective of ecosystem governance, the integrity of the joint action may be dominant.

3.3.3 State and Shared State

State

11351136

1137

1138

1139

1140

1141

1142 1143

1144

1145

1146

1147

1148

1149

1150

1151

1152 1153

1154

1155

1156

1157

11581159

1160

1161

1162

1163

1164

1165

1166 1167

1168

1169

1170

1171

1172

1173

1174

1175

1176

1177

1180

The condition of an entity at a particular time.

State is characterized by a set of facts that is true of the entity. In principle, the total state of an entity (or the world as a whole) is unbounded. In practice, we are concerned only with a subset of the state of an entity that is measurable and useful in a given context.

For example, the total state of a light bulb includes the temperature of the filament of the bulb, the composition of the glass, the dirt that is on the bulb's surface and so on. However, someone needing more light to read is only interested in whether the bulb is 'on' or 'off' and if it is working properly. That individual's characterization of the state of the bulb reduces to the fact: "bulb is now on".

In a SOA ecosystem, there is a distinction between the set of facts about an entity that only that entity can access and the set of facts that may be accessible to others, notably actors in the SOA-based system.

Private State

That part of an entity's **state** that is knowable by, and accessible to, only that entity.

Shared State

That part of an entity's **state** that is knowable by, and may be accessible to, other actors.

Note that shared state does not imply that the state *is* accessible to other actors. It simply refers to that subset of state that *may* be accessed by other actors. This will principally be the case when actors need to participate in joint actions.

It is the aggregation of the shared states of pertinent entities that constitutes the desired effect of a joint action. Thus the change to this shared state is what is experienced in the wider ecosystem as a real world effect

3.4 Architectural Implications

3.4.1 Social structures

A SOA ecosystem's participants are organized into various forms of social structure. Not all social structures are hierarchical: a SOA ecosystem **SHOULD** be able to incorporate peer-to-peer forms of organization as well as hierarchic structures. In addition, it **SHOULD** be possible to identify and manage any constitutional agreements that define the social structures present in a SOA ecosystem.

- Different social structures have different rules of engagement but predictable behavior is one of the underpinnings of trust. Mechanisms MUST therefore be available to:
 - o express constitutions and other organizing principles of participants;
 - o inherit rules of engagement from parent to child social structures.
- Social structures have roles and members and this impacts who may be authorized to act and in what circumstances. Mechanisms **MUST** be available to:
 - o identify and manage members of social structures
 - o Identify and manage attributes of the members
 - o describe roles and role adoption
- Social structures overlap and interact, giving rise to situations in which rules of engagement may conflict. In addition, a given actor may be a member of multiple social structures and the social structures may be associated with different jurisdictions. Mechanisms **MUST** be available to:
 - o identify the social structures that are active during a series of joint actions;
 - o identify and resolve conflicts and inconsistencies.

3.4.2 Resource and Ownership

- 1178 Communication about and between, visibility into, and leveraging of resources requires the unambiguous identification of those resources. Mechanisms **MUST** be available for:
 - Assigning and guaranteeing uniqueness of globally unique identifiers

- Identifying the extent of the enterprise over which the identifier must be understandable and unique
- Ensuring the longevity of identifiers (i.e., they cannot just change arbitrarily)

1184 3.4.3 Policies and Contracts

- Policies are expressed as constraints:
 - o Policies MUST be expressed
 - o Constraints MUST be enforceable
 - Management of potentially large numbers of policies MUST be achievable
- Policies have owners:

1185

1186

1187

1188

1190

1192

1195

1196 1197

1198

1199 1200

1201

1202

1203 1204

1205

1206

1207

1208

1209

1210

1215

1216

1217 1218

1219

1220

1221

1222 1223

1224

- Policies SHOULD be established by social structures.
- Policies may not be consistent with one another:
 - o Policy conflict resolution techniques MUST exist and be in place
- Agreements are accepted constraints:
 Contracts SHOULD be enforced
 - o Contracts **SHOULD** be enforced by mechanisms of the social structure

3.4.4 Communications as a Means of Mediating Action

Using message exchange for mediating action implies

- The structure of messages **MUST** be validated by:
 - Identifying the syntax of the message;
 - o Identifying the vocabularies used in the communication
 - Identifying the higher-level structure of the communication, such as policy assertion, contract enforcement, etc.
- A principal objective of communication is to mediate action, therefore:
 - o Messages **SHOULD** convey actions and events
 - Receiving a message is an action, but is not the same action as the action conveyed by the message
 - Actions are associated with objectives of the actors involved
 - Explicit representation of objectives may facilitate automated processing of messages
 - An actor agreeing to adopt an objective becomes responsible for that objective

3.4.5 Semantics

- Semantics is pervasive in a SOA ecosystem. There are many forms of utterance that are relevant to the ecosystem: apart from communicated content there are mission and policy statements, goals, objectives, descriptions, and agreements which are all forms of utterance.
- descriptions, and agreements which are all forms of attention.
- 1214 The operation of the SOA ecosystem is significantly enhanced if
 - A careful distinction is made between public semantics and private semantics. In particular, it
 MUST be possible for actors to process content such as communications, descriptions and
 policies solely on the basis of the public semantics of those utterances.
 - A well founded semantics MUST ensure that any assertions essential to the operator of the ecosystem (such as policy statements, and descriptions) have carefully chosen written expressions and associated decision procedures.
 - The role of vocabularies as a focal point for multiple actors to be able to understand each other is critical. While no two actors can fully share their interpretation of elements of vocabularies, they **SHOULD** be able to understand the intended public meaning of vocabularies' elements.

3.4.6 Trust and Risk

- In traditional systems, the balance between trust and risk is achieved by severely restricting interactions and by controlling the participants of a system.
- 1227 Actors **MUST** be able to explicitly reason about both trust and risk in order to effectively participate in a
- 1228 SOA ecosystem. The more open and public the SOA ecosystem is, the more important it is for actors to
- be able to reason about their participation.

3.4.7 Needs, Requirements and Capabilities

- In the process of capturing needs as requirements, and the subsequent requirements decomposition and allocation processes need to be informed by capabilities that already exist.
 - Architecture MUST take into account existing capabilities available as services

1234 3.4.8 The Importance of Action

- Participants participate in a SOA ecosystem in order to have their needs met. This involves action; both individual actions and joint actions.
- 1237 Any architectural realization of a SOA ecosystem **SHOULD** address:
- 1238 How actions are modeled:

1230

1233

1239

1240

1241

1242

1243

- o Identifying the performer or agent of the action;
- o the target of the action; and the
- verb of the action.
- Any explicit models of joint action SHOULD take into account
 - The possible compositions that define the joint action.
- The potential for multiple joint actions to be layered on top of each other

4 Realization of a SOA Ecosystem view

Make everything as simple as possible but no simpler.

Albert Einstein

The Realization of a SOA Ecosystem view focuses on elements that are needed to support the discovery of and interaction with services. The key questions asked are "What are services, what support is needed and how are they realized?"

The models in this view include the Service Description Model, the Service Visibility Model, the Interacting with Services Model, and the Policies and Contracts Model.

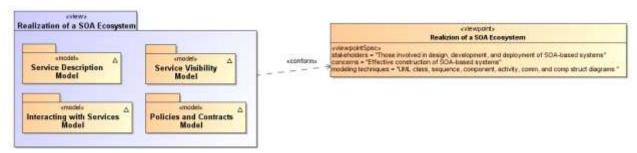


Figure 13 - Model Elements Described in the Realization of a SOA Ecosystem view

The Service Description Model informs the participants of what services exist and the conditions under which they can be used. The Policies and Contracts Model elaborates on the conditions under which service use is prescribed and agreements among participants in the SOA ecosystem.. The information in the service description as augmented by details of policy provides the basis for visibility as defined in the SOA Reference Model and captured in the Service Visibility Model. Finally, the process by which services are used under the defined conditions and agreements is described in the Interacting with Services Model.

4.1 Service Description Model

A service description is an artifact, often document-based, that defines or references the information needed to use, deploy, manage and otherwise control a service. This includes not only the information and behavior models associated with a service that define interaction via the service interface but also includes information needed to decide whether the service is appropriate for the current requirements of the service consumer. Thus, the service description should also include information such as service reachability, service functionality, and the policies associated with a service.

A service description artifact may be a single document or it may be an interlinked set of documents. For the purposes of this model, differences in representation are to be ignored, but the implications of a 'web of documents' are discussed later in this section.

There are several points to note regarding service description:

- The Reference Model states that one of the hallmarks of SOA is the large amount of associated description. The model presented below focuses on the description of services but it is equally important to consider the descriptions of the consumer, other participants, and needed resources other than services.
- Descriptions are inherently incomplete but may be determined as sufficient when it is possible for the participants to access and use the described services based only on the descriptions provided. This means that, at one end of the spectrum, a description along the lines of "That service on that machine" may be sufficient for the intended audience. On the other extreme, a service description with a machine-process-able description of the semantics of its operations and real world effects may be required for services accessed via automated service discovery and planning systems.

- Descriptions come with context, i.e. a given description comprises information needed to
 adequately support the context. For example, a list of items can define a version of a service, but
 for many contexts an indicated version number is sufficient without the detailed list. The current
 model focuses on the description needed by a service consumer to understand what the service
 does, under what conditions the service will do it, how well the service does it, and what steps are
 needed by the consumer to initiate and complete a service interaction. Such information also
 enables the service provider to clearly specify what is being provided and the intended conditions
 of use.
 - Descriptions change over time as, for example, the ingredients and nutrition information for food labeling continues to evolve. A need for transparency of transactions may require additional description for those associated contexts.
- Description always proceeds from a basis of what is considered 'common knowledge'. This may
 be social conventions that are commonly expected or possibly codified in law. It is impossible to
 describe everything and it can be expected that a mechanism as far reaching as SOA will also
 connect entities where there is inconsistent 'common' knowledge.
- Descriptions become the collection point of information related to a service or any other resource, but it is not necessarily the originating point or the motivation for generating this information. In particular, given a SOA service as the access to an underlying capability, the service may point to some of the capability's previously generated description, e.g. a service providing access to a data store may also have access to information indicating the freshness of the data.

These points emphasize that there is no one 'right' description for all contexts and for all time. Several descriptions for the same subject may exist at the same time, and this emphasizes the importance of the description referencing source material maintained by that material's owner rather than having multiple copies that become out of synch and inconsistent.

1309 It may also prove useful for a description assembled for one context to cross-reference description
1310 assembled for another context as a way of referencing ancillary information without overburdening any
1311 single description. Rather than a single artifact, description can be thought of as a web of documents that
1312 enhance the total available description.

This Reference Architecture Foundation uses the term service description for consistency with the concept defined in the Reference Model. Some SOA literature treats the idea of a 'service contract' as equivalent to service description. In the SOA-RAF, the term service description is preferred. Replacing the term 'service description' with the term 'service contract' implies that just one side of the interaction is governing and misses the point that a single set of policies identified by a service description may lead to numerous contracts, i.e. service level agreements, leveraging the same description.

4.1.1 The Model for Service Description

Figure 14 shows Service Description as a subclass of the general Description class. As well as *describing* a Resource (as we saw in Section 3.2.4.1), a Description is also a subclass of the Resource class. In addition, each resource is assumed to *have* a description ⁵. The following section discusses the relationships among elements of general description and the subsequent sections focus on service description. Other descriptions, such as those of participants, are important to SOA but are not individually elaborated in this document.

soa-ra-v1.0-csprd03 Standards Track Work Product

⁵ The description itself can have further descriptive data such as its version or last revision. The model emphasizes this point but should not be interpreted too rigorously as allowing endless recursion.

4.1.1.1 Elements Common to General Description

The general Description class is composed of a number of elements that are expected to be common among all descriptions supporting a service oriented architecture. A registry/repository often contains a subset of the description instance, where the chosen subset is identified as that which facilitates discovery. Additional information contained in a more complete description may be needed to initiate and continue interaction.

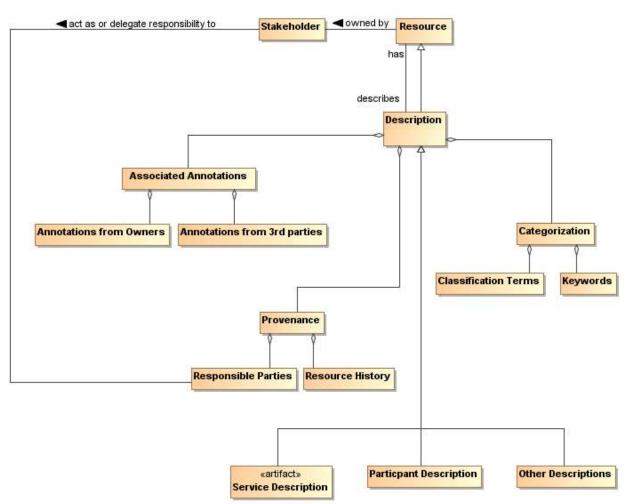


Figure 14 - General Description

4.1.1.1.1 Provenance

 While the resource Identifier provides the means to know which subject and subject description are being considered, Provenance as related to the Description class provides information that reflects on the quality or usability of the subject. Provenance specifically identifies the stakeholder (human, defined role, organization, etc.) who assumes responsibility for the resource being described and tracks historic information that establishes a context for understanding what the resource provides and how it has changed over time. Responsibilities may be directly assumed by the stakeholder who owns a resource (see Section 3.2.4.2) or the Owner may designate Responsible Parties for the various aspects of maintaining the resource and provisioning it for use by others. There may be more than one stakeholder identified under Responsible Parties; for example, one stakeholder may be responsible for code maintenance while another is responsible for provisioning of the executable code.

4.1.1.1.2 Keywords and Classification Terms

A traditional element of description has been to associate the resource being described with predefined keywords or classification taxonomies that derive from referenceable formal definitions and vocabularies. This Reference Architecture Foundation does not prescribe which vocabularies or taxonomies may be referenced, nor does it limit the number of keywords or classifications that may be associated with the resource. It does, however, state that a normative definition of any terms or keywords SHOULD be referenced, whether that be a representation in a formal ontology language, a pointer to an online dictionary, or any other accessible source. See Section 4.1.1.2 for further discussion on associating semantics with assigned values.

4.1.1.1.3 Associated Annotations

The general description instance may also reference associated documentation that is in addition to that considered necessary in this model. For example, the owner of a service may have documentation on best practices for using the service. Alternately, a third party may certify a service based on their own criteria and certification process; this may be vital information to other prospective consumers if they were willing to accept the certification in lieu of having to perform another certification themselves. Note, while the examples of Associated Documentation presented here are related to services, the concept applies equally to description of other entities.

4.1.1.2 Assigning Values to Description Instances

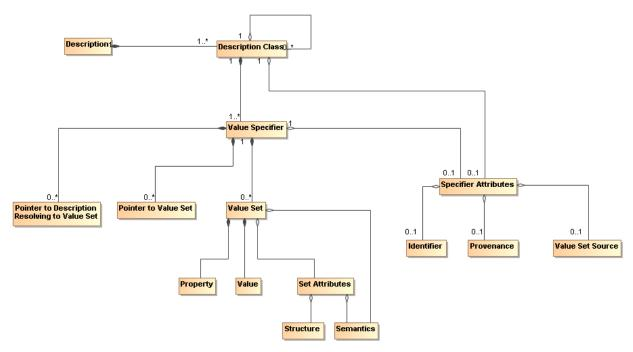


Figure 15 - Representation of a Description

Figure 14 shows the template for a general description, but individual description instances depend on the ability to associate meaningful values with the identified elements. Figure 15 shows a model for a collection of information that provides for value assignment and traceability for both the meaning and the source of a value. The model is not meant to replace existing or future schema or other structures that have or will be defined for specific implementations, but it is meant as guidance for the information such structures need to capture to generate sufficient description. It is expected that tools will be developed to assist the user in populating description and auto-filling many of these fields, and in that context, this model provides guidance to the tool developers.

In *Figure 15*, each class has an associated value specifier or is made up of components that eventually resolve to a value specifier. For example, Description has several components, one of which is Categorization, which would have an associated value specifier.

1377 A value specifier consists of

1378 • a collection pointers to

1380

1381 1382

1383

1384 1385

1386 1387

1388 1389

1390

1391

1392 1393

1394

1395

1396

1397 1398

1399 1400

1401

1402

1403

1404 1405

1406 1407

1408

1409

1410

1411

- a collection of value sets with associated property-value pairs, pointers to such value sets, or
 pointers to descriptions that eventually resolve to value sets that describe the component; and
- attributes that qualify the value specifier and the value sets it contains.

The qualifying attributes for the value specifier include

- an optional identifier that would allow the value set to be defined, accessed, and reused elsewhere:
- provenance information that identifies the person (individual or organization) who has responsibility for assigning the value sets to any description component;
- an optional source of the value set, if appropriate and meaningful, e.g. if a particular data source is mandated.

If the value specifier is contained within a higher-level component (such as Service Description containing Service Functionality), the component may assume values from the attributes of its container.

Note, provenance as a qualifying attribute of a value specifier is different from provenance as part of an instance of Description. Provenance for a service identifies those who own and are responsible for the service, as described in Section 3.2.4. Provenance for a value specifier identifies who is responsible for choosing and assigning values to the value sets that comprise the value specifier. It is assumed that granularity at the value specifier level is sufficient and provenance is not required for each value set.

The value set also has attributes that define its structure and semantics.

- The semantics of the value set property should be associated with a semantic context conveying the meaning of the property within the execution context, where the semantic context could vary from a free text definition to a formal ontology.
- For numeric values, the structure would provide the numeric format of the value and the 'semantics' would be conveyed by a dimensional unit with an identifier to an authoritative source defining the dimensional unit and preferred mechanisms for its conversion to other dimensional units of like type.
- For nonnumeric values, the structure would provide the data structure for the value representation and the semantics would be an associated semantic model.
- For pointers, architectural guidelines would define the preferred addressing scheme.

The value specifier may indicate a default semantic model for its component value sets and the individual value sets may provide an override.

The property-value pair construct is introduced for the value set to emphasize the need to identify unambiguously both what is being specified and what is a consistent associated value. The further qualifying of Structure and Semantics in the Set Attributes allows for flexibility in defining the form of the associated values.

4.1.1.3 Model Elements Specific to Service Description

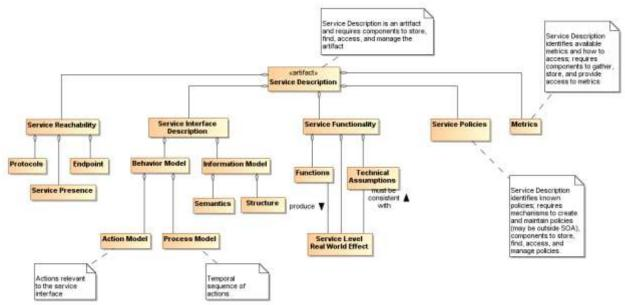


Figure 16 - Service Description

The major elements for the Service Description subclass follow directly from the areas discussed in the Reference Model. Here, we discuss the detail shown in *Figure 16* and the purpose served by each element of service description. For example, Service Policies as included in *Figure 16* indicate those policies that affect conditions of use of the service; however, while the description may link to detailed policy documents, it is not the purpose of description to justify or elaborate on the rationale for the policies. Similarly, Service Interface Description as included in *Figure 16* captures information about what interactions are supported by the service via its Behavior Model and the information exchange needed to carry out those interactions in accordance with the service's Information Model; it is not the coded interface.

Note, the intent in the subsections that follow is to describe how a particular element, such as the service interface description, is reflected in the service description, not to elaborate on the details of that element.

4.1.1.3.1 Service Interface Description

As noted in the Reference Model, the service interface is the means for interacting with a service. For the SOA-RAF and as shown in Section 4.3 the service interface supports an exchange of messages, where

- the message conforms to a referenceable message exchange pattern (MEP, covered below in Section 4.3.3.1),
- the message payload conforms to the structure and semantics of the indicated information model,
- the messages are used to denote events related to or actions against the service, where the actions are specified in the action model and any required sequencing of actions is specified in the process model.

The Service Interface Description element as shown in *Figure 17* includes the information needed to carry out this message exchange in order to realize the service behavior described. In addition to the Information Model that conveys the Semantics and Structure of the message, the Service Interface Description indicates what behavior can be expected through interactions conveyed in the Action and Process Models.

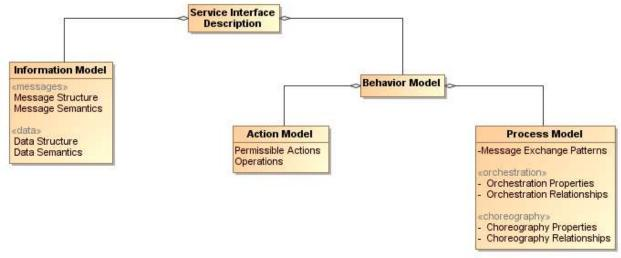


Figure 17 - Service Interface Description

Note we distinguish the structure and semantics of the message from that of the underlying **protocol** that conveys the message. The message structure may include nested structures that are independently defined, such as an enclosing envelope structure and an enclosed data structure.

These aspects of messages are discussed in more detail in Section 4.3.2.

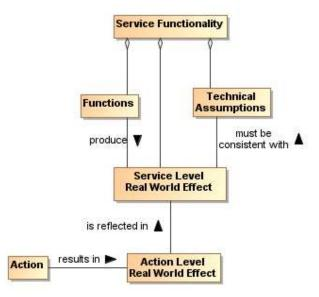
4.1.1.3.2 Service Reachability

Service reachability, as modeled in Section 4.2.2.3 enables service participants to locate and interact with one another. To support service reachability, the service description should indicate the **endpoints** (also modeled and defined in that section) to which a service consumer can direct messages to invoke actions and the protocol to be used for message exchange using that endpoint.

As generally applied to an action, the endpoint is the conceptual location where one applies an action; with respect to service description, it is the actual address where a message is sent.

4.1.1.3.3 Service Functionality

While the service interface and service reachability are concerned with the mechanics of using a service, service functionality and performance metrics (discussed in Section 4.1.1.3.4) describe what can be expected as a result of interacting with a service. Service Functionality, shown in *Figure 16* as part of the overall Service Description model and extended in Figure 18, is a clear expression of service function(s) and the real world effects of invoking the function. The Functions represent business activities in some domain that produce the desired real world effects.



1461 1462

1467

1468 1469

1470

1471

1472

1473 1474

1475 1476 1477

1478 1479 1480

1481 1482

1483

1484

1486 1487

1485

1488

1489 1490

1491

1493 soa-ra-v1.0-csprd03 Standards Track Work Product Figure 18 - Service Functionality

The Service Functionality may also be limited by technical assumptions/constraints that underlie the effects that can result. Technical constraints are defined as domain specific restrictions and may express underlying physical limitations, such as flow speeds must be below sonic velocity or disk access that cannot be faster than the maximum for its host drive. Technical constraints are related to the underlying capability accessed by the service. In any case, the real world effects must be consistent with the technical assumptions/constraints.

In Figure 16 and Figure 18, we specifically refer to the descriptions of Service Level and Action Level Real World Effects.

Service Level Real World Effect

A specific change in the **state** or the information returned as a result of interacting with a service.

Action Level Real World Effect

A specific change in the **state** or the information returned as a result of interacting through a specific action.

Service description describes the service as a whole while the component aspects should contribute to that whole. Thus, while individual Actions may contribute to the real world effects to be realized from interaction with the service, there would be a serious disconnect for Actions to contribute real world effects that could not consistently be reflected in the Service Level Real World Effects and thus the Service Functionality. The relationship to Action Level Real World Effects and the implications on defining the scope of a service are discussed in Section 4.1.2.1.

Elements of Service Functionality may be expressed as natural language text, reference an existing taxonomy of functions or other formal model.

4.1.1.3.4 Service Policies, Metrics, and Compliance Records

Policies prescribe the conditions and constraints for interacting with a service and impact the willingness to continue visibility with the other participants. Whereas technical constraints are statements of 'physical' fact, policies are subjective assertions made by the service provider (sometimes as passed on from higher authorities).

The service description provides a central location for identifying what policies have been asserted by the service provider. The specific representation of the policy, e.g. in some formal policy language, is outside of the service description. The service description would reference the normative definition of the policy.

- Policies may also be asserted by other participants, as illustrated by the model shown in Figure 19.
- 1492 Policies that are generally applicable to any interaction with the service are asserted by the service provider and included in the Service Policies section of the service description.

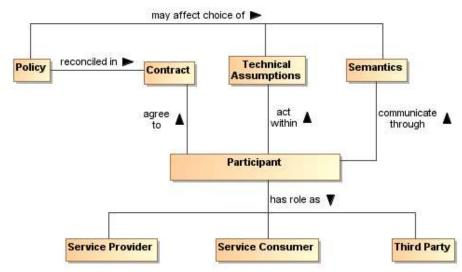


Figure 19 - Model for Policies and Contracts as related to Service Participants

In Figure 19, we specifically refer to policies at the service level. In a similar manner to that discussed for Service Level vs. Action Level Real World Effects in Section 4.1.1.3.3, individual Actions may have associated policies stating conditions for performing the action, but these must be reflected in and be consistent with the policies made visible at the service level and thus the description of the service as a whole. The relationship to Action Level Policies and the implications on defining the scope of a service are discussed in Section 4.1.2.1.

As noted in *Figure 19*, the policies asserted may be reflected as Technical Assumptions/Constraints that available services or their underlying capabilities must be capable of meeting; it may similarly affect the semantics that can be used. For example of the former, there may be a policy that specifies the surge capacity to be accommodated by a server, but a service that is not designed to make use of the larger server capacity would not satisfy the intent of the policy and would not be appropriate to use. For the latter, a policy may require that only services that support interaction via a community-sponsored vocabulary can be used.

Contracts are agreements among the participants. The contract may reconcile inconsistent policies asserted by the participants or may specify details of the interaction. Service level agreements (SLAs) are one of the commonly used categories of contracts.

The definition and later enforcement of policies and contracts are predicated on the potential for measurement; the relationships among the relevant concepts are shown in the model in *Figure 20*. Performance Metrics identify quantities that characterize the speed and quality of realizing the real world effects produced using the SOA service; in addition, policies and contracts may depend on nonperformance metrics, such as whether a license is in place to use the service. Some of these metrics may reflect the underlying capability, some metrics may reflect processing of the SOA service, and some metrics may include expected network overhead. The metrics should be carefully defined to avoid confusion in exactly what is being reported, for example, a case where the service processing time is reported as if it were the total time including the capability and network processing but is only measuring the service processing.

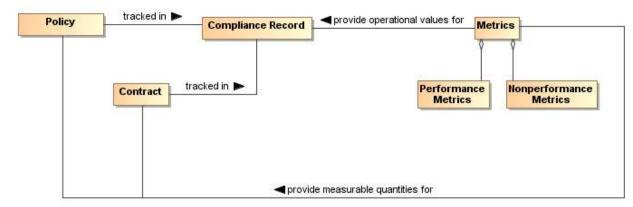


Figure 20 - Policies and Contracts, Metrics, and Compliance Records

As with many quantities, the metrics associated with a service are not themselves defined by this Service Description Model because it is not known *a priori* which metrics are being collected or otherwise checked by the services, the SOA infrastructure, or other resources that participate in the SOA interactions. However, the service description SHOULD provide a placeholder (possibly through a link to an externally compiled list) for identifying which metrics are available and how these can be accessed.

The use of metrics to evaluate compliance and the results of compliance evaluation SHOULD be maintained in compliance records and the means to access the compliance records MAY be included in the Service Policies portion of the service description. For example, the description may be in the form of static information (e.g. over the first year of operation, this service had a 91% availability), a link to a dynamically generated metric (e.g. over the past 30 days, the service has had a 93.3% availability), or access to a dynamic means to check the service for current availability (e.g., a ping). The relationship between service **presence** and the presence of the individual actions that can be invoked is discussed under Reachability in Section 4.2.2.3.

Note, even when policies relate to the perspective of a single participant, policy compliance can be measured and policies may be enforceable without contractual agreement with other participants. While certain elements of contracts and contract compliance are likely private, public aspects of compliance should be reflected in the compliance record information referenced in the service description. This provides input to evidence that supports determining willingness as described in Section 3.2.5.1.

4.1.2 Use of Service Description

4.1.2.1 Service Description in support of Service Interaction

If we assume we have awareness, the service participants must still establish willingness and presence to ensure full visibility (See Section 4.2) and to interact with the service. Service description provides necessary information for many aspects of preparing for and carrying through with interaction. Recall the fundamental definition of a SOA service as a mechanism to access an underlying capability; the service description describes this mechanism and its use. It lays the groundwork for what can occur, whereas service interaction comprises the specifics through which real-world effects are realized.

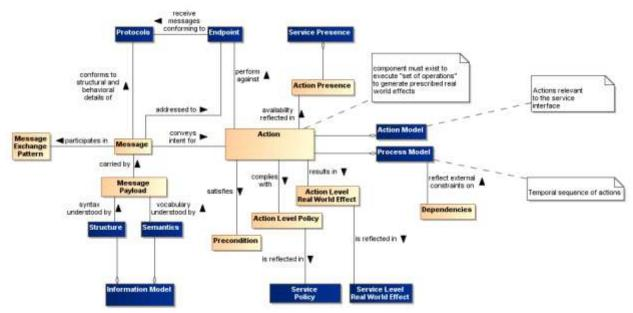


Figure 21 - Relationship between Action and Components of Service Description Model

Figure 21 combines the models in the subsections of Section 4.1.1 to concisely relate action and the relevant components of the Service Description model. The purpose of Figure 21 is to demonstrate that the components of service description go beyond arbitrary documentation and form the critical set of information needed to define the what and how of action. In Figure 21, the leaf nodes from Figure 16 are shown in blue.

Action is typically invoked via a Message where the structure and processing details of the message conform to an identified Protocol and is directed to the address of the identified endpoint, and the message payload conforms to the service Information Model.

The availability of an action is reflected in the Action Presence and each Action Presence contributes to the overall Service Presence; this is discussed further in Section 4.2.2.3. Each action has its own endpoint and protocols are associated with the endpoint⁶. The endpoint and service presence are also part of the service description.

An action may have preconditions where a Precondition is something that must be in place before an action can occur, e.g. confirmation of a precursor action. Whether preconditions are satisfied is evaluated when an actor tries to perform the action and not before. Presence for an action means an actor can initiate it and is independent of whether the preconditions are satisfied. However, the successful completion of the action may depend on whether its preconditions were satisfied. The service as a whole may provide fallback if a precondition is not met, and the service description may indicate functionality without explicitly containing details of how preconditions are satisfied or otherwise mitigated.

Analogous to the relationship between actions and preconditions, the Process Model may imply Dependencies for succeeding steps in a process, e.g. that a previous step has successfully completed, or may be isolated to a given step. An example of the latter would be a dependency that the host server has

_

⁶ This is analogous to a WSDL 2.0 interface operation (WSDL 1.1 portType) having one or more defined bindings and the service identifies the endpoints (WSDL 1.1 ports) corresponding to the bindings.

- 1575 scheduled maintenance and access attempts at these times would fail. Dependencies related to the
- process model do not affect the presence of a service although these may affect whether the business
- 1577 function successfully completes. The service as a whole may provide fallback if a dependency is not met,
- and the service description may indicate functionality without explicitly containing details of how
- dependencies are satisfied or otherwise mitigated.
- 1580 The conditions under which an action can be invoked may depend on policies associated with the action.
- 1581 The Action Level Policies must be reflected in (or subsumed by) the Service Policies because such
- 1582 policies may be critical to determining whether the conditions for use of the service are consistent with the
- 1583 policies asserted by the service consumer. For example, if an action requires interaction with another
- 1584 service and that other service has licensing requirements, then the service with such an action also has
- 1585 the same requirement. The Service Policies are included in the service description.
- 1586 Similarly, the result of invoking an action is one or more real world effects, and any Action Level Real
- 1587 World Effects must be reflected in the Service Level Real World Effect included in the service description.
- 1588 The unambiguous expression of action level policies and real world effects as service counterparts is
- 1589 necessary to adequately describe what constitutes the service interaction. For example, if an action
- allows for the tracking of user preferences, then the service with such an action results in the same real
- 1591 world effect.
- 1592 An adequate service description must provide a consumer with information needed to determine if the
- 1593 service policies, the (business) functions, and service-level real world effects are of interest, and there is
- nothing in the technical constraints that preclude use of the service.
- Note at the service level, the business functions are not concerned with the action or process models.
- 1596 These models are detailed separately.
- 1597 The service description is not intended to be isolated documentation but rather an integral part of service
- 1598 use. Changes in service description should immediately be made known to consumers and potential
- 1599 consumers.

4.1.2.2 Description and Invoking Actions Against a Service

- At this point, let us assume the descriptions were sufficient to establish willingness; see Section 4.2.2.2.
- 1602 Figure 21 indicates the service endpoint establishes where to actually carry out the interaction. This is
- where we start considering the action and process models.
- 1604 The action model identifies the multiple actions a user can perform against a service and the user would
- perform these in the context of the process model as specified or referenced under the Service Interface
- 1606 Description portion of Service Description. For a given business function, there is a corresponding
- 1607 process model, where any process model may involve multiple actions. From the above discussion of
- model elements of description we may conclude (1) actions have reachability information, including
- endpoint and presence, (2) presence of service is some aggregation of presence of its actions, (3) action
- 1610 preconditions and service dependencies do not affect presence although these may affect successful
- 1611 completion.
- Having established visibility, the interaction can proceed. Given a business function, the consumer knows
- 1613 what will be accomplished (the service functionality), the conditions under which interaction will proceed
- 1614 (service policies), and the process that must be followed (the process model). The remaining question is
- how the description information for structure and semantics enable interaction.
- 1616 We have established the importance of the process model in identifying relevant actions and their
- 1617 sequence. Interaction proceeds through messages and thus it is the syntax and semantics of the
- 1618 messages with which we are here concerned. A common approach is to define the structure and
- 1619 semantics that can appear as part of a message; then assemble the pieces into messages; and,
- 1620 associate messages with actions. Actions make use of structure and semantics as defined in the
- information model to describe its legal messages.
- 1622 The process model identifies actions to be performed against a service and the sequence for performing
- the actions. For a given action, the Reachability portion of description indicates the protocol bindings that
- are available, the endpoint corresponding to a binding, and whether there is presence at that endpoint. An
- interaction is through the exchange of messages that conform to the structure and semantics defined in
- the information model and the message sequence conforming to the action's identified MEP. The result is

1627 some portion of the real world effect that must be assessed and/or processed (e.g. if an error exists, that 1628 part that covers the error processing would be invoked).

4.1.2.3 The Question of Multiple Business Functions

1629

1637

1638

1639

1640 1641

1642

1643

1644

1645

1646

1647

1648

1649

1650

1651 1652

1653

1654 1655 1656

1657

1658 1659

1660

1630 Action level effects and policies must be reflected at the service level for service description to support 1631 visibility.

1632 It is assumed that a SOA service represents an identifiable business function to which policies can be 1633 applied and from which desired business effects can be obtained. While contemporary discussions of SOA services and supporting standards do not constrain what actions or combinations of actions can or 1634 1635 should be defined for a service, the SOA-RAF considers the implications of service description in defining 1636 the range of actions appropriate for an individual SOA service.

Consider the situation if a given SOA service is the mechanism for access to multiple independent (but loosely related) business functions. These are not multiple effects from a single function but multiple functions with potentially different sets of effects for each function. A service can have multiple actions a user may perform against it, and this does not change with multiple business functions. As an individual business function corresponds to a process model, so multiple business functions imply multiple process models. The same action may be used in multiple process models but the aggregated service presence would be specific to each business function because the components being aggregated may be different between process models. In summary, for a service with multiple business functions, each function has (1) its own process model and dependencies, (2) its own aggregated presence, and (3) possibly its own list of policies and real world effects.

A common variation on this theme is for a single service to have multiple endpoints for different levels of quality of service (QoS), e.g. Gold, Silver, and Bronze. Different QoS imply separate statements of policy, separate endpoints, possibly separate dependencies, and so on. One could say the QoS variation does not require this because there can be a single QoS policy that encompasses the variations, and all other aspects of the service would be the same except for the endpoint used for each QoS. However, the different aspects of policy at the service level would need to be mapped to endpoints, and this introduces an undesirable level of coupling across the elements of description. In addition, it is obvious that description at the service level can become very complicated if the number of combinations is allowed to

One could imagine a service description that is basically a container for action descriptions, where each action description is self-contained; however, this would lead to duplication of description components across actions. If common description components are factored, this either is limited to components common across all actions or requires complicated tagging to capture the components that often but do not universally apply.

1661 If a provider cannot describe a service as a whole but must describe every action, this leads to the 1662 situation where it may be extremely difficult to construct a clear and concise service description that can 1663 effectively support discovery and use without tedious logic to process the description and assemble the 1664 available permutations. In effect, if adequate description of an action begins to look like description of a 1665 service, it may be best to have it as a separate service.

1666 Recall, more than one service can access the same underlying capability, and this is appropriate if a 1667 different real world effect is to be exposed. Along these lines, one can argue that different QoS are 1668 different services because getting a response in one minute rather than one hour is more than a QoS 1669 difference; it is a fundamental difference in the business function being provided.

1670 As a best practice, the criterion for whether a service is appropriately scoped may be the ease or difficulty in creating an unambiguous service description. A consequence of having tightly-scoped services is there 1671 1672 will likely be a greater reliance on combining services, i.e. more fundamental business functions, to create 1673 more advanced business functions. This is consistent with the principles of service oriented architecture

1674 and is the basic position of this Reference Architecture Foundation, although not an absolute

1675 requirement. Combining services increases the reliance on understanding and implementing the concepts of orchestration, choreography, and other approaches yet to be developed; these are discussed in more 1676 1677 detail in section 4.4 Interacting with Services.

4.1.2.4 Service Description, Execution Context, and Service Interaction

 The service description must provide sufficient information to support service visibility, including the willingness of service participants to interact. However, the corresponding descriptions for providers and consumers may both contain policies, technical assumptions, constraints on semantics, and other technical and procedural conditions that must be aligned to define the terms of willingness. The agreements that encapsulate the necessary alignment form the basis upon which interactions may proceed – in the Reference Model, this collection of agreements and the necessary environmental support establish the execution context.

To illustrate execution context of a service interaction, consider a Web-based system for timecard entry. For an employee onsite at an employer facility, the execution context requires a computer connected to the local network and the employee must enter their network ID and password. Relevant policies include that the employee must maintain the most recent anti-virus software and virus definitions for any computer connected to the network.

For the same employee connecting from offsite, the execution context specifies the need for a computer with installed VPN software and a security token to negotiate the VPN connection. The execution context also includes proxy settings as needed to connect to the offsite network. The employee must still comply with the requirements for onsite computers and access, but the offsite execution context includes additional items before the employee can access the same underlying capability and realize the same real world effects, i.e. the timecard entries.

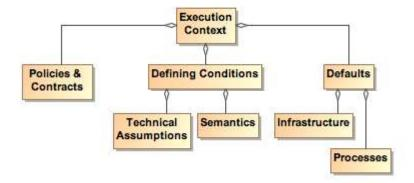


Figure 22 - Execution Context

Figure 22 shows a few broad categories found in execution context. These are not meant to be comprehensive. Other items may need to be included to provide a sufficient description of the interaction conditions. Any other items not explicitly noted in the model but needed to set the environment SHOULD be included in the execution context.

While the execution context captures the conditions under which interaction can occur, it does not capture the specific service invocations that do occur in a specific interaction. A service interaction as modeled in *Figure 23* introduces the concept of an Interaction Description that is composed of both the Execution Context and an Interaction Log. The execution context specifies the set of conditions under which the interaction occurs and the interaction log captures the sequence of service interactions that occur within the execution context. This sequence should follow the Process Model but can include details beyond those specified there. For example, the Process Model may specify an action that results in identifying a data source, and the identified source is used in a subsequent action. The Interaction Log would record the specific data source used.

The execution context can be thought of as a container in which the interaction occurs and the interaction log captures what happens inside the container. This combination is needed to support auditability and repeatability of the interactions.

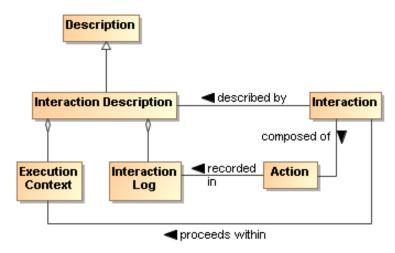


Figure 23 - Interaction Description

SOA allows flexibility to accomplish both repeatability and reusability. In facilitating reusability, a service can be updated without disrupting the user experience of the service. So, Google can improve their ranking algorithm without notifying the user about the details of the update.

However, it may also be vital for the consumer to be able to recreate past results or to generate consistent results in the future, and information such as what conditions, which services, and which versions of those services were used is indispensible in retracing one's path. The interaction log is a critical part of the resulting real world effects because it defines how the effects were generated and possibly the meaning of observed effects. This increases in importance as dynamic composability becomes more feasible. In essence, a result has limited value if one does not know how it was generated.

The interaction log SHOULD be a detailed trace for a specific interaction, and its reuse is limited to duplicating that interaction. An execution context can act as a template for identical or similar interactions. Any given execution context MAY define the conditions of future interactions.

Such uses of execution context imply (1) a standardized format for capturing execution context and (2) a subclass of general description could be defined to support visibility of saved execution contexts. The specifics of the relevant formats and descriptions are beyond the scope of this document.

A service description is unlikely to track interaction descriptions or the constituent execution contexts or interaction logs that include mention of the service. However, as appropriate, linking to specific instances of either of these could be done through associated annotations.

4.1.3 Relationship to Other Description Models

While the representation shown in *Figure 15* is derived from considerations related to service description, it is acknowledged that other metadata standards are relevant and should, as possible, be incorporated into this work. Two standards of particular relevance are the Dublin Core Metadata Initiative (DCMI) **[DCMI]** and ISO 11179 **[ISO 11179]**, especially Part 5.

When the service description (or even the general description class) is considered as the DCMI 'resource', *Figure 15* aligns nicely with the DCMI resource model. While some differences exist, these are mostly in areas where DCMI goes into detail that is considered beyond the scope of the current Reference Architecture Foundation. For example, DCMI defines classes of 'shared semantics' whereas this Reference Architecture Foundation considers that an identification of relevant semantic models is sufficient. Likewise, the DCMI Description Model goes into the details of possible syntax encodings whereas for the Reference Architecture Framework it is sufficient to identify the relevant formats.

With respect to ISO 11179 Part 5, the metadata fields defined in that reference may be used without prejudice as the properties in *Figure 15*. Additionally, other defined metadata sets may be used by the service provider if the other sets are considered more appropriate, i.e. it is fundamental to this reference architecture to identify the need and the means to make vocabulary declarations explicit but it is beyond the scope to specify which vocabularies are to be used. In addition, the identification of domain of the

- 1752 properties and range of the values has not been included in the current Reference Architecture
- discussion, but the text of ISO 11179 Part 5 can be used consistently with the model prescribed in this document.
- 1755 Description as defined here considers a wide range of applicability and support of the principles of service
- 1756 oriented architecture. Other metadata models can be used in concert with the model presented here
- because most of these focus on a finer level of detail that is outside the present scope, and so provide a
- level of implementation guidance that can be applied as appropriate.

4.1.4 Architectural Implications

17591760

1761

1762

1763 1764

1765 1766

1767

1768 1769

1770

1771

1772

1773 1774

1775

1776

1777 1778

1779

1780

1781

1782

1783 1784

1785

1786

1787

1788 1789

1790

1791 1792

1793

1794

1795

1796

1797 1798

1799

1800

1801

1802 1803 The definition of service description has numerous architectural implications for the SOA ecosystem:

- The real world effects that the service description definition support must be consistent with the technical assumptions/constraints. In particular, any Action Level Real World Effect MUST be reflected in the Service Level Real World Effect included in the sedcription.
- The service description definition changes over time and its contents will reflect changing requirements and context. The service description definition MUST therefore have:
 - mechanisms to support the storage, referencing, and access to normative definitions of one or more versioning schemes that may be applied to identify different aggregations of descriptive information, where the different schemes may be versions of a versioning scheme itself:
 - configuration management mechanisms to capture the contents of each aggregation and apply a unique identifier in a manner consistent with an identified versioning scheme;
 - one or more mechanisms to support the storage, referencing, and access to conversion relationships between versioning schemes, and the mechanisms to carry out such conversions.
- Description makes use of defined semantics, where the semantics MAY be used for categorization or providing other property and value information for description classes. In such cases, the service description MUST have:
 - semantic models that provide normative descriptions of the utilized terms, where the models may range from a simple dictionary of terms to an ontology showing complex relationships and capable of supporting enhanced reasoning;
 - o mechanisms to support the storage, referencing, and access to these semantic models;
 - configuration management mechanisms to capture the normative description of each semantic model and to apply a unique identifier in a manner consistent with an identified versioning scheme;
 - one or more mechanisms to support the storage, referencing, and access to conversion relationships between semantic models, and the mechanisms to carry out such conversions.
- Once awareness exists, the service participants **MUST** still establish willingness and presence to ensure full visibility (See Section 4.2).
- The Service Description MUST provide a consumer with information needed to: determine the service functionality; the conditions under which interaction can proceed (service policies and process model); the intended Service Level Real World Effects; any technical constraints that might preclude use of the service.
- Changes in Service Description SHOULD be made available immediately to actual and potential consumers.
- Actions MAY have associated policies stating conditions for performing the action, but these
 MUST be reflected in and be consistent with the policies made visible at the service level and
 thus the description of the service as a whole.
- Policies asserted MAY be reflected as Technical Assumptions/Constraints that available services
 or their underlying capabilities MUST be capable of meeting.
- Descriptions include reference to policies defining conditions of use. In this sense, policies are
 also resources that need to be visible, discoverable, and accessible. The service description (as
 also enumerated under governance) MUST have:

1815

1816

1821

1822

1827

1837

1842

1850 1851 1852

1853 1854

1855 1856

1857

- description of policies, including a unique identifier for the policy and a sufficient,
 preferably machine processable, representation of the meaning of terms used to describe the policy, its functions, and its effects:
- a method to enable searching for policies that best meet the search criteria specified by the service participant; where the discovery mechanism has access to the individual policy descriptions, possibly through some repository mechanism;
- accessible storage of policies and policy descriptions, so service participants can access, examine, and use the policies as defined.
- Descriptions include references to metrics that describe the operational characteristics of the subjects being described. The service description definition (as also partially enumerated under governance) MUST have:
 - infrastructure monitoring and reporting information on SOA resources;
 - possible interface requirements to make accessible metrics information generated;
 - mechanisms to catalog and enable discovery of which metrics are available for a described resources and information on how these metrics can be accessed;
 - mechanisms to catalog and enable discovery of compliance records associated with policies and contracts that are based on these metrics.
- Descriptions of the interactions are important for enabling auditability and repeatability, thereby establishing a context for results and support for understanding observed change in performance or results. Thus, the service description definition MUST have:
 - one or more mechanisms to capture, describe, store, discover, and retrieve interaction logs, execution contexts, and the combined interaction descriptions;
 - o one or more mechanisms for attaching to any results the means to identify and retrieve the interaction description under which the results were generated.
- Descriptions may capture very focused information subsets or can be an aggregate of numerous component descriptions. Service description is an example of an aggregate for which manual maintenance of the whole would not be feasible. Thus, the service description definition MUST have:
 - tools to facilitate identifying description elements that are to be aggregated to assemble the composite description;
 - tools to facilitate identifying the sources of information to associate with the description elements;
 - tools to collect the identified description elements and their associated sources into a standard, referenceable format that can support general access and understanding;
 - tools to automatically update the composite description as the component sources change, and to consistently apply versioning schemes to identify the new description contents and the type and significance of change that occurred.
- The description is the source of vital information in establishing willingness to interact with a resource, reachability to make interaction possible, and compliance with relevant conditions of use. Thus, the service description definition **MUST** have:
 - one or more discovery mechanisms that enable searching for described resources that best meet the criteria specified by a service participant;
 - tools to appropriately track users of the descriptions and notify them when a new version of the description is available.
- The service description MUST provide sufficient information to support service visibility, including
 the willingness of service participants to interact. However, the corresponding descriptions for
 providers and consumers may both contain policies, technical assumptions, constraints on
 semantics, and other technical and procedural conditions that must be aligned to define the terms
 of willingness

4.2 Service Visibility Model

One of the key requirements for participants interacting with each other in the context of a SOA ecosystem is achieving visibility: before services can interoperate, the participants have to be visible to each other using whatever means are appropriate. The Reference Model analyzes visibility in terms of awareness, willingness, and reachability. In this section, we explore how visibility may be achieved.

4.2.1 Visibility to Business

The relationship of visibility to the SOA ecosystem encompasses both human social structures and automated IT mechanisms. *Figure 24* depicts a business setting that is a basis for visibility as related to the Social Structure Model (*Figure 3*) in the Participation in a SOA Ecosystem view (see Section 3.1). The participants acting in the various roles of service consumers, mediators, and service providers may have direct awareness or mediated awareness where mediated awareness is achieved through some third party. A consumer's willingness to use a service is reflected by the consumer's presumption of satisfying goals and needs as these compare with information provided in the service description. Service providers offer capabilities that have real world effects that result in a change in state. Reachability of the service by the consumer may lead to interactions that change the state of the SOA ecosystem. The consumer can measure the change of state to determine if the claims made by description and the real world effects of consuming the service meet the consumer's needs.

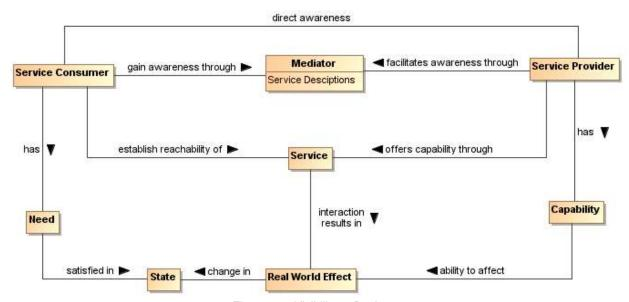


Figure 24 - Visibility to Business

Visibility and interoperability in a SOA ecosystem requires more than location and interface information. A meta-model for this broader view of visibility is depicted in Section 4.1. In addition to providing improved awareness of service capabilities through description of information such as reachability, behavior models, information models, functionality, and metrics, the service description may identify policies valuable for determination of willingness to interact.

 A mediator using service descriptions may provide event notifications to both consumers and providers about information relating to the descriptions. One example of this is a publish/subscribe model where the mediator allows consumers to subscribe to service description version changes made by the provider. Likewise, the mediator may provide notifications to the provider of consumers that have subscribed to service description updates.

Another important characteristic of a SOA ecosystem is the ability to narrow visibility to trusted members within a social structure. Mediators for awareness may provide policy based access to service descriptions allowing for the dynamic formation of awareness between trusted members.

4.2.2 Visibility

 Attaining visibility is described in terms of steps that lead to visibility. Different participant communities can bring different contexts for visibility within a single social structure, and the same general steps can be applied to each of the contexts to accomplish visibility.

Attaining SOA visibility requires

- service description creation and maintenance,
- processes and mechanisms for achieving awareness of and accessing descriptions,
 - processes and mechanisms for establishing willingness of participants,
 - processes and mechanisms to determine reachability.

Visibility may occur in stages, i.e. a participant can become aware enough to look or ask for further description, and with this description, the participant can decide on willingness, possibly requiring additional description. For example, if a potential consumer has a need for a tree cutting (business) service, the consumer can use a web search engine to find web sites of providers. The web search engine (a mediator) gives the consumer links to relevant web pages and the consumer can access those descriptions. For those prospective providers that satisfy the consumer's criteria, the consumer's willingness to interact increases. The consumer may contact several tree services to get detailed cost information (or arrange for an estimate) and may ask for references (further description). The consumer is likely to establish full visibility and proceed with interaction with the tree service that mutually establishes visibility.

4.2.2.1 Awareness

1894

1895

1896 1897

1898

1899

1900

1901

1902

1903 1904

1905

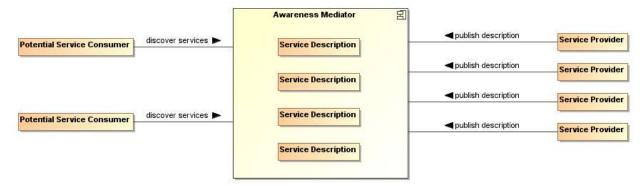
1906

- An important means for one participant to be aware of another is to have access to a description of that participant and for the description to be sufficiently complete to support the other requirements of visibility.
- 1909 Awareness can be established without any action on the part of the target participant other than the target
- 1910 providing appropriate descriptions. Awareness is often discussed in terms of consumer awareness of
- 1911 providers but the concepts are equally valid for provider awareness of consumers.
- 1912 Awareness can be decomposed into: creating the descriptions, making them available, and discovering
- the descriptions. Discovery can be initiated or it can be by notification.
- 1914 Achieving awareness in a SOA ecosystem can range from word of mouth to formal service descriptions in
- 1915 a standards-based registry/repository. Some other examples of achieving awareness in a SOA
- 1916 ecosystem are the use of a web page containing description information, email notifications of
- 1917 descriptions, and document based descriptions.
- 1918 A mediator for awareness is a third party participant whose use provides awareness to one or more
- 1919 consumers of one or more services. Direct awareness is awareness between a consumer and provider
- 1920 without the use of a third party. The use of a registry/repository can provide awareness as can a Web
- 1921 page displaying similar information.
- 1922 Direct awareness may be the result of having previously established an execution context, or direct
- 1923 awareness may include determining the presence of services and then guerying the service directly for
- 1924 description. As an example, a priori visibility of some sensor device may provide the means for interaction
- or a query for standardized sensor device metadata may be broadcast to multiple locations. If
- acknowledged, the service interface for the device may directly provide description to a consumer so the
- 1927 consumer can determine willingness to interact.
- 1928 The same medium for awareness may be direct in one context and may be mediated in another context.
- 1929 For example, a service provider may maintain a web site with links to the provider's descriptions of
- 1930 services giving the consumers direct awareness to the provider's services. Alternatively, a community
- may maintain a web site with a search interface that makes use of an index of these (and possibly other)
- descriptions of services, and the web site could be used by any number of consumers. More than one
- 1933 approach to mediation may be involved, as different sources of description may specialize in different
- 1934 functions whose use provides mediation.
- 1935 Descriptions may be formal or informal. Section 4.1, provides a comprehensive model for service
- 1936 description that can be used to mediate visibility. Using consistent description taxonomies and standards
- based mediated awareness helps provide more effective awareness.

4.2.2.1.1 Mediated Awareness

- 1939 Mediated awareness promotes simplification of the overall services infrastructure. Rather than all
- 1940 potential service consumers being informed on a continual basis about all services, there is a known or
- 1941 agreed upon facility or location that stores and supports discovery and/or notification related to the
- 1942 service description.

1938



1943

1944 1945

1948

1949

1950

1951

1952

1953

1954

1955

1956

1957 1958

1959

1960

1961

1962

1963

1964

1965 1966

1967

1968

1969

1970

Figure 25 - Mediated Awareness

In *Figure 25*, the potential service consumers perform queries or are notified in order to locate those services that satisfy their needs. As an example, the telephone book is a mediating registry where individuals perform manual searches to locate services (i.e. the yellow pages). The telephone book is also a mediated registry for solicitors to find and notify potential customers (i.e. the white pages).

In mediated service awareness for large and dynamic numbers of service consumers and service providers, the benefits of utilizing the awareness mediator typically far outweigh the management issues associated with it. Some of the benefits of mediated service awareness are

- Potential service consumers have a known location for searching thereby eliminating needless and random searches
- Typically a consortium of interested parties (or a sufficiently large corporation) serves as the host of the mediation facility
- Standardized tools and methods can be developed and promulgated to promote interoperability and ease of use.

However, mediated awareness can have some risks associated with it:

- A single point of failure. If the awareness mediator fails then a large number of service providers and consumers are potentially adversely affected.
- A single point of control. If the awareness mediator is owned by, or controlled by, someone other than the service consumers and/or providers then the latter may be put at a competitive disadvantage based on policies of the discovery provider.

A common mechanism for mediated awareness is a registry/repository. The registry stores links or pointers to service description artifacts. The repository in this example is the storage location for the service description artifacts. Service descriptions can be pushed (publish/subscribe for example) or pulled from the registry/repository mediator.

Registries/repositories may be referred to as federated when supported functions, such as responding to discovery requests, are distributed across multiple registry/repository instances.

4.2.2.1.2 Awareness in Complex Social Structures

- Awareness applies to one or more social structures where there is at least one description provider and one description consumer. Awareness may occur within the same social structure or across social structures.
- 1974 In *Figure 26*, awareness can be between a limited set of consumers and providers within a single social structure. Within a social structure, awareness can be encouraged or restricted through policies and these policies can affect participant willingness. The information about policies should be incorporated in the relevant descriptions. Additionally, the conditions for establishing contracts are governed within a social structure.

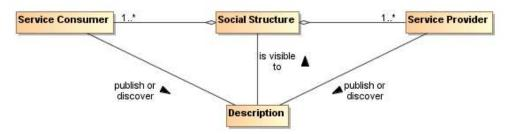


Figure 26 - Awareness in a SOA Ecosystem

IT policy/contract mechanisms can be used by visibility mechanisms to provide awareness between social structures, including trust mechanisms to enable awareness between trusted social structures. For example, government organizations may want to limit awareness of an organization's services to specific communities of interest.

Another common business model for awareness is maximizing awareness to those within the social structure, the traditional market place business model. A centralized awareness-mediator often arises as a provider for this global visibility, a gatekeeper of visibility so to speak. For example, Google is a centralized awareness-mediator for accessing information on the web. As another example, television networks have centralized entities providing a level of awareness to communities that otherwise could not be achieved without going through the television network.

However, mediators have motivations, and they may be selective in which information they choose to make available to potential consumers. For example, in a secure environment, the mediator may enforce security policies and make information selectively available depending on the security clearance of the consumers.

4.2.2.2 Willingness

Having achieved awareness, participants use descriptions to help determine their willingness to interact with another participant. Both awareness and willingness are determined prior to consumer/provider interaction.

Error! Reference source not found.By establishing a willingness to interact within a particular social structure (see Section 3.2.5.1), the social structure provides the participant access to capabilities based on conditions the social structure finds appropriate for its context. The participant can use these capabilities to satisfy goals and objectives as specified by the participant's needs.

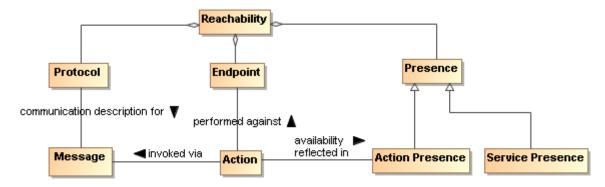
Information used to determine willingness is provided by Description (see Section 4.1.1). Information referenced by Description may come from many sources. For example, a mediator for descriptions may provide 3rd party annotations for reputation. Another source for reputation may be a participant's own history of interactions with another participant. The contribution of real world effects to providing evidence and establishing the reputation of a participant is discussed with relation to *Figure 9*.

A participant inspects functionality for potential satisfaction of needs. Identity is associated with any participant, however, identity may or may not be verified. If available, participant reputation may be a deciding factor for willingness to interact. Policies and contracts referenced by the description may be particularly important to determine the agreements and commitments required for business interactions. Provenance may be used for verification of authenticity of a resource.

Mechanisms that aid in determining willingness make use of the artifacts referenced by descriptions of services. Mechanisms for establishing willingness could be as simple as rendering service description information for human consumption to automated evaluation of functionality, policies, and contracts by a rules engine. The rules engine for determining willingness could operate as a policy decision procedure as defined in Section 4.4.

4.2.2.3 Reachability

2019 Reachability involves knowing the endpoint, protocol, and presence of a service. At a minimum,
2020 reachability requires information about the location of the service and the protocol describing the means
2021 of communication.



20232024 Endpoint

2025

2026

2027

2028

2029

2030

2031 2032

20332034

2035

2036

2037

2038

2039

2040

2041 2042

2043

2044

2045 2046

2047

2048

2049 2050

2051

2052 2053

2054

2055

2056

2057 2058

2059

2060

2061

A reference-able entity, processor or **resource** against which an **action** can be performed.

Figure 27 - Service Reachability

Protocol

A structured means by which details of a service interaction mechanism are defined.

Presence

The measurement of reachability of a service at a particular point in time.

A protocol defines a structured method of communication. Presence is determined by interaction through a communication protocol. Presence may not be known in many cases until the interaction begins. To overcome this problem, IT mechanisms may make use of presence protocols to provide the current up/down status of a service.

Service reachability enables service participants to locate and interact with one another. Each action may have its own endpoint and also its own protocols associated with the endpoint and whether there is presence for the action through that endpoint. Presence of a service is an aggregation of the presence of the service's actions, and the service level may aggregate to some degraded or restricted presence if some action presence is not confirmed. For example, if error processing actions are not available, the service can still provide required functionality if no error processing is needed. This implies reachability relates to each action as well as applying to the service/business as a whole.

4.2.3 Architectural Implications

Visibility in a SOA ecosystem has the following architectural implications on mechanisms providing support for awareness, willingness, and reachability:

- Mechanisms providing support for awareness MUST have the following minimum capabilities:
 - creation of Description, preferably conforming to a standard Description format and structure:
 - o publishing of Description directly to a consumer or through a third party mediator;
 - o discovery of Description, preferably conforming to a standard for Description discovery;
 - o notification of Description updates or notification of the addition of new and relevant Descriptions;
 - classification of Description elements according to standardized classification schemes.
- In a SOA ecosystem with complex social structures, awareness MAY be provided for specific communities of interest. The architectural mechanisms for providing awareness to communities of interest MUST support:
 - o policies that allow dynamic formation of communities of interest;
 - trust that awareness can be provided for and only for specific communities of interest, the bases of which are typically built on encryption technologies.
- The architectural mechanisms for determining willingness to interact MUST support:
 - verification of identity and credentials of the provider and/or consumer;
 - access to and understanding of description;
 - o inspection of functionality and capabilities;

2062 o inspection of policies and/or contracts.

2063

2064

2065 2066

2067

2068

20692070

2071

2072

2073

2074

2075 2076

2077

- The architectural mechanisms for establishing reachability **MUST** support:
 - o the location or address of an endpoint;
 - o verification and use of a service interface by means of a communication protocol;
 - determination of presence with an endpoint which MAY only be determined at the point of interaction but MAY be further aided by the use of a presence protocol for which the endpoints actively participate.

4.3 Interacting with Services Model

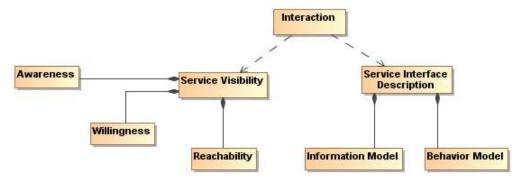
Interaction is the activity involved in using a service to access capability in order to achieve a particular desired real world effect, where real world effect is the actual result of using a service. An interaction can be characterized by a sequence of communicative actions. Consequently, interacting with a service, i.e. participating in joint action with the service—usually accomplished by a series of message exchanges—involves individual actions performed by both the service and the consumer. Note that a participant (or delegate acting on behalf of the participant) can be the sender of a message, the receiver of a message, or both.

4.3.1 Interaction Dependencies

2078 Recall from the Reference Model that service visibility is the capacity for those with needs and those with capabilities to be able to interact with each other, and that the service interface is the means by which the 2079 2080 underlying capabilities of a service are accessed. Ideally, the details of the underlying service 2081 implementation are abstracted away by the service interface. (Service) interaction therefore has a direct 2082 dependency on the visibility of the service as well as its implementation-neutral interface (see Figure 28). 2083 Service visibility is composed of awareness, willingness, and reachability, and these are discussed in Section 4.2. The information related to the service interface description is discussed in Section 4.1.1.3.1, 2084 and the specifics of interaction are detailed in the remainder of Section 4.3. Service visibility is modeled in 2085 2086 Section 4.2.2.

soa-ra-v1.0-csprd03 Standards Track Work Product

⁷ In order for multiple actors to participate in a joint action, they must each act according to their role within the joint action. For SOA-based systems, this is achieved through a message exchange style of communication. The concept of "joint action" is further described in Section 3.3.2.



20892090

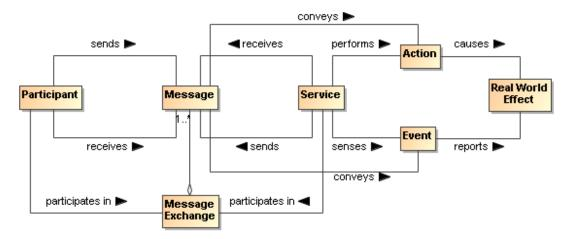
2091

2092

Figure 28 - Interaction dependencies

4.3.2 Actions and Events

The SOA-RAF uses message exchange between service participants to denote actions performed against and by the service, and to denote events that report on real world effects that are caused by the service actions. A visual model of the relationship between these concepts is shown in *Figure 29*.



2093 2094

Figure 29 - A 'message' denotes either an action or an event

2096 2097 2098

2095

Both actions and events, realized by the SOA services, are denoted by the messages. The Reference Model states that the action model characterizes the "permissible set of actions that may be invoked against a service." We extend that notion here to include events and that messages are intended for invoking actions or for notification of events.

2099 2100 2101 In Section 3.3.2 we saw that participants interact with each other in order to participate in joint actions. A joint action is not itself the same thing as the result of the joint action. When a joint action is participated in with a service, the real world effect that results may be reported in the form of an event notification.

4.3.3 Message Exchange

- 2103 Message exchange is the means by which service participants (or their delegates) interact with each other. There are two primary modes of interaction: joint actions that cause real world effects and 2104 notification of events that report real world effects8. 2105
- 2106 A message exchange is used to affect an action when the messages contain the appropriately formatted 2107 content, are directed towards a particular action in accordance with the action model, and the delegates 2108 involved interpret the message appropriately.
- 2109 A message exchange is also used to communicate event notifications. An event is an occurrence that is 2110 of interest to some participant; in our case when some real world effect has occurred. Just as action
- 2111 messages have formatting requirements, so do event notification messages. In this way, the Information
- 2112 Model of a service must specify the syntax (structure), and semantics (meaning) of the action messages
- and event notification messages as part of a service interface. It must also specify the syntax and 2113
- semantics of any data that is carried as part of a payload of the action or event notification message. The 2114
- Information Model is described in greater detail in the Service Description Model (see Section 4.1). 2115
- 2116 In addition to the Information Model that describes the syntax and semantics of the messages and data
- payloads, exception conditions and error handling in the event of faults (e.g., network outages, improper 2117
- message formats, etc.) must be specified or referenced as part of the Service Description. 2118
- When a message is used to invoke an action, the correct interpretation typically requires the receiver to 2119
- 2120 perform an operation, which itself invokes a set of private, internal actions. These operations represent
- the sequence of (private) actions a service must perform in order to validly participate in a given joint 2121
- 2122 action.

2126

2127

2129

2130

2131

2134

2135

2136

2137

2138

2102

- 2123 Similarly, the correct consequence of realizing a real world effect may be to initiate the reporting of that 2124 real world effect via an event notification.
- 2125 Message Exchange
 - The means by which joint action and event notifications are coordinated by service participants (or delegates).
- 2128 **Operations**
 - The sequence of actions a service must perform in order to validly participate in a given joint action.
 - 4.3.3.1 Message Exchange Patterns (MEPs)
- 2132 The basic temporal aspect of service interaction can be characterized by two fundamental message 2133 exchange patterns (MEPs):
 - Request/response to represent how actions cause a real world effect
 - Event notification to represent how events report a real world effect

This is by no means a complete list of all possible MEPs used for inter- or intra-enterprise messaging but it does represent those that are most commonly used in exchange of information and reporting changes in state both within organizations and across organizational boundaries.

soa-ra-v1.0-csprd03 Standards Track Work Product

⁸ The notion of "joint" in joint action implies that you have to have a speaker *and* a listener in order to interact.

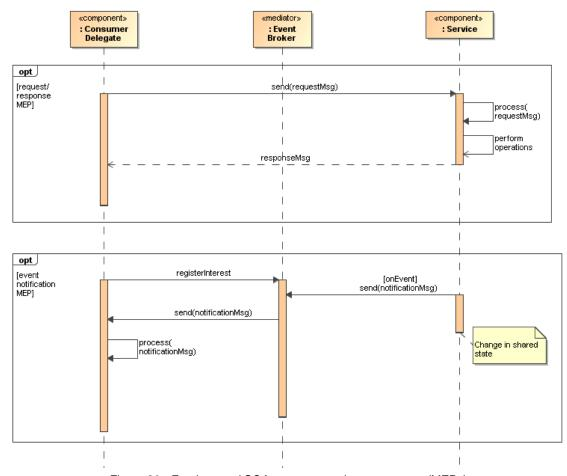


Figure 30 - Fundamental SOA message exchange patterns (MEPs)

Recall from the Reference Model that the Process Model characterizes "the temporal relationships between and temporal properties of actions and events associated with interacting with the service." Thus, MEPs are a key element of the Process Model. The meta-level aspects of the Process Model (just as with the Action Model) are provided as part of the Service Description Model (see Section 4.1).

In the UML sequence diagram shown in *Figure 30* it is assumed that the service participants (consumer and provider) have delegated message handling to hardware or software delegates acting on their behalf. In the case of the service consumer, this is represented by the *Consumer Delegate* component. In the case of the service provider, the delegate is represented by the *Service* component. The message interchange model illustrated represents a logical view of the MEPs and not a physical view. In other words, specific hosts, network protocols, and underlying messaging system are not shown, as these tend to be implementation specific. Although such implementation-specific elements are considered outside the scope of this document, they are important considerations in modeling the SOA execution context. Recall from the Reference Model that the *execution context* of a service interaction is "the set of infrastructure elements, process entities, policy assertions and agreements that are identified as part of

2155 an instantiated service interaction, and thus forms a path between those with needs and those with 2156 capabilities."

4.3.3.2 Request/Response MEP

- 2158 In a request/response MEP, the Consumer Delegate component sends a request message to the Service
- 2159 component. The Service component then processes the request message. Based on the content of the
- 2160 message, the Service component performs the service operation and the associated private actions.
- 2161 Following the completion of these operations, a response message is returned to the Consumer Delegate
- component. The response could be that a step in a process is complete, the initiation of a follow-on
- 2163 operation, or the return of requested information.⁹
- 2164 Although the sequence diagram shows a *synchronous* interaction (because the sender of the request
- 2165 message, i.e., Consumer Delegate, is blocked from continued processing until a response is returned
- 2166 from the Service) other variations of request/response are valid, including asynchronous (non-blocking)
- interaction through use of queues, channels, or other messaging techniques.
- 2168 What is important to convey here is that the request/response MEP represents action, which causes a
- 2169 real world effect, irrespective of the underlying messaging techniques and messaging infrastructure used
- 2170 to implement the request/response MEP.

2171 4.3.3.3 Event Notification MEP

- 2172 An event is made visible to interested consumers by means of an event notification message exchange
- that reports a real world effect; specifically, a change in shared state between service participants. The
- 2174 basic event notification MEP takes the form of a one-way message sent by a notifier component (in this
- 2175 case, the Service component) and received by components with an interest in the event (here, the
- 2176 Consumer Delegate component).
- 2177 Often the sending component may not be fully aware of all the components that wish to receive the
- 2178 notification; particularly in so-called publish/subscribe ('pub/sub') situations. In event notification message
- 2179 exchanges, it is rare to have a tightly-coupled link between the sending and the receiving component(s)
- 2180 for a number of practical reasons. One of the most common constraints for pub/sub messaging is the
- 2181 potential for network outages or communication interrupts that can result in loss of notification of events.
- 2182 Therefore, a third-party mediator component is often used to decouple the sending and receiving
- 2183 components.

2157

- 2184 Although this is typically an implementation issue, because this type of third-party decoupling is so
- 2185 common in event-driven systems, it is warranted for use in modeling this type of message exchange in
- 2186 the SOA-RAF. This third-party intermediary is shown in *Figure 30* as an Event Broker mediator. As with
- 2187 the request/response MEP, no distinction is made between synchronous versus asynchronous
- 2188 communication, although asynchronous message exchange is illustrated in the UML sequence diagram
- 2189 depicted in Figure 30.

⁹ There are cases when a response is not always desired and this would be an example of a "one-way" MEP. Similarly, while not shown here, there are cases when some type of "callback" MEP is required in which the consumer agent is actually exposed as a service itself and is able to process incoming messages from another service.

4.3.4 Composition of Services

Composition of services is the act of aggregating or 'composing' a single service from one or more other services. A simple model of service composition is illustrated in *Figure 31*.

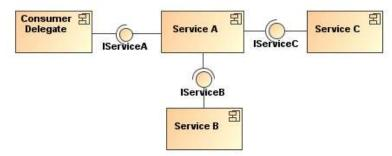


Figure 31 - Simple model of service composition

Here, Service A is a service that has an exposed interface IServiceA, which is available to the Consumer Delegate and relies on two other services in its implementation. The Consumer Delegate does not know that Services B and C are used by Service A, or whether they are used in serial or parallel, or if their operations succeed or fail. The Consumer Delegate only cares about the success or failure of Service A. The exposed interfaces of Services B and C (IService B and IServiceC) are not necessarily hidden from the Consumer Delegate; only the fact that these services are used as part of the composition of Service A. In this example, there is no practical reason the Consumer Delegate could not interact with Service B or Service C in some other interaction scenario.

While the service composition is opaque from the Consumer Delegate's perspective, it is transparent to the service owner. This transparency is necessary for service management to properly manage the dependencies between the services used in constructing the composite service—including managing the service's lifecycle. The subject of services as management entities is described and modeled in the *Ownership in a SOA Ecosystem* View of the SOA-RAF and is not further elaborated in this section. The point to be made here is that there can be different levels of opaqueness or transparency when it comes to visibility of service composition.

Services can be composed in a variety of ways, including direct consumer-to-service interaction, by using programming techniques or using an intermediary, such as an orchestration engine leveraging higher level orchestration languages. Such approaches are further elaborated in the following sub-sections.

4.3.5 Implementing Service Composition

Services are implemented through a combination of processes and collaboration. The concepts involved and that would be used in the context of exchanges both within and across organizational boundaries are described and modeled as part of the *Participation in a SOA Ecosystem* view of this reference architecture (see Section 3).

The principles involved in the composition of services (including but not limited to loose coupling, selective transparency and opacity, dynamic interactions) are equally applicable to services which implement business processes and collaborations. Business processes and collaborations represent complex, multi-step business functions that may involve multiple participants, including internal users, external customers, and trading partners. Therefore, such complexities cannot simply be ignored when transforming traditional business processes and collaborations to their service-oriented variants.

While business processes are primarily concerned with describing how services are invoked and executed, business collaborations are more concerned with how actors (usually from different organizations) interact to realize a desired effect.

Collaborations can include processes (for example, when one actor executes a particular activity according to the predefined steps of a process) as much as processes can include collaborations (a predefined step of a particular process may include agreed-upon activities provided by other participants).

The techniques discussed below can be applied to any combination of services that instantiate serviceoriented business processes or service-oriented business collaborations.

4.3.5.1 Service-Oriented Business Processes

Service orientation as applied to a business process includes

- abstracting the set of activities and rules governing a business process; and
- composing and exposing the resultant logic as a reusable service.

When business processes are implemented as SOA services, all of the concepts used to describe and model composition of services that were articulated in Section 4.3.4 apply.

Business processes have temporal properties and can be short-lived or long-lived. Further, these processes may involve many participants and may be important considerations for the consumer of a service-oriented business process. For example, a consumer may need to know certain details of the business process in order to have confidence in the resulting real world effects. For business processes implemented as SOA-based services, ensuring that the meta-level aspects of the service-oriented business process are included in its Service Description can provide needed insight for the consumer.

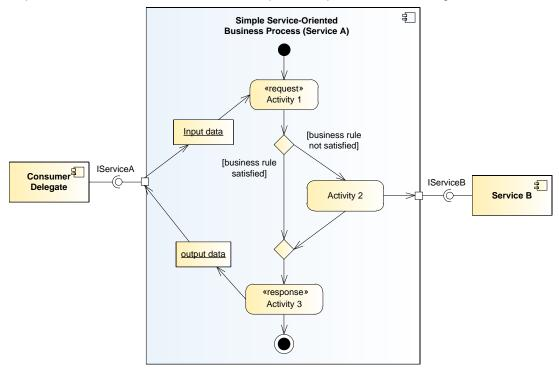


Figure 32 - Abstract example of a simple business process exposed as a service

In Figure 32, we use a UML activity diagram to model the simple service-oriented business process. This allows us to capture the major elements, such as the set of related activities to be performed (an activity being made up of one or more related actions, as explained in Section 3.3.2); the links between these activities in a logical flow; data that is passed between activities, and any relevant business rules that govern the transitions between the activities. While specific actions and activities can be readily modeled in more detail, they are not illustrated in the model in Figure 32.

This example is based on a request/response MEP and captures how one process can leverage fulfillment of a particular activity (Activity 2) leverages by calling upon an externally-provided service, Service B. The entire service-oriented business process is exposed as Service A that is accessible via its externally visible interface, IServiceA. It is the availability of this external interface, and the description of what the service intends, that distinguishes this from a simple business process.

Although not explicitly shown in the model above, it is assumed that there exists a software or hardware component that executes the process flow (Functionality of Service A). However, human actors may also take part. This may be particularly important in cases where the automation fails and human intervention becomes necessary.

2266

2267

2268 2269

2270

2271

2272

2273

2274

2275

2276

2277

2278

2279

2280

2281 2282

2283

22842285

2286

2287

2288

2289

2290

2291

Whereas a service can execute according to a predefined business process determined by one organization, service composition can also be accomplished as a cooperation, or business collaboration, between actors in different organizations and systems.

In a service-oriented business collaboration, multiple participants interact in a peer-style communication as part of some larger business transaction by exchanging messages with trading partners and external organizations (e.g., suppliers) [NEWCOMER/LOMOW]. Participants do not necessarily expose the entirety of their respective capabilities but rather use service-based interactions to access those capabilities needed to fulfill the collaboration.

Service-orientation as applied to a business collaboration includes:

- ability of participants to individually provide and commit to what is required during an interaction for a collaboration to be successfully realized, including acceptance of preconditions and expected outcome;
- availability of service functionality sufficient to realize the effects expected from the business collaboration:
- willingness of participants to engage in interactions that are required as part of the collaboration;
- availability of shared state and notifications to all participants who require them, such that they can fulfill their respective parts of the collaboration.

Any service contributing to such a service-oriented business collaboration participates "as is", without modification, and consistent with its own service description. Each contributing service is only an instrument in the collaboration and is not typically "aware" of its own contribution except as would be conveyed through inputs, access to shared states, or event notifications that are generally available to the service.

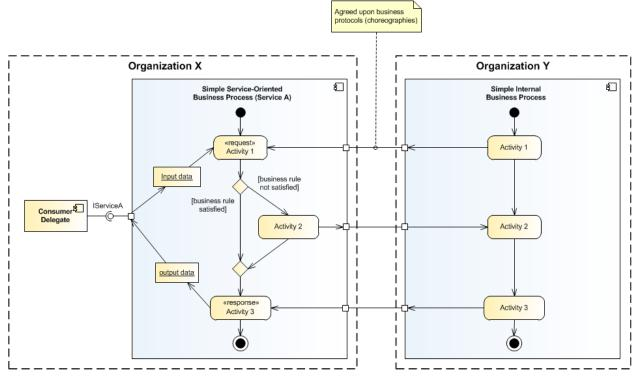


Figure 33 - Abstract example of a more complex composition that relies on collaboration

Figure 33, which is a variant of the example illustrated earlier (in Figure 32), includes trust boundaries between two organizations; namely, Organization X and Organization Y. It is assumed that these two organizations are peer entities that have an interest in a business collaboration, for example, Organization X and Organization Y could be trading partners. Organization X retains the service-oriented business process Service A, which is exposed to internal consumers via its provided service interface, IServiceA. Organization Y also has a business process that is involved in the business collaboration; in

this example, it is an internal business process but it could also be exposed to potential consumers either within or outside its organizational boundary if it is designed as a reusable service in accordance with SOA design principles.

In *Figure 33*, the communications between Organization X and Organization Y are shown through ports where there are "agreed-upon business protocols" that also cover the order in which activities are carried out. These ports do not explicitly show service interfaces in order to emphasize that in the example these are not intended to be generally available to any actor in the SOA ecosystem; however, the interfaces should adhere to the principles involved in the composition of services.

The message exchanges that are used need to specify how and when to initiate activity by the other trading partner, i.e., communication between Organization X and Organization Y. Defining the business protocols used in the business collaboration involves precisely specifying the visible message exchange behavior and order of each of the parties involved in the protocol, without revealing internal implementation details **[NEWCOMER/LOMOW]**. This is consistent with the Information and Behavior Models discussed in the Reference Model and as part of service description in section 4.1.

Business processes and collaboration are thus both facets of SOA service composition. The degree to which one predominates over the other (and the mix of the two that emerges) will be a reflection of many factors including the relative autonomy of participants and actors, the desired flexibility of a system, the extent of trust involved and the assessment of risk, among others.

4.3.6 Architectural Implications of Interacting with Services

Interacting with Services has the following architectural implications on mechanisms that facilitate service interaction:

- A well-defined service Information Model **MUST** be provided that:
 - o describes the syntax and semantics of the messages used to denote actions and events;
 - o describes the syntax and semantics of the data payload(s) contained within messages;
 - documents exception conditions in the event of faults due to network outages, improper message/data formats, etc.;
 - is both human readable and machine processable:
 - o is referenceable from the Service Description artifact.
- A well-defined service Behavior Model (as defined in the SOA-RM) MUST be provided that:
 - o characterizes the knowledge of the actions invoked against the service and events that report real world effects as a result of those actions;
 - characterizes the temporal relationships and temporal properties of actions and events associated in a service interaction;
 - o describe activities involved in a workflow activity that represents a unit of work;
 - describes the role (s) performed in a service-oriented business process or serviceoriented business collaboration;
 - o is both human readable and machine processable;
 - is referenceable from the Service Description artifact.
- Mechanisms **MUST** be included to support composition of service-oriented business processes and service-oriented business collaborations such as:
 - Declarative and programmatic compositional languages;
 - Orchestration and/or choreography engines that support multi-step processes as part of a short-lived or long-lived business transaction;
 - Orchestration and/or choreography engines that support compensating transactions in the presences of exception and fault conditions.
- Infrastructure MUST be specified that provides mechanisms to support service interaction, including but not limited to:
 - mediation within service interactions based on shared semantics;
 - translation and transformation of multiple application-level protocols to standard network transport protocols;
 - auditing and logging that provide a data store and mechanism to record information related to service interaction activity such as message traffic patterns, security violations, and service contract and policy violations

2300

2301

2302

2303

2304

23052306

2307

2308

2309

23102311

2312

2313

2314

2315

2316

2317 2318

2319

2320 2321

2322

2323

2324

2325

2326

2327

2328

2329

2330 2331

2332

2333

2334

2335

2336

2337 2338

2339

2340

2341

2342

2343

2344

- security that provides authorization and authentication support, etc., which provide protection against common security threats in a SOA ecosystem;
- monitoring such as hardware and software mechanisms that both monitor the performance of systems that host services and network traffic during service interaction, and are capable of generating regular monitoring reports.

In a service-oriented business collaboration, any language used MUST be capable of describing the
coordination required of those service-oriented business processes that cross organizational
boundaries. This SHOULD provide for contingencies, in case of an upset or when automation fails,
including any necessary human intervention.

4.4 Policies and Contracts Model

A common phenomenon of many machines and systems is that the scope of potential behavior is much broader than is actually needed for a particular circumstance. This is especially true of a system as powerful as a SOA ecosystem. As a result, the behavior and performance of the system tend to be underconstrained by the implementation; instead, the actual behavior is expressed by means of policies of some form. Policies define the choices that stakeholders make; these choices are used to guide the actual behavior of the system to the desired behavior and performance.

As noted in Section 3.2.5.2, a policy is an expression of constraints that is promulgated by a stakeholder who has the responsibility of ensuring that the constraint is enforceable. In contrast, contracts are **agreements** between participants.

While responsibility for enforcement may differ, both contracts and policies share a common characteristic – there is a constraint that must be enforced. In both cases, the mechanisms needed to enforce constraints are likely to be identical; in this model, we focus on the issues involved in representing policies and contracts and on some of the principles behind their enforcement.

4.4.1 Policy and Contract Representation

A policy constraint is a specific kind of constraint: the ontology of policies and contracts includes the core concepts of permission, obligation, owner, and subject. In addition, it may be necessary to be able to combine policy constraints and to be able to resolve policy conflicts.

Policy Framework

A policy framework is a language in which policy constraints may be expressed.

A policy framework combines syntax for expressing policy constraints together with a decision procedure for determining if a policy constraint is satisfied.

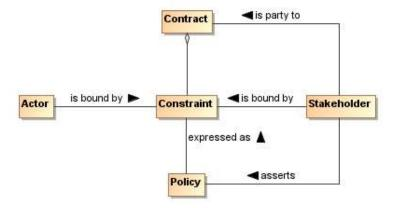


Figure 34 - Policies and Contracts

We can characterize a policy framework in terms of a **logical framework** and an ontology of policies. The **policy ontology** details specific kinds of policy constraints that can be expressed; and the logical framework is a 'glue' that allows us to express combinations of policies.

2381 Logical Framework

A linguistic framework consisting of a syntax – a way of writing expressions – and a semantics – a way of interpreting the expressions.

Policy Ontology

2384

2385

2398

2399

2400

2402

2404

2405

2410

2423

A formalization of a set of concepts that are relevant to forming policy expressions.

For example, a policy ontology that allows identification of simple constraints – such as the existence of a property, or that a value of a property should be compared to a fixed value – is often enough to express many basic constraints.

Included in many policy ontologies are the basic signals of permissions and obligations. Some policy frameworks are sufficiently constrained that there is no possibility of representing an obligation; in which case there is often no need to 'call out' the distinction between permissions and obligations.

The logical framework is also a strong determiner of the expressivity of the policy framework: the richer the logical framework, the richer the set of policy constraints that can be expressed. However, there is a strong inverse correlation such that increasing expressivity yields less ease and greater inefficiency of implementation.

In the discussion that follows we assume the following basic policy ontology:

2397 Policy Owner

A **stakeholder** that asserts and enforces the **policy**.

Policy Subject

An actor whose action, or a resource whose maintenance or use, is constrained by a policy.

2401 Policy Constraint

A measurable and enforceable assertion found within a **policy**.

2403 Policy Object

An identifiable state, action or resource that is potentially constrained by the policy.

4.4.2 Policy and Contract Enforcement

The enforcement of policy constraints has to address two core problems: how to enforce the atomic policy constraints, and how to enforce combinations of policy constraints. In addition, it is necessary to address the resolution of policy conflicts. Contracts are the documented agreement between two or more parties but otherwise have the same enforcement requirements as policies.

4.4.2.1 Enforcing Simple Policy Constraints

- 2411 The two primary kinds of policy constraint permission and obligation naturally lead to different styles
- of enforcement. A permission constraint must typically be enforced prior to the policy subject invoking the
- 2413 policy object. On the other hand, an obligation constraint must typically be enforced after the fact through
- 2414 some form of auditing process and remedial action.
- 2415 For example, if a communications policy required that all communication be encrypted, this is enforceable
- 2416 at the point of communication: any attempt to communicate a message that is not encrypted can be
- 2417 blocked.
- 2418 Similarly, an obligation to pay for services rendered is enforced by ensuring that payment arrives within a
- reasonable period of time. Invoices are monitored for prompt (or lack of) payment.
- 2420 The key concepts in enforcing both forms of policy constraint are the policy decision and the policy
- 2421 enforcement.

2422 Policy Decision

A determination as to whether a given **policy constraint** is satisfied.

A policy decision is effectively a measurement of some state – typically a portion of the SOA ecosystem's shared state. This implies a certain *timeliness* in the measuring: a measurement that is too early or is too late does not actually help in determining if the policy constraint is satisfied appropriately.

Policy Enforcement

2427

2428

2429

2430

2431

2432

2433

24342435

2436 2437

2438 2439

2440

2441

2442

2444

2445

2446

2447

2448

2449

2450

2451

2452

2453

2454

2455

2456

2457

2458

2459

2460

2461 2462

2463

2464 2465

2466

2467

2468

2469

2470 2471 A mechanism that limits the behavior and/or **state** of **policy subjects** to comply with a **policy decision**.

A policy enforcement implies the use of some mechanism to ensure compliance with a policy decision. The range of mechanisms is completely dependent on the kinds of atomic policy constraints that the policy framework may support. As noted above, the two primary styles of constraint – permission and **obligation** –lead to different styles of enforcement.

4.4.2.2 Conflict Resolution

Whenever it is possible that more than one policy constraint applies in a given situation, there is the potential that the policy constraints themselves are not mutually consistent. For example, a policy constraint that requires communication to be encrypted and a policy constraint that requires an administrator to read every communication conflict with each other – the two policy constraints cannot both be satisfied concurrently.

In general, with sufficiently rich policy frameworks, it is not possible to always resolve policy conflicts automatically. However, a reasonable approach is to augment the policy decision process with simple policy conflict resolution rules; with the potential for escalating a policy conflict to human adjudication.

2443 **Policy Conflict**

A state in a **policy decision** process in which the satisfaction of one or more **policy constraints** leads directly to the violation of one or more other policy constraints.

Policy Conflict Resolution

A rule determining which policy constraint(s) should prevail if a policy conflict occurs.

The inevitable consequence of policy conflicts is that it is not possible to guarantee that all policy constraints are satisfied at all times. This, in turn, implies certain *flexibility* in the application of policy constraints: each individual constraint may not always be honored.

4.4.3 Architectural Implications

The key choices that must be made in a system of policies center on the policy framework, policy enforcement, and conflict resolution

- There **SHOULD** be a standard policy framework that is adopted across ownership domains within the SOA ecosystem:
 - o This framework **MUST** permit the expression of simple policy constraints
 - The framework MAY allow (to a varying extent) the combination of policy constraints, including
 - Both positive and negative constraints
 - Conjunctions and disjunctions of constraints
 - The quantification of constraints
 - The framework MUST at least allow the policy subject and the policy object to be identified as well as the policy constraint.
 - The framework MAY allow further structuring of policies into modules, inheritance between policies and so on.
- There **SHOULD** be mechanisms that facilitate the application of policies:
 - There SHOULD be mechanisms that allow policy decisions to be made, consistent with the policy frameworks.
 - There SHOULD be mechanisms to enforce policy decisions
 - There SHOULD be mechanisms to support the measurement of whether certain policy constraints are satisfied, or to what degree they are satisfied.

2472	 Such enforcement mechanisms MAY include support for both permission-style
2473	constraints and obligation-style constraints.
2474	 Enforcement mechanisms MAY support the simultaneous enforcement of multiple
2475	policy constraints across multiple points in the SOA ecosystem.
2476	 There SHOULD be mechanisms to resolve policy conflicts
2477	 This MAY involve escalating policy conflicts to human adjudication.
2478	 There SHOULD be mechanisms that support the management and promulgation of policies.

5 Ownership in a SOA Ecosystem View

Governments are instituted among Men, deriving their just power from the consent of the governed American Declaration of Independence

248224832484

2485

2489

2490

2491

2492

2493

2494

2495

2481


24792480

The *Ownership in a SOA Ecosystem* View focuses on the issues, requirements and responsibilities involved in owning a SOA-based system.

Ownership of a SOA-based system in a SOA ecosystem raises significantly different challenges to owning other complex systems – such as Enterprise suites – because there are strong limits on the control and authority of any one party when a system spans multiple ownership domains.

Even when a SOA-based system is deployed internally within an organization, there are multiple internal stakeholders involved and there may not be a simple hierarchy of control and management. Thus, an early consideration of how multiple boundaries affect SOA-based systems provides a firm foundation for dealing with them in whatever form they are found rather than debating whether the boundaries should exist.

This view focuses on the governance and management of SOA-based systems, on the security challenges involved in running a SOA-based system, and testing challenges.



2496 2497

2498

24992500

2501

2502

2503

2504

2505

2506

2507

2508 2509

2510

2511

2512

Figure 35 - Model Elements Described in the Ownership in a SOA Ecosystem View

The following subsections present models of these functions.

5.1 Governance Model

The Reference Model defines Service Oriented Architecture as an architectural paradigm for organizing and utilizing distributed capabilities that may be under the control of different ownership domains [SOA-RM]. Consequently, it is important that organizations that plan to engage in service interactions adopt governance policies and procedures sufficient to ensure that there is standardization across both internal and external organizational boundaries to promote the effective creation and use of SOA-based services.

5.1.1 Understanding Governance

5.1.1.1 Terminology

Governance is about making decisions that are aligned with the overall organizational strategy and culture of the enterprise. **[HOTLE]** It specifies the decision rights and accountability framework to encourage desirable behaviors **[WEILL]** towards realizing the strategy and defines incentives (positive or negative) towards that end. It is less about overt control and strict adherence to rules, and more about guidance and effective and equitable usage of resources to ensure sustainability of an organization's strategic objectives. **[TOGAF v9]**

- To accomplish this, governance requires organizational structure and processes and must identify who has authority to define and carry out its mandates. It must address the following questions:
 - 1. what decisions must be made to ensure effective management and use?,
 - 2. who should make these decisions?,
 - 3. how will these decisions be made and monitored?, and
 - 4. how will these decisions be communicated?
- 2519 The intent is to achieve goals, add value, and reduce risk.
- Within a single ownership domain such as an enterprise, generally there is a hierarchy of governance structures. Some of the more common enterprise governance structures include corporate governance,
- 2522 technology governance, IT governance, and architecture governance [TOGAF v9]. These governance
- 2523 structures can exist at multiple levels (global, regional, and local) within the overall enterprise.
- 2524 It is often asserted that SOA governance is a specialization of IT governance as there is a natural
- 2525 hierarchy of these types of governance structures; however, the focus of SOA governance is less on
- 2526 decisions to ensure effective management and use of IT as it is to ensure effective management and use
- 2527 of SOA-based systems. Certainly, SOA governance must still answer the basic questions also associated
- with IT governance, i.e., who should make the decisions, and how these decisions will be made and
- 2529 monitored.

2516

2517

2518

2530

2542

2553

5.1.1.2 Relationship to Management

- 2531 There is often confusion centered on the relationship between governance and management. As
- described earlier, governance is concerned with decision making. Management, on the other hand, is
- concerned with execution. Put another way, governance describes the world as **leadership** wants it to
- be; management executes activities that intend to make the leadership's desired world a reality. Where
- governance determines who has the authority and responsibility for making decisions and the establishment of guidelines for how those decisions should be made, management is the actual process
- of making, implementing, and measuring the impact of those decisions. Consequently, governance and
- 2538 management work in concert to ensure a well-balanced and functioning organization as well as an
- 2539 ecosystem of inter-related organizations. In the sections that follow, we elaborate further on the
- 2540 relationship between governance and management in terms of setting and enforcing service policies,
- 2541 contracts, and standards as well as addressing issues surrounding regulatory compliance.

5.1.1.3 Why is SOA Governance Important?

- One of the hallmarks of SOA that distinguishes it from other architectural paradigms for distributed
- computing is the ability to provide a uniform means to offer, discover, interact with and use capabilities
- 2545 (as well the ability to compose new capabilities from existing ones) all in an environment that transcends
- domains of ownership. Consequently, ownership, and issues surrounding it, such as obtaining acceptable
- terms and conditions (T&Cs) in a contract, is one of the primary topics for SOA governance. Generally, IT
- 2548 governance does not include T&Cs, for example, as a condition of use as its primary concern.
- Just as other architectural paradigms, technologies, and approaches to IT are subject to change and
- evolution, so too is SOA. Setting policies that allow change management and evolution, establishing
- 2551 strategies for change, resolving disputes that arise, and ensuring that SOA-based systems continue to
- 2552 fulfill the goals of the business are all reasons why governance is important to SOA.

5.1.1.4 Governance Stakeholders and Concerns

- As noted in Section 3.2.1 the participants in a service interaction include the service provider, the service
- 2555 consumer, and other interested or unintentional third parties. Depending on the circumstances, it may
- 2556 also include the owners of the underlying capabilities that the SOA services access. Governance must
- 2557 establish the policies and rules under which duties and responsibilities are defined and the expectations
- of participants are grounded. The expectations include transparency in aspects where transparency is
- 2559 mandated; trust in the impartial and consistent application of governance; and assurance of reliable and
- 2560 robust behavior throughout the SOA ecosystem.

5.1.2 A Generic Model for Governance

Governance

2561 2562

2563

2564

2565 2566

2567

2568

2569

2570

2571

2572 2573

2574

2575

The prescription of conditions and constraints consistent with satisfying common goals and the structures and processes needed to define and respond to actions taken towards realizing those

The following is a generic model of governance represented by segmented models that begin with motivation and proceed through measuring compliance. It is not all-encompassing but a focused subset that captures the aspects necessary to describe governance for SOA. It does not imply that practical application of governance is a single, isolated instance of these models; in reality, there may be hierarchical and parallel chains of governance that deal with different aspects or focus on different goals. This is discussed further in section 5.1.2.5. The defined models are simultaneously applicable to each of the overlapping instances.

A given enterprise may already have portions of these models in place. To a large extent, the models shown here are not specific to SOA: discussions on direct applicability begin in section 5.1.3.

5.1.2.1 Motivating Governance

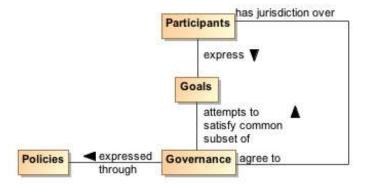


Figure 36 - Motivating Governance

An organizational domain such as an enterprise is made up of participants who may be individuals or

strategy should be consistent with the goals of the participants; otherwise, the business strategy would

impossible. This is not to say that an instance of governance simultaneously satisfies all the goals of all

the participants; rather, the goals of any governance instance must sufficiently satisfy a useful subset of each participant's goals so as to provide value and ensure the cooperation of all the participants.

necessary to realize the goals which it is attempting to satisfy. Policy may identify required conditions or

actions or may prescribe limitations or other constraints on permitted conditions or actions. For example,

material. It may also prohibit use of computers for activities unrelated to the specified work assignment.

Policy is made operational through the promulgation and implementation of Rules and Regulations (as

governance to minimize ambiguity about its purpose. While resolving all ambiguity would be an ideal, it is

groups of individuals forming smaller organizational units within the enterprise. The overall business

not provide value to the participants and governance towards those ends becomes difficult if not

A policy is the formal characterization of the conditions and constraints that governance deems as

a policy may prescribe that safeguards must be in place to prevent unauthorized access to sensitive

2576

2577 2578

2579 2580 2581

2586 2587

2588 2589 2590

2591 2592

2593 2594 2595

2596 2597

2598 2599 2600

As noted in section 4.4.2, policy may be asserted by any participant or on behalf of the participant by its organization. Part of the purpose of governance is to arbitrate among diverse goals of participants and the diverse policies articulated to realize those goals. The intent is to form a consistent whole that allows

defined in section 5.1.2.3).

unlikely that all inconsistencies will be identified and resolved before governance becomes operational.

For governance to have effective jurisdiction over participants, there must be some degree of agreement by all participants that they will abide by the governance mandates. A minimal degree of agreement often presages participants who 'slow-roll' if not actively rejecting compliance with policies that express the

specifics of governance. soa-ra-v1.0-csprd03

Standards Track Work Product

Copyright © OASIS Open 2012. All Rights Reserved.

01 August 2012 Page 80 of 119

5.1.2.2 Setting Up Governance

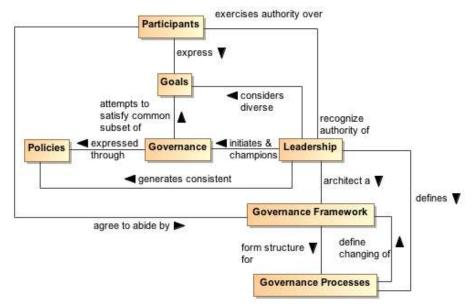


Figure 37 - Setting Up Governance

Leadership

The entity having the **responsibility** and **authority** to generate consistent **policies** through which the goals of **governance** can be expressed and to define and champion the structures and processes through which governance is realized.

Governance Framework

The set of organizational structures that enable **governance** to be consistently defined, clarified, and as needed, modified to respond to changes in its domain of concern.

Governance Process

The defined set of activities performed within the **Governance Framework** to enable the consistent definition, application, and as needed, modification of **rules** that organize and regulate the activities of **participants** for the fulfillment of expressed **policies**.

See section 5.1.2.3 for elaboration on the relationship of Governance Processes and Rules.

As noted earlier, governance requires an appropriate organizational structure and identification of who has authority to make governance decisions. In *Figure 37*, the entity with governance authority is designated the Leadership. This is someone, possibly one or more of the participants, which participants recognize as having authority for a given purpose or over a given set of issues or concerns.

The leadership is responsible for prescribing or delegating a working group to prescribe the governance framework that forms the structure for governance processes that define how governance is to be carried out. This does not itself define the specifics of how governance is to be applied, but it does provide an unambiguous set of procedures that should ensure consistent actions which participants agree are fair and account for sufficient input on the subjects to which governance is applied.

The participants may be part of the working group that codifies the governance framework and processes. When complete, the participants must acknowledge and agree to abide by the products generated through application of this structure.

The governance framework and processes are often documented in the constitution or charter of a body created or designated to oversee governance. This is discussed further in the next section. Note that the governance processes should also include those necessary to modify the governance framework itself.

An important function of leadership is not only to initiate but also be the consistent champion of governance. Those responsible for carrying out governance mandates must have leadership who make it

clear to participants that expressed policies are seen as a means to realizing established goals and that compliance with governance is required.

5.1.2.3 Carrying Out Governance

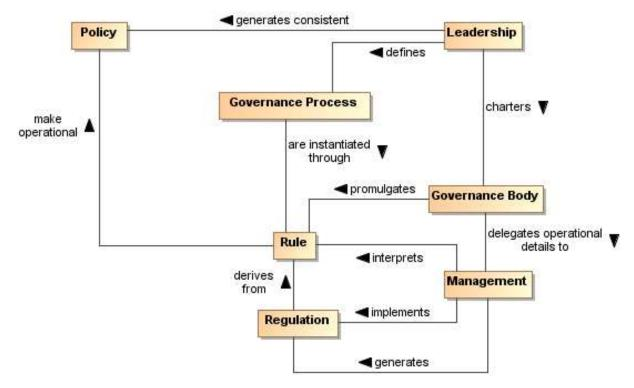


Figure 38 - Carrying Out Governance

Rule

A prescribed guide for carrying out activities and processes leading to desired results, e.g. the operational realization of **policies**.

Regulation

A mandated process or the specific details that derive from the interpretation of **rules** and lead to measureable quantities against which compliance can be measured.

To carry out governance, leadership charters a governance body to promulgate the rules needed to make the policies operational. The governance body acts in line with governance processes for its rule-making process and other functions. Whereas governance is the setting of policies and defining the rules that provide an operational context for policies, governance body may delegate the operational details of governance to management. Management generates regulations that specify details for rules and other procedures to implement both rules and regulations. For example, leadership could set a policy that all authorized parties should have access to data, the governance body would promulgate a rule that PKI certificates are required to establish identity of authorized parties, and management can specify a regulation of who it deems to be a recognized PKI issuing body. In summary, policy is a predicate to be satisfied and rules prescribe the activities by which that satisfying occurs. A number of rules may be required to satisfy a given policy; the carrying out of a rule may contribute to several policies being realized.

Whereas the governance framework and processes are fundamental for having participants acknowledge and commit to compliance with governance, the rules and regulations provide operational constraints that may require resource commitments or other levies on the participants. It is important for participants to consider the framework and processes to be fair, unambiguous, and capable of being carried out in a consistent manner and to have an opportunity to formally accept or ratify this situation. rules and regulations, however, do not require individual acceptance by any given participant although some level

of community comment may be part of the governance processes. Having agreed to governance, the participants are bound to comply or be subject to prescribed mechanisms for enforcement.

5.1.2.4 Ensuring Governance Compliance

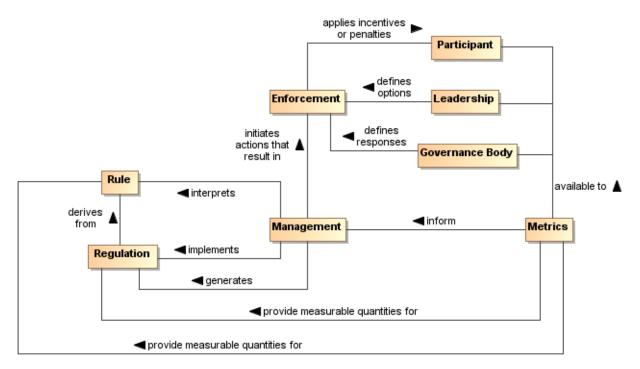


Figure 39 - Ensuring Governance Compliance

Setting rules and regulations does not ensure effective governance unless compliance can be measured and rules and regulations can be enforced. Metrics are those conditions and quantities that can be measured to characterize actions and results. Rules and regulations must be based on collected metrics or there is no means for management to assess compliance. The metrics are available to the participants, the leadership, and the governance body so what is measured and the results of measurement are clear to everyone.

The leadership in its relationship with participants has certain options that can be used for enforcement. A common option may be to affect future funding. The governance body defines specific enforcement responses, such as what degree of compliance is necessary for full funding to be restored. It is up to management to identify compliance shortfalls and to initiate the enforcement process.

Note, enforcement does not strictly need to be negative consequences. Management can use metrics to identify exemplars of compliance and leadership can provide options for rewarding the participants. The governance body defines awards or other incentives.

5.1.2.5 Considerations for Multiple Governance Chains

As noted in section 5.1.2, instances of the governance model often occur as a tiered arrangement, with governance at some level delegating specific authority and responsibility to accomplish a focused portion of the original level's mandate. For example, a corporation may encompass several lines of business and each line of business governs its own affairs in a manner that is consistent with and contributes to the goals of the parent organization. Within the line of business, an IT group may be given the mandate to provide and maintain IT resources, giving rise to IT governance.

In addition to tiered governance, there may be multiple governance chains working in parallel. For example, a company making widgets has policies intended to ensure they make high quality widgets and make an impressive profit for their shareholders. On the other hand, Sarbanes-Oxley is a parallel governance chain in the United States that specifies how the management must handle its accounting

- 2691 and information that must be given to its shareholders. The parallel chains may just be additive or may be 2692 in conflict and require some harmonization.
- 2693 Being distributed and representing different ownership domains, a SOA participant falls under the
- 2694 jurisdiction of multiple governance domains simultaneously and may individually need to resolve
- 2695 consequent conflicts. The governance domains may specify precedence for governance conformance or
- it may fall to the discretion of the participant to decide on the course of actions they believe appropriate. 2696

5.1.3 Governance Applied to SOA

5.1.3.1 Where SOA Governance is Different

- 2699 SOA governance is often discussed in terms of IT governance, but rather than a parent-child relationship, 2700 Figure 40 shows the two as siblings within the general governance described in section 5.1.2. There are
- 2701 obvious dependencies and a need for coordination between the two, but the idea of aligning IT with
- business already demonstrates that resource providers and resource consumers must be working 2702
- towards common goals if they are to be productive and efficient. While SOA governance is shown to be 2703
- 2704 active in the area of infrastructure, it is a specialized concern for having a dependable platform to support
- 2705 service interaction; a range of traditional IT issues is therefore out of scope of this document. A SOA
- 2706 governance plan for an enterprise will not of itself resolve shortcomings with the enterprise's IT
- 2707 governance.

2697

2698

- 2708 Governance in the context of SOA is that organization of services: that promotes their visibility; that
- facilitates interaction among service participants; and that directs that the results of service interactions 2709
- 2710 are those real world effects as described within the service description and constrained by policies and
- contracts as assembled in the execution context. 2711
- 2712 SOA governance must specifically account for control across different ownership domains, i.e. all the
- 2713 participants may not be under the jurisdiction of a single governance authority. However, for governance
- 2714 to be effective, the participants must agree to recognize the authority of the governance body and must
- 2715 operate within the Governance Framework and through the Governance Processes so defined.
- 2716 SOA governance must account for interactions across ownership boundaries, which may also imply
- across enterprise governance boundaries. For such situations, governance emphasizes the need for 2717
- agreement that some governance framework and governance processes have jurisdiction, and the 2718
- governance defined must satisfy the goals of the participants for cooperation to continue. A standards 2719
- development organization such as OASIS is an example of voluntary agreement to governance over a 2720
- limited domain to satisfy common goals. 2721
- 2722 The specifics discussed in the figures in the previous sections are equally applicable to governance
- 2723 across ownership boundaries as it is within a single boundary. There is a charter agreed to when
- participants become members of the organization, and this charter sets up the structures and processes 2724
- to be followed. Leadership may be shared by the leadership of the overall organization and the leadership 2725
- 2726 of individual groups themselves chartered per the governance processes. There are rules and regulations
- 2727 specific to individual efforts for which participants agree to local goals, and enforcement can be loss of
- 2728 voting rights or under extreme circumstances, expulsion from the group.
- 2729 Thus, the major difference for SOA governance is an appreciation for the cooperative nature of the
- 2730 enterprise and its reliance on furthering common goals if productive participation is to continue.

5.1.3.2 What Must be Governed

- 2732 An expected benefit of employing SOA principles is the ability to quickly bring resources to bear to deal
- 2733 with unexpected and evolving situations. This requires a great deal of confidence in the underlying
- 2734 capabilities that can be accessed and in the services that enable the access. It also requires considerable
- 2735 flexibility in the ways these resources can be employed. Thus, SOA governance requires establishing
- 2736 confidence and trust (see Section 3.2.5.1) while instituting a solid framework that enables flexibility,
- 2737 indicating a combination of strict control over a limited set of foundational aspects but minimum
- constraints beyond those bounds. 2738
- 2739

2731

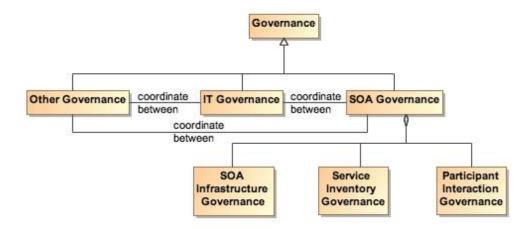


Figure 40 - Relationship Among Types of Governance

SOA governance applies to three aspects of service definition and use:

- SOA infrastructure the 'plumbing' that provides utility functions that enable and support the use
 of the service
- Service inventory the requirements on a service to permit it to be accessed within the infrastructure
- Participant interaction the consistent expectations with which all participants are expected to comply

5.1.3.2.1 Governance of SOA Infrastructure

The SOA infrastructure is likely composed of several families of SOA services that provide access to fundamental computing business services. These include, among many others, services such as messaging, security, storage, discovery, and mediation. The provisioning of an infrastructure on which these services may be accessed and the general realm of those contributing as utility functions of the infrastructure are a traditional IT governance concern. In contrast, the focus of SOA governance is how the existence and use of the services enables the SOA ecosystem.

By characterizing the environment as containing families of SOA services, the assumption is that there may be multiple approaches to providing the business services or variations in the actual business services provided. For example, discovery could be based on text search, on metadata search, on approximate matches when exact matches are not available, and numerous other variations. The underlying implementation of search algorithms are not the purview of SOA governance, but the access to the resulting service infrastructure enabling discovery must be stable, reliable, and extremely robust to all operating conditions. Such access enables other specialized SOA services to use the infrastructure in dependable and predictable ways, and is where governance is important.

5.1.3.2.2 Governance of the Service Inventory

Given an infrastructure in which other SOA services can operate, a key governance issue is which SOA services to allow in the ecosystem. The major concern should be a definition of well-behaved services, where the required behavior will inherit their characteristics from experiences with distributed computing but also evolve with SOA experience. A major need for ensuring well-behaved services is collecting sufficient metrics to know how the service affects the SOA infrastructure and whether it complies with established infrastructure policies.

Another common concern of service approval is whether there is a possibility of duplication of function by multiple services. Some governance models talk to a tightly controlled environment where a primary concern is to avoid any service duplication. Other governance models talk to a market of services where the consumers have wide choices. For the latter, it is anticipated that the better services will emerge from market consensus and the availability of alternatives will drive innovation.

- Some combination of control and openness will emerge, possibly with a different appropriate balance for
- different categories of use. For SOA governance, the issue is less which services are approved but rather ensuring that sufficient description is available to support informed decisions for appropriate use. Thus,
- 2779 SOA governance should concentrate on identifying the required attributes to adequately describe a
- 2780 service, the required target values of the attributes, and the standards for defining the meaning of the
- 2781 attributes and their target values. Governance may also specify the processes by which the attribute
- values are measured and the corresponding certification that some realized attribute set may imply.
- 2783 For example, unlimited access for using a service may require a degree of life cycle maturity that has
- 2784 demonstrated sufficient testing over a certain size community. Alternately, the policy may specify that a
- 2785 service in an earlier phase of its life cycle may be made available to a smaller, more technically
- sophisticated group in order to collect the metrics that would eventually allow the service to advance its
- 2787 life cycle status.
- 2788 This aspect of governance is tightly connected to description because, given a well-behaved set of
- 2789 services, it is the responsibility of the consumer (or policies promulgated by the consumer's organization)
- 2790 to decide whether a service is sufficient for that consumer's intended use. The goal is to avoid global
- 2791 governance specifying criteria that are too restrictive or too lax for local needs of which global governance
- 2792 has little insight.

2814

- 2793 Such an approach to specifying governance allows independent domains to describe services in local
- terms while still having the services available for informed use across domains. In addition, changes to
- 2795 the attribute sets within a domain can be similarly described, thus supporting the use of newly described
- 2796 resources with the existing ones without having to update the description of the entire legacy content.

5.1.3.2.3 Governance of Participant Interaction

- 2798 Finally, given a reliable services infrastructure and a predictable set of services, the third aspect of
- 2799 governance is prescribing what is required during a service interaction.
- 2800 Governance would specify adherence to service interface and service reachability parameters and would
- require that the result of an interaction correspond to the real world effects as contained in the service
- 2802 description. Governance would ensure preconditions for service use are satisfied, in particular those
- related to security aspects such as user authentication, authorization, and non-repudiation. If conflicts
- arise, governance would specify resolution processes to ensure appropriate agreements, policies, and
- 2805 conditions are met.
- 2806 It would also rely on sufficient monitoring by the SOA infrastructure to ensure services remain well-
- behaved during interactions, e.g. do not use excessive resources or exhibit other prohibited behavior.
- 2808 Governance would also require that policy agreements as documented in the execution context for the
- 2809 interaction are observed and that the results and any after effects are consistent with the agreed policies.
- 2810 Here, governance focuses more on contractual and legal aspects rather than the precursor descriptive
- 2811 aspects. SOA governance may prescribe the processes by which SOA-specific policies are allowed to
- 2812 change, but there are probably more business-specific policies that will be governed by processes
- 2813 outside SOA governance.

5.1.3.3 Overarching Governance Concerns

- 2815 There are numerous governance related concerns whose effects span the three areas just discussed.
- 2816 One is the area of standards, how these are mandated, and how the mandates may change. The Web
- 2817 Services standards stack is an example of relevant standards where a significant number are still under
- 2818 development. In addition, while there are notional scenarios that guide what standards are being
- 2819 developed, the fact that many of these standards do not yet exist precludes operational testing of their
- 2820 adequacy or effectiveness as a necessary and sufficient set.
- 2821 That said, standards are critical to creating a SOA ecosystem where SOA services can be introduced,
- 2822 used singularly, and combined with other services to deliver complex business functionality. As with other
- aspects of SOA governance, the governance body should identify the minimum set felt to be needed and
- 2824 rigorously enforce that that set be used where appropriate. The governance body takes care to expand
- 2825 and evolve the mandated standards in a predictable manner and with sufficient technical guidance that
- 2826 new services are able to coexist as much as possible with the old, and changes to standards do not
- 2827 cause major disruptions.

- Another area that may see increasing activity as SOA expands is additional regulation by governments and associated legal institutions. New laws may deal with transactions that are service based, possibly including taxes on the transactions. Disclosure laws may mandate certain elements of description so both
- the consumer and provider act in a predictable environment and are protected from ambiguity in intent or
- 2832 action. Such laws spawn rules and regulations that will influence the metrics collected for evaluation of compliance.

5.1.3.4 Considerations for SOA Governance

The Reference Architecture definition of a loosely coupled system is one in which the constraints on the interactions between components are minimal: sufficient to permit interoperation without additional constraints that may be an artifact of implementation technology. While governance experience for standalone systems provides useful guides, we must be careful not to apply constraints that would preclude the flexibility, agility, and adaptability we expect to realize from a SOA ecosystem.

One of the strengths of the SOA paradigm is it can make effective use of diversity rather than requiring monolithic solutions. Heterogeneous organizations can interact without requiring each conforms to uniform tools, representation, and processes. However, with this diversity comes the need to adequately define those elements necessary for consistent interaction among systems and participants, such as which communication protocol, what level of security, which vocabulary for payload content of messages. The solution is not always to lock down these choices but to standardize alternatives and standardize the representations through which an unambiguous identification of the alternative chosen can be conveyed. For example, the URI standard specifies the URI string, including what protocol is being used, what is the target of the message, and how parameters may be attached. It does not limit the available protocols, the semantics of the target address, or the parameters that can be transferred. Thus, as with our definition of loose coupling, it provides absolute constraints but minimizes which constraints it imposes.

There is not a one-size-fits-all governance but a need to understand the types of things governance is called upon to do in the context of the goals of the SOA paradigm. Some communities may initially desire and require very stringent governance policies and procedures while others see need for very little. Over time, best practices will evolve, resulting in some consensus on a sensible minimum and, except in extreme cases where it is demonstrated to be necessary, a loosening of strict governance toward the best practice mean.

A question of how much governance may center on how much time governance activities require versus how quickly is the system being governed expected to respond to changing conditions. For large single systems that take years to develop, the governance process could move slowly without having a serious negative impact. For example, if something takes two years to develop and the steps involved in governance take two months to navigate, then the governance can go along in parallel and may not have a significant impact on system response to changes. Situations where it takes as long to navigate governance requirements as it does to develop a response are examples where governance may need to be reevaluated as to whether it facilitates or inhibits the desired results. Thus, the speed at which services are expected to appear and evolve must be considered when deciding the processes for control. The added weight of governance should be appropriate for overall goals of the application domain and the service environment.

Governance, as with other aspects of any SOA implementation, should start small and be conceptualized in a way that keeps it flexible, scalable, and realistic. A set of useful guidelines would include:

- Do not hardwire things that will inevitably change. For example, develop a system that uses the representation of policies rather than code the policies into the implementations.
- Avoid setting up processes that demo well for three services without considering how they may
 work for 300. Similarly, consider whether the display of status and activity for a small number of
 services will also be effective for an operator in a crisis situation looking at dozens of services,
 each with numerous, sometimes overlapping and sometimes differing activities.
- Maintain consistency and realism. A service solution responding to a natural disaster cannot be expected to complete a 6-week review cycle but be effective in a matter of hours.

5.1.4 Architectural Implications of SOA Governance

28782879

2880

2881

2882

2883

2884

2885

2886

2887

2888 2889

2890 2891

2892

2893

2894

2895 2896

2897

2898

2899

2900

2901

2902 2903

2904

2905

2906

2907 2908

2909

2910

2911

2912

2913

2914

2915 2916

2917

2918

2919

2920

2921

2922

2923

2924

29252926

2927

2928

2929

The description of SOA governance indicates numerous architectural requirements on the SOA ecosystem:

- Governance is expressed through policies and assumes multiple use of focused policy modules that can be employed across many common circumstances. The following are thus **REQUIRED**:
 - descriptions to enable the policy modules to be visible, where the description SHOULD include a unique identifier for the policy as well as a sufficient, and preferably machine process-able, representation of the meaning of terms used to describe the policy, its functions, and its effects:
 - one or more discovery mechanisms that enable searching for policies that best meet the search criteria specified by a participant; where the discovery mechanism will have access to the individual policy descriptions, possibly through some repository mechanism:
 - accessible storage of policies and policy descriptions, so participants can access, examine, and use the policies as defined.
- Governance requires that the participants understand the intent of governance, the structures created to define and implement governance, and the processes to be followed to make governance operational. This REQUIRES:
 - an information collection site, such as a Web page or portal, where governance information is stored and from which the information is always available for access;
 - o a mechanism to inform participants of significant governance events, such as changes in policies, rules, or regulations;
 - o accessible storage of the specifics of Governance Processes;
 - SOA services to access automated implementations of the Governance Processes
- Governance policies are made operational through rules and regulations. This **REQUIRES**:
 - descriptions to enable the rules and regulations to be visible, where the description
 SHOULD include a unique identifier and a sufficient, and preferably a machine processable, representation of the meaning of terms used to describe the rules and regulations;
 - one or more discovery mechanisms that enable searching for rules and regulations that may apply to situations corresponding to the search criteria specified by a participant; where the discovery mechanism will have access to the individual descriptions of rules and regulations, possibly through some repository mechanism;
 - accessible storage of rules and regulations and their respective descriptions, so participants can understand and prepare for compliance, as defined.
 - o SOA services to access automated implementations of the Governance Processes.
- Governance implies management to define and enforce rules and regulations. Management is discussed more specifically in section 5.3, but in a parallel to governance, management REQUIRES:
 - o an information collection site, such as a Web page or portal, where management information is stored and from which the information is always available for access;
 - a mechanism to inform participants of significant management events, such as changes in rules or regulations;
 - o accessible storage of the specifics of processes followed by management.
- Governance relies on metrics to define and measure compliance. This REQUIRES:
 - the infrastructure monitoring and reporting information on SOA resources:
 - possible interface requirements to make accessible metrics information generated or most easily accessed by the service itself.

5.2 Security Model

Security is one aspect of confidence – the confidence in the integrity, reliability, and confidentiality of the system. In particular, security in a SOA ecosystem focuses on those aspects of assurance that involve the accidental or malicious intent of other people to damage, compromise trust, or hinder the availability of SOA-based systems to perform desired capability.

Security

2930

2932

2933

2934 2935

2936

2937

2938

2939

2940

2941

2951

2954

2955

2956

2957

2958

2959 2960

2961

2962

2963

2964

2973

The set of mechanisms for ensuring and enhancing **trust** and confidence in the **SOA ecosystem**.

Although many of the same principles apply equally to SOA as they do to other systems, implementing security for a SOA ecosystem is somewhat different than for other contexts. The distributed nature of SOA brings challenges related to the protection of resources against inappropriate access, and because SOA embraces the crossing of ownership boundaries, the security issues associated with the movement of data and access to functionality become more apparent in a SOA ecosystem.

From a people perspective, Any comprehensive security solution for a SOA-based system must take into account that people are effectively managing, maintaining, and utilizing the system appropriately. The roles and responsibilities of the users, and the relationships between them must also be explicitly understood and incorporated into a solution: any security assertions that may be associated with particular interactions originate in the people that are behind the interaction.

We analyze security in terms of the social structures that define the legitimate permissions, obligations and roles of people in relation to the system, and mechanisms that must be put into place to realize a secure system. The former are typically captured in a series of security policy statements; the latter in terms of security guards that ensure that policies are enforced.

How and when to apply these derived security policy mechanisms is directly associated with the assessment of the *threat model* and a *security response model*. The threat model identifies the kinds of threats that directly impact the messages, services, and/or the application of constraints. The response model is the proposed mitigation to those threats. Properly implemented, the result can be an acceptable level of risk to the safety and integrity within the SOA ecosystem.

5.2.1 Secure Interaction Concepts

We can characterize secure interactions in terms of key security concepts **[ISO/IEC 27002]**: confidentiality, integrity, authentication, authorization, non-repudiation, and availability. The confidentiality integrity authentication are secured in terms of key security concepts **[ISO/IEC 27002]**:

confidentiality, integrity, authentication, authorization, non-repudiation, and availability. The concepts for secure interactions are well -defined in several other standards and publications. The security concepts are therefore not explicitly defined here, but are discussed related to the SOA ecosystem perspective of the SOA-RAF.

Related to the security goals in this section, there may be significant security policy differences between participants in different ownership domains. It is therefore important that these security policies and security parameters are negotiated at the start of the relationship between systems of differing ownership domains, and also when policies change between these domains. As with other policy conflicts, this is not to say that every policy negotiation is a custom, point-to-point interaction. Rather, common mechanisms and policies should be well known and appropriately accessible so the negotiation can be efficient and lead to predictable conclusions. Unnecessary complexity does not lead to effective security.

5.2.1.1 Confidentiality

2965 Confidentiality is concerned with the protection of privacy of participants in their interactions.

Confidentiality refers to the assurance that unauthorized entities are not able to read messages or parts of messages that are transmitted, and is typically implemented by using encryption. Confidentiality has degrees: in a completely confidential exchange, third parties would not even be aware that a confidential exchange has occurred. In some cases, the identities of the participants may be known but the content of the exchange obscured. In other cases, only portions of sensitive data in the exchange are encrypted.

2971 Different ownership domains may have policies related to encryption mechanisms between consumers and providers, and such policies need to be negotiated and understood prior to any interaction.

5.2.1.2 Integrity

Integrity refers to the assurance that information has not been altered in transit, and is concerned with the protection of information that is exchanged – either from inadvertent or intentional corruption. Section 5.2.4 describes common computing techniques for providing both confidentiality and integrity during message exchanges.

5.2.1.3 Authentication

 Authentication is concerned with adequately identifying actors in a potential interaction or joint action. Various mechanisms and protocols can be used to achieve this goal. A combination of **identifiers** (as discussed in section 3.2.4.1) and other attributes of an actor is typically used to achieve this. The set of attribute values that claim to identify a specific actor are matched against the set of reference values expected for that actor and that are maintained by some trusted authority. If the comparison results in a sufficient match, authentication has been achieved. Which specific set of attributes is considered an adequate basis for comparison will be context-dependent and specifying such sets is not within the scope of the SOA-RAF.

In addition to the concern of adequately identifying each actor involved in the interaction, there may also be a need to provide authentication information related to the subject that initiated an interaction involving the combination of intermediary actors in a service orchestration scenario. In such a case, consumers and services work *on behalf of* the initiator of the interaction, and there may need to be mechanisms in place to identify the interaction initiator. This concern is covered later in section 5.2.5.

Authentication merely provides an assertion that an actor is the person or agent that it claims to be. Of itself, it does not provide a 'green light' to proceed with the interaction – this is rather the concern of **authorization**, covered below.

5.2.1.4 Authorization

Authorization concerns the legitimacy of the interaction, providing assurance that the actors have permission to participate in the interaction. Authorization refers to the means by which a stakeholder may be assured that the information and actions that are exchanged are either explicitly or implicitly approved.

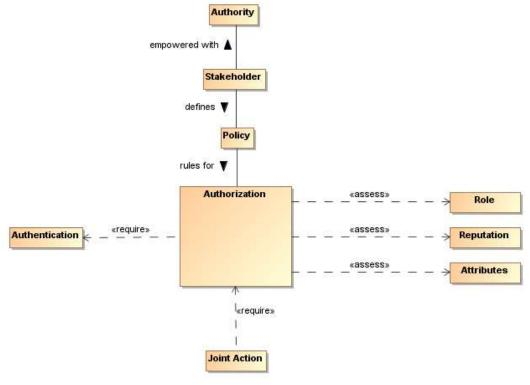


Figure 41 - Authorization

The role of access control policy for security is to permit stakeholders to express their choices. In *Figure 41*, such a policy is a written constraint and the role, reputation, and attribute assertions of actors are evaluated according to the constraints in the authorization policy. A combination of security mechanisms and their control via explicit policies can form the basis of an authorization solution.

The roles and attributes which provide a participant's credentials are expanded to include reputation. Reputation often helps determine willingness to interact; for example, reviews of a service provider will

- influence the decision to interact with the service provider. The roles, reputation, and attributes are represented as assertions measured by authorization decision points.
- **5.2.1.5 Non-repudiation**
- 3010 Non-repudiation concerns the accountability of participants. To foster trust in the performance of a system
- 3011 used to conduct shared activities, it is important that the participants are not able to later deny their
- 3012 actions: to repudiate them. Non-repudiation refers to the means by which a participant may not, at a later
- 3013 time, successfully deny having participated in the interaction or having performed the actions as reported
- 3014 by other participants.
- 3015 **5.2.1.6 Availability**
- 3016 Availability concerns the ability of systems to use and offer the services for which they were designed. An
- 3017 example of threats against availability is a Denial Of Service (DoS) attack in which attackers attempt to
- 3018 prevent legitimate access to service or set of services by flooding them with bogus requests. As
- 3019 functionality is distributed into services in a SOA ecosystem, availability protection is paramount.
- 3020 5.2.2 Where SOA Security is Different
- 3021 The distributed nature of the SOA ecosystem brings challenges related to the protection of resources
- 3022 against inappropriate access, and because the SOA paradigm embraces the crossing of ownership
- 3023 boundaries, providing security in such an environment provides unique challenges. The evolution of
- 3024 sharing information within a SOA ecosystem requires the flexibility to dynamically secure computing
- interactions where the owning social groups, roles, and authority are constantly changing as described in
- 3026 section 5.1.3.1.
- 3027 Standards for security, as is the case with all aspects of SOA implementation and use, play a large role in
- 3028 flexible security on a global scale. SOA security may also involve greater auditing and reporting to adhere
- 3029 to regulatory compliance established by governance structures.
- 3030 5.2.3 Security Threats
- 3031 There are a number of ways in which an attacker may attempt to compromise the security within a SOA
- ecosystem, primarily as attacks on the security concerns listed in section 5.2.1. The two primary sources
- 3033 of attack are (1) third parties attempting to subvert interactions between legitimate participants; and (2)
- entities that are participating but attempting to subvert other participants.
- 3035 In a SOA ecosystem where there may be multiple ownership boundaries and trust boundaries, it is
- important to understand these threats and protections that must be effective. Each technology choice in
- 3037 the realization of a SOA-based system can potentially have many threats to consider. Although these
- threats are not unique to SOA and can be mitigated by applying cryptographic techniques (digital
- 3039 signatures, encryption, and various cryptographic protocols) and security technologies, it is important that
- such threats are understood in order to provide solutions for thwarting such attacks and minimizing risk.
- 3041 **5.2.3.1 Message alteration**
- 3042 If an attacker is able to modify the content (or even the order) of messages that are exchanged without
- 3043 the legitimate participants being aware of it then the attacker has successfully compromised the security
- 3044 of the system. In effect, the participants may unwittingly serve the needs of the attacker rather than their
- own. Cryptographic mechanisms (hash codes, digital signatures, and cryptographic protocols) can be
- 3046 used as a protection mechanism against alteration.
- 3047 **5.2.3.2 Message interception**
- 3048 If an attacker is able to intercept and understand messages exchanged between participants, then the
- 3049 attacker may be able to gain advantage. Cryptographic protocols can be used as a protection against
- 3050 interception.

5.2.3.3 Man in the middle

- In a man-in-the-middle attack, the legitimate participants believe that they are interacting with each other;
- but are in fact interacting with an attacker. The attacker attempts to convince each participant that he is
- 3054 their correspondent; whereas in fact he is not.
- 3055 In a successful man-in-the-middle attack, legitimate participants do not have an accurate understanding
- 3056 of the state of the other participants. The attacker can use this to subvert the intentions of the participants.
- 3057 **5.2.3.4 Spoofing**

3051

- 3058 In a spoofing attack, the attacker convinces a participant that he is another party.
- 3059 5.2.3.5 Denial of service attack
- 3060 A Denial of Service (DoS) attack is an attack on the availability and performance of a service or set of
- 3061 services. In a DoS attack, the attacker attempts to prevent legitimate users from making use of the
- 3062 service. A DoS attack is easy to mount and can cause considerable harm by preventing legitimate
- interactions in a SOA ecosystem, or by slowing them down enough, the attacker may be able to
- 3064 simultaneously prevent legitimate access to a service and to attack the service by another means. One of
- 3065 the features of a DoS attack is that it does not require valid interactions to be effective: responding to
- 3066 invalid messages also takes resources and that may be sufficient to cripple the target. A variation of the
- 3067 DoS attack is the Distributed Denial of Service (DDoS) attack, where an attacker uses multiple agents to
- 3068 the attack the target.
- 3069 **5.2.3.6 Replay attack**
- 3070 In a replay attack, the attacker captures the message traffic during a legitimate interaction and then
- 3071 replays part of it to the target. The target is persuaded that an interaction similar to the previous one is
- 3072 being repeated and it responds as though it were a legitimate interaction.
- 3073 **5.2.3.7 False repudiation**
- 3074 In false repudiation, a user completes a normal interaction and then later attempts to deny that the
- 3075 interaction occurred.
- 3076 **5.2.4 Security Responses**
- 3077 Security goals are never absolute: it is not possible to guarantee 100% confidentiality, non-repudiation,
- 3078 etc. However, a well-designed and implemented security response model can reduce security risk to
- 3079 acceptable levels. For example, using a well-designed cipher to encrypt messages may make the cost of
- 3080 breaking communications so great and so lengthy that the information obtained is valueless.
- Performing threat assessments, devising mitigation strategies, and determining acceptable levels of risk
- are the foundation for an effective process to mitigating threats in a cost-effective way. 10 Architectural

soa-ra-v1.0-csprd03 Standards Track Work Product

¹⁰ In practice, there are perceptions of security from all participants regardless of ownership boundaries. Satisfying security policy often requires asserting sensitive information about the message initiator. The perceptions of this participant about information privacy may be more important than actual security enforcement within the SOA ecosystem for this stakeholder.

choices, as well as choices in hardware and software to realize a SOA implementation will be used as the basis for threat assessments and mitigation strategies.

5.2.4.1 Privacy Enforcement

- The most efficient mechanism to assure confidentiality is the encryption of information. Encryption is particularly important when messages must cross trust boundaries; especially over the Internet. Note that encryption need not be limited to the content of messages: it is possible to obscure even the existence of messages themselves through encryption and 'white noise' generation in the communications channel.
- The specifics of encryption are beyond the scope of this Reference Architecture Framework. However, we are concerned about how the connection between privacy-related policies and their enforcement is made.
- Service contracts may express confidentiality security policies and the cryptographic mechanisms required (e.g. ciphers, cryptographic protocols). Between ownership boundaries, there may also be similar security policies that define requirements for privacy between them. Between such boundaries, there may be a Policy Enforcement Point (PEP) for enforcing such requirements which may, for example, automatically encrypt messages as they leave a trust boundary; or perhaps simply ensuring that such

messages are suitably encrypted in such a way as to comply with the policy.

5.2.4.2 Integrity Protection

- To protect against message tampering or inadvertent message alteration, messages may be accompanied by the digital signature of the hash code of a message. Any alteration of the message or signature would result in a failed signature validation, indicating an integrity compromise. Digital signatures therefore provide a mechanism for integrity protection.
- A digital signature also provides non-repudiation, which is an assurance of proof that a subject signed a message. Utilizing a digital signature algorithm based on public key cryptography, a digital signature cryptographically binds the signer of the message to its contents, ensuring that the signer cannot successfully deny sending the message.
- The use of a Public Key Infrastructure (PKI) provides the support and infrastructure for digital signature capabilities, and there may also be security policies related to digital signatures between organizational boundaries, as well as trust relationships between multiple Certificate Authorities (CAs) across the
- 3110 boundaries.

3085

3098

3111

3116

3117

3118

3119

3120

3121

3123

5.2.4.3 Message Replay Protection

- To protect against replay attacks, messages may also contain information that can be used to detect replayed messages. A common approach involves the use of a message ID, a timestamp, and the message's intended destination, signed along with the message itself. A message recipient may be able to thwart a message replay attack by
 - checking to ensure that it has previously not processed the message ID
 - validating that the timestamp is within a certain time threshold to ensure message freshness
 - ensuring that the recipient is indeed the intended destination
 - validating the digital signature, which provides non-repudiation of the message sender and checks the integrity of the message ID, timestamp, the destination, and the message itself, proving that none of the information was altered
- 3122 Cryptographic protocols between participants can also be used to thwart replay attacks.

5.2.4.4 Auditing and Logging

- False repudiation involves a participant denying that it authorized a previous interaction. In addition to the
- 3125 use of digital signatures, an effective strategy for responding to such a denial involves logging of
- interactions and the ability to audit the resulting logs. The more detailed and comprehensive an audit trail
- is, the less likely it is that a false repudiation would be successful.

- 3128 Given the distributed nature of the SOA ecosystem, one challenge revolves around the location of the
- 3129 audit logs of services. It would be very difficult, for example, to do cross-log analysis of services that write
- 3130 logs to their own file system. For this reason, a common approach revolves around the use of auditing
- 3131 services, where services may stream auditing information to a common auditing component which can
- 3132 then be used to provide interaction analysis and a common view.

5.2.4.5 Graduated engagement

3133

3144

3145

- 3134 Although many DoS attacks can typically be thwarted by intrusion detection systems, they are sometimes
- 3135 difficult to detect because requests to services seem to be legitimate. It is therefore prudent to be careful
- 3136 in the use of resources when responding to requests. If a known consumer tries to interact via a public
- interface that is not specified in the service contract, a service is not obliged to notice such an interaction
- 3138 request. In order to avoid vulnerability to DoS attacks, a service provider should be careful not to commit
- 3139 resources beyond those implied by the current state of interactions; this permits a graduation in
- 3140 commitment by the service provider that mirrors any commitment on the part of service consumers and
- attackers alike. A successful approach, however, cannot be implemented at the service-level alone it
- 3142 involves a defense-in-depth strategy, coupling the use of intrusion detection systems, routers, firewalls,
- and providing the protections discussed in this section.

5.2.5 Access Control

5.2.5.1 Conveying Authentication and Authorization Information

- When an actor initiates an interaction with a service, that service may call other services or be part of a
- 3147 chain of service interactions as it carries out its functionality. Any service provider is aware of the
- 3148 immediate service consumer but, in some cases, for example, to provide proper access control to its data,
- 3149 a service provider may want information on who besides the immediate consumer is expected to see the
- 3150 data that is being requested. A significant question is whether trust of the immediate consumer should
- 3151 include trust that the immediate consumer will ensure proper data handling by its immediate consumer
- and back through any chain of service interactions. If this is not sufficient, conveying authentication and
- 3153 authorization information becomes a necessity, and the challenge becomes one of creating a conveyance
- process that gives more assurance than merely trust of the immediate consumer. This is a challenge both
- 3155 within and between ownership domains.
- 3156 The security concerns related to conveying authentication and authorization information throughout
- 3157 intermediaries introduce significant complexity. Although an actor may directly authenticate to a service
- 3158 provider, that service provider may interact with other service providers in order to carry out its
- 3159 functionality, possibly without the knowledge of the initiator. There may therefore be privacy and
- 3160 confidentiality concerns related to conveying security information about the initiating actor. There may
- 3161 also be issues related to authorization, in that the initiating actor may need to explicitly delegate consent
- 3162 for intermediate services to act on the initiator's behalf.
- 3163 The following sections cover two approaches for conveying authentication and authorization information
- in a SOA ecosystem. These approaches involves conveying sufficient attributes, as discussed in section
- 3165 5.2.1.3, which may be a single unique identifier or a set of identifiers that can be used in access control
- 3166 decisions.

3170

- 3167 In the first approach, the service consumer creates and passes an assertion about the initiating actor. In
- 3168 the second approach, a service is trusted to issue assertions about subjects. Each has specific
- 3169 implications for a SOA ecosystem.

5.2.5.1.1 Sender-Vouches Approaches

- 3171 In a "sender vouches" approach, a service consumer creates an assertion, vouching for certain security
- 3172 information about the initiator of the interaction, and possible about other actors in a series (chain) of
- 3173 service interactions. This assertion contains sufficient attributes that can be used in access control
- 3174 decisions, and is sent, or propagated, to the service provider. Trust of such an assertion is therefore
- 3175 based on the provider's trust of the consumer, and also there needs to be an understanding of such

assertions between ownership boundaries. In a SOA ecosystem, such trust must be established at the beginning of each relationship.

When such assertions are reused in service orchestration scenarios beyond the initial consumer-provider interaction, there can be significant security risks¹¹.

- Trust of Message Senders. Because the trust of the assertion is based on the trust of the message senders, the more intermediaries there are, trust can degrade as the distance between the initiator and the service being called becomes greater. Trust may, therefore, be dependent on the trust of every sender in the chain to properly pass the claim.
- Risk of Vulnerabilities in Intermediaries. Because the trust of the assertion relies on the trust of
 each participant in the interaction, a risk is that intermediary services may become compromised
 and may inaccurately send false claims. Depending on the exact messaging syntax, an
 intermediary service could potentially manipulate the assertion or substitute another assertion.
 There could also be impersonation of the intermediary services, affecting the reliability of the
 interaction.

Approaches for mitigating risks in sender-vouches approaches involve a careful combination of SOA security governance, limiting the re-use of assertions beyond a certain number of points, establishing conditions of use for propagated assertions, keeping track of the history of the assertion in the interaction, and the use of digital signatures by an asserting party.

Between ownership domains, such an approach is even more challenging, as different ownership domains may recognize different authentication authorities and may not recognize identities from other organizations. Security policies that relate to the conveying of security information across boundaries must occur at the start of the relationship, with many solutions involving reciprocity of trust between authentication and authorization authorities from each domain.

5.2.5.1.2 Token Service-based Approaches

This approach revolves around use of a *token service* or a set of token services trusted to vouch for security information about authenticated actors in the interaction. In this approach, a token service issues a token which is an assertion that contains sufficient attributes that can be used in access control decisions. The service consumer passes this token, along with a request, to a service provider.

After the original consumer passes the issued token to the service, the recipient service later acting as a consumer may then choose to propagate the token to other service providers. Much like the risks associated with the reuse of assertions in sender-vouches approaches, there are risks associated with the reuse of tokens issued by the token service beyond the initial consumer-provider interaction. Most token service protocols and specifications, therefore, provide the capability for "refreshing" tokens for reuse in such situations. In this case, each actor retrieving a token may request that the token service issue a "refresh token" that can be propagated for a subsequent service interaction. Utilizing refresh tokens removes the risks associated with reuse.

This approach differs from the sender-vouches model in that trust of the token is not based on the message sender, but is based on the trust of the token service that issued it. In interactions between ownership domains, the establishment of the trust of the token services must be agreed to at the start of the relationship, and there must be an understanding of the policies associated with processing the tokens. To facilitate this, token services in one domain can often be used to "translate" tokens from other domains, issuing new tokens that are understood by services and consumers in its domain.

¹¹ Such risks and others are documented in **[SMITH]**

- 3218 Unlike sender-vouches approaches, the token service approach revolves around a trusted token service
- 3219 or a set of trusted token services, and there may be architectural implications related to performance and
- 3220 availability. It is therefore advised that solutions that provide elastic scalability be used to ensure that
- 3221 token services are readily available to respond to requests.

3222 5.2.5.2 Access Control Approaches

- 3223 Access control revolves around security policy. If access control policy can be discovered and processed,
- and if authorization credentials of actors can be retrieved, access control can be successfully enforced.
- 3225 Architectural flexibility for authorization is achieved by logically separating duties into Policy Decision
- 3226 Points (PDPs) and Policy Enforcement Points (PEPs). A PDP is the point at which access control
- 3227 decisions are made, based on an expressed access control policy and an actor's authorization
- 3228 credentials. The enforcement of the decision is delegated to a PEP. Some standards, such as XACML
- 3229 (the eXtensible Access Control Markup Language), decompose the policy model further into Policy
- 3230 Administration Points (PAPs) that create policy and the Policy Information Points (PIPs) that guery
- 3231 attributes for actors requesting access to resources. There are many strategies for how PDPs and PEPs
- 3232 can work together, each with architectural implications that have an impact on security, performance, and
- 3233 scalability.
- 3234 As access control policy may vary between ownership domains, the negotiation of access control policies
- 3235 between such domains must occur at the start of the relationship, regardless of the underlying
- 3236 architectural approaches.
- 3237 Different security services implementations may dictate different architectural approaches and have
- 3238 different implications. This section provides a brief overview of such approaches.

3239 5.2.5.2.1 Centralized Access Control Approaches

- 3240 A centralized approach uses a policy server (or a set of policy servers) to act as a PDP, and utilizes the
- 3241 current access control policy to make an access control decision for an actor requesting access to a
- 3242 resource. A positive aspect of this approach can be information hiding because services may not need to
- 3243 know the authorization credentials of the actor or the specific policy being enforced. The centralized
- 3244 model protects that information in cases where this information may be sensitive or confidential. Another
- 3245 positive aspect of this approach is that the policy services can provide access control decisions
- 3246 consistently, and any change to access control policy can be changed in one place.
- However, negative aspects of this model are those common with any type of centralized architecture,
- 3248 including performance and availability. Given performance, availability, and scalability concerns, any
- 3249 centralized solution should be coupled with alternative approaches for greater flexibility.

5.2.5.2.2 Decentralized Access Control Approaches

- In a decentralized approach, the service consumer propagates a token related to its identity (and possibly
- other identities in a service chain), and this is assessed by a "local" PDP and PEP. The service PDP
- 3253 refers to locally expressed policy, and therefore, its PDP can inspect the policy and the security
- 3254 credentials propagated in order to make an access control decision. If only identity information about the
- 3255 initiator is propagated into the service, the service may retrieve additional authorization credentials from
- 3256 an Attribute Service lookup based on the identity.
- 3257 The decentralized model alleviates the performance concerns of the purely central model, as it does not
- require access to a set of centralized servers used to make access control decisions. Because the policy
- 3259 is locally expressed, the service may enforce its own policy, expressed in its service contract with service
- 3260 consumers.

3250

- 3261 There are two potential concerns with this model. One concern is that there is no information hiding. If an
- 3262 assertion about the initiator is propagated into the service, the service may need security credentials of
- 3263 the consumer in order to execute access control policy, and these credentials may be sensitive or
- 3264 confidential. A second concern revolves around access control policy management. As this decentralized
- model is based on making "local" (not centralized) access control decisions at the service level, there is a
- 3266 possibility that

3267

Access control policies may not be consistently enforced throughout the SOA ecosystem

• Changing organizational access control policies require policy changes throughout the SOA ecosystem (vs. in a central location) and may be therefore difficult to immediately enforce.

Therefore, there is a danger that access control policies may be out-of-date and inconsistent.

It is therefore prudent that in using such an approach, that these concerns be addressed.

5.2.5.2.3 Hybrid Access Control Approaches

3272

3273

3274

3275

3276

3277

3278 3279

3280

3281 3282

3283

3284

3285

3286

3287 3288

3289

3290

3291

3292 3293

3294

3295

3296

3297

3298 3299

3300 3301

3302

3303

3304

3305

3308

3309

3310

3311 3312

3313 3314 A purely centralized approach has significant weaknesses related to performance, availability, and scalability; a purely decentralized approach does not support a requirement to have centralized control of access control policy. In response, hybrid approaches have emerged to provide a "happy medium" between local control of policy (where services express all policy) and central control of policy (where a central policy server expresses all policy). In hybrid models, each service can both express local policy and leverage global organizational policy (which can be periodically downloaded or syndicated to the local services) in order to make decisions. The balance between the models will depend on the context in which the hybrid is applied.

5.2.6 Architectural Implications of SOA Security

Providing SOA security in an ecosystem of governed services has the following implications on the policy support and the distributed nature of mechanisms used to assure SOA security:

- Security expressed through security messaging policies SHOULD follow the same architectural
 implications as described in Section 4.4.3 for policies and contracts architectural implications.
- Security policies MUST have mechanisms to support security description administration, storage, and distribution.
- Service descriptions **SHOULD** include a sufficiently rich meta-structure to unambiguously indicate which security policies are required and where policy options are possible.
- The mechanisms that make-up the execution context in secure SOA-based systems SHOULD:
 - o provide protection of the confidentiality and integrity of message exchanges;
 - be distributed so as to provide available policy-based identification, authentication, and authorization;
 - o ensure service availability to consumers;
 - be able to scale to support security for a growing ecosystem of services;
 - o be able to support security between different communication means or channels;
 - have a framework for resolving conflicts between security policies.
- Common security services SHOULD include the ability for:
 - authentication and establishing/validating credentials
 - o retrieval of authorization credentials (attribute services);
 - o enforcing access control policies;
 - intrusion detection and prevention;
 - o auditing and logging interactions and security violations.

5.3 Management Model

5.3.1 Management

Management is a process of controlling resources in accordance with the policies and principles defined by Governance.

There are three separate but linked domains of interest within the management of a SOA ecosystem:

- 1. the management and support of the resources that are involved in any complex structures of which SOA ecosystems are excellent examples;
- 2. the promulgation and enforcement of the policies and service contracts agreed to by the stakeholders in the SOA ecosystem;
- 3. the management of the relationships of the participants both to each other and to the services that they use and offer.

There are many artifacts related to management. Historically, systems management capabilities have been organized by the FCAPS functions (based on ITU-T Rec. M.3400 (02/2000), *TMN Management Functions*):

fault management,

- configuration management,
- · account management,
- performance and security management.

The primary task of the functional groups is to concentrate on maintaining systems in a trusted, active, and accessible state.

In the context of the SOA ecosystem, we see many possible resources that may require management such as services, service descriptions, service contracts, policies, roles, relationships, security, people and systems that implement services and infrastructure elements. In addition, given the ecosystem nature, it is also potentially necessary to manage the business relationships between participants.

Successful operation of a SOA ecosystem requires trust among the stakeholders and between them and the SOA-based system elements. In contrast, regular systems in technology are not necessarily operated or used in an environment requiring trust before the stakeholders make use of the system. Indeed, many of these systems exist in hierarchical management structures, within which use may be mandated by legal requirement, executive decision, or good business practice in furthering the business' strategy. The pre-condition of trust in the SOA ecosystem is rooted both in the principles of service orientation and in the distributed, authoritative ownership of independent services. Even for hierarchical management structures applied to a SOA ecosystem, the service in use should have a contractual basis rather than solely being mandated.

Trust may be established through agreements/contracts, policies, or implicitly through observation of repeated interactions with others. Explicit trust is usually accompanied by formalized documents suitable for management. Implicit trust adds fragility to the management of a SOA ecosystem because failure to maintain consistent and predictable interactions will undermine the trust between participants and within the ecosystem as a whole.

Management in a SOA ecosystem is thus concerned with management taking actions that will establish the condition of trust that must be present before engaging in service interactions. These concerns should largely be handled within the governance of the ecosystem. The policies, agreements, and practices defined through governance provide the boundaries within which management operates and for which management must provide enforcement and feedback. However, governance alone cannot foresee all circumstances but must offer sufficient guidance where agreement between all stakeholders cannot be reached. Management in these cases must be flexible and adaptable to handle unanticipated conditions without unnecessarily breaking trust relationships.

Service management is the process – manual, automated, or a combination – of proactively monitoring and controlling the behavior of a service or a set of services. Service management operates under constraints attributed to the business and social context. Specific policies may be used to govern cross-boundary relationships. Managing solutions based on such policies (and that may be used across ownership boundaries) raises issues that are not typically present when managing a service within a single ownership domain. Care is therefore required in managing a service when the owner of the service, the provider of the service, the host of the service and mediators to the service may all belong to different stakeholders.

Cross-boundary service management takes place in, at least, the following situations:

- using combinations of services that belong to different ownership domains
- using of services that mediate between ownership domains
- sharing monitoring and reporting means and results.

These situations are particularly important in ecosystems that are highly decentralized, in which the participants interact as peers as well as in the 'master-servant' mode.

The management model shown in *Figure 42* conveys how the SOA paradigm applies to managing services. Services management operates via service metadata, such as properties associated with service lifecycles and with service use, which are typically collected in or accessed through the service description.

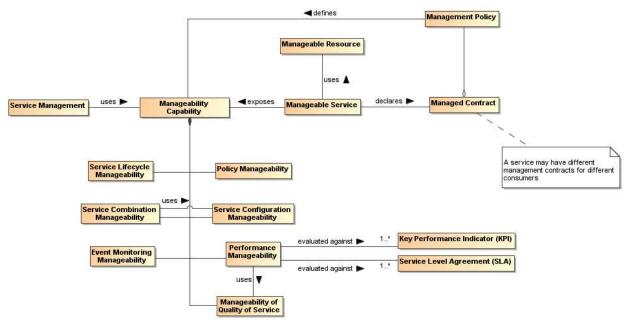


Figure 42 - Management model in SOA ecosystem

The service metadata of interest is that set of service properties that is manageable. These manageability properties are generally identifiable for any service consumed or supplied within the ecosystem. The necessary existence of these properties within the SOA ecosystem motivates the following definitions:

Manageability

A capability that allows a **resource** to be controlled, monitored, and reported on with respect to some properties.

Manageability property

A property used in the **manageability** of a **resource**. The fundamental unit of management in systems management.

Note that manageability is not necessarily a part of the managed entities themselves and are generally considered to be external to the managed entities.

Each resource may be managed through a number of aspects of management, and the resources may be grouped based on similar aspects. For example, resources may be grouped according to the aspect referred to as 'Configuration Manageability' for the collection of services. Some resources may not be managed under a particular capability if there are no manageability aspects with a clear meaning or use. As an example, all resources within a SOA ecosystem have a lifecycle that is meaningful within the ecosystem. Thus, all resources are manageable under Lifecycle Manageability. In contrast, not all resources report or handle events. Thus, Event Manageability is only concerned with those resources for which events are meaningful.

Life-cycle Manageability of a service typically refers to how the service is created, how it is retired and how service versions must be managed. This manageability is a feature of the SOA ecosystem because the service cannot manage its own life cycle. Related properties may include the necessary state of the ecosystem for the creation and retirement of the service and the state of the ecosystem following the retirement of the service. The SOA ecosystem distinguishes between service composition and service aggregation: retiring of service composition leads to retiring of all services comprising the composition while retiring of service aggregation assumes that comprising services have their own life-cycle and can be used in another aggregation.

Another important consideration is that services may have resource requirements, such as concurrent connectivity to a data source, which must be established at various points in the services' life cycles.

- However, actual providers of these resources may not be known at the time of the service creation and, thus, have to be managed at service run-time.
- Combination Manageability of a service addresses management of service characteristics that allow for creating and changing combinations in which the service participates or that the service combines itself.
- 3404 Known models of such combinations are aggregations and compositions. Examples of patterns of
- 3405 combinations are choreography and orchestration. In cases of business collaboration, combination of
- 3406 services appears as cooperation of services. Combination Manageability drives implementation of the
- 3407 Service Composability Principle of service orientation.
- 3408 Service combination manageability resonates with the methodology of process management.
- Combination Manageability may be applied at different phases of service creation and execution and, in
- 3410 some cases, can utilize Configuration Manageability.
- 3411 Service combinations typically contribute the most in delivering business values to the stakeholders.
- 3412 Managing service combinations is the one of the most important tasks and features of the SOA
- 3413 ecosystem.
- 3414 Configuration Manageability of a service allows managing the identity of and the interactions among
- internal elements of the service, for example, a use of data encryption for internal inter-component
- communication in particular deployment conditions. Also, Configuration Manageability correlates with the
- 3417 management of service versions and configuration of the deployment of new services into the ecosystem.
- 3418 Configuration Management differs from the Combination Manageability in the scope and scale of
- 3419 manageability, and addresses lower level concerns than the architectural combination of services.
- 3420 **Event Monitoring Manageability** allows managing the categories of events of interest related to services
- and reporting recognized events to the interested stakeholders. Such events may be the ones that trigger
- 3422 service invocations as well as execution of particular functionality provided by the service. For example,
- 3423 an execution of a set of financial market risk services, which implements choreography pattern, may be
- 3424 started if certain financial event occurs in a stock exchange.
- 3425 Event Monitoring Manageability is a key lower-level manageability aspect, in which the service provider
- 3426 and associated stakeholders are interested. Monitored events may be internal or external to the SOA
- ecosystem. For example, a disaster in the oil industry, which is outside the SOA ecosystem of the Insurer,
- 3428 can trigger the service's functionality that is responsible for immediate or constant monitoring of oil prices
- in the oil trading exchanges and, respectively, modify the premium paid by the insured oil companies.
- 3430 **Performance Manageability** of a service allows controlling the service results, shared and sharable real
- 3431 world effects against the business goals and objectives of the service. This manageability assumes
- 3432 monitoring of the business performance as well as the management of this monitoring itself. Performance
- 3433 Manageability includes business and technical performance manageability through a performance criteria
- set, such as business key performance indicators (KPI) and service-level agreements (SLA).
- 3435 The performance business- and technical-level characteristics of the service should be known from the
- 3436 service contract. The service provider and consumer must be able to monitor and measure these
- 3437 characteristics or be informed about the results measured by a third party. An example of such monitoring
- 3438 would be when the comparison of service performance results against an SLA is not satisfactory to the
- consumer, and as a consequence, the consumer may replace the service by a service from a competitor.
- Performance Manageability is the instrument for providing compliance of the service with its service
- 3441 contracts. Performance Manageability utilizes Manageability of Quality of Service.
- 3442 **Manageability of Quality of Service** deals with management of service non-functional characteristics
- that may be of significant value to the service consumers and other stakeholders in the SOA ecosystem.
- 3444 A classic example- of this is managing bandwidth offerings associated with a service.
- Manageability of quality of service assumes that the properties associated with service qualities are
- monitored during the service execution. Results of monitoring may be compared against an SLA or a KPI,
- 3447 which results in the continuous validation of how the service contract is preserved by the service provider.
- 3448 **Policy Manageability** allows additions, changes and replacements of the policies associated with a
- 3449 resource in the SOA ecosystem. The ability to manage those policies (such as promulgating policies,
- 3450 retiring policies and ensuring that policy decision points and enforcement points are current) enables the
- 3451 ecosystem to apply policies and evaluate the results.

The ability to manage, i.e. use a particular manageability, requires policies from governance to be translated into detailed rules and regulations which are measured and monitored providing corresponding feedback for enforcement. At the same time, the execution of a management capability must adhere to certain policies governing the management itself. For example, a management has to enforce and control policies of compliance with particular industry regulation while the management is obliged by another policy to report on the compliance status periodically.

Management of SOA ecosystem recognizes the manageability challenge and requires manageability properties to be considered for all aforementioned manageability cases. In the following subsections, we describe how these properties are used in the management as well as some relationships between management and other components of SOA ecosystem.

5.3.2 Management Means and Relationships

A minimal set of management issues for the SOA ecosystem is shown in *Figure 43* and elaborated in the following sections.

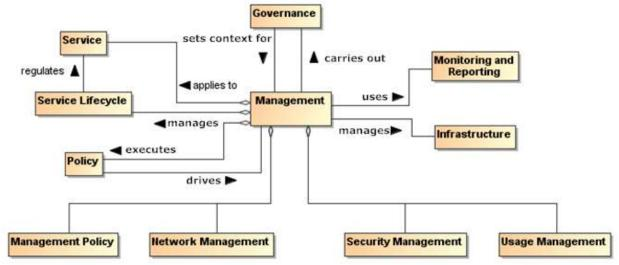


Figure 43 - Management Means and Relationships in a SOA ecosystem

5.3.2.1 Management Policy

The management of resources within the SOA ecosystem may be governed by management policies. In a deployed SOA-based solution, it may well be that different aspects of the management of a given service are managed by different management services. For example, the life-cycle management of services often involves managing service versions. Managing quality of service is often very specific to the service itself; for example, quality of service attributes for a video streaming service are quite different to those for a banking system.

5.3.2.2 Network Management

Network management deals with the maintenance and administration of large scale physical networks such as computer networks and telecommunication networks. Specifics of the networks may affect service interactions from performance and operational perspectives.

Network and related system management execute a set of functions required for controlling, planning, deploying, coordinating, and monitoring the distributed services in the SOA ecosystem. However, while recognizing their importance, the specifics of systems management or network management are out of scope for this Reference Architecture Foundation.

5.3.2.3 Security Management

Security Management includes identification of roles, permissions, access rights, and policy attributes defining security boundaries and events that may trigger a security response.

Security management within a SOA ecosystem is essential to maintaining the trust relationships between participants residing in different ownership domains. Security management must consider not just the internal properties related to interactions between participants but ecosystem properties that preserve the integrity of the ecosystem from external threats.

5.3.2.4 Usage Management

3489 3490

3491

3492

3493

3494

3495

3496

3497

3498

3499 3500

3501

3502 3503

3504

3505

3506

3507

3508

3509

3510

3520

3521

3527

3531

Usage Management is concerned with how resources are used, including:

- how the resource is accessed, who is using the resource, and the state of the resource (access properties);
- controlling or shaping demand for resources to optimize the overall operation of the ecosystem (demand properties);
- assigning costs to the use of resources and distributing those cost assignments to the participants in an appropriate manner (financial properties).

5.3.3 Management and Governance

The primary role of governance in the context of a SOA ecosystem is to foster an atmosphere of predictability, trust, and efficiency, and it accomplishes this by allowing the stakeholders to negotiate and set the key policies that govern the running of the SOA-based solution. Recall that in an ecosystem perspective, the goal of governance is less to have complete fine-grained control but more to enable the individual participants to work together.

Policies for a SOA ecosystem will tend to focus on the rules of engagement between participants; for example, what kinds of interactions are permissible, how disputes are resolved, etc. While governance may primarily focus on setting policies, management will focus on the realization and enforcement of policies. Effective management in the SOA ecosystem requires an ability for governance to understand the consequences of its policies, guidelines, and principles, and to adjust those as needed when inconsistencies or ambiguity become evident from the operation of the management functions. This understanding and adjustment must be facilitated by the results of management and so the mechanisms for providing feedback from management into governance must exist.

3511 3512 Governance operates via specialized activities and, thus, should be managed itself, Governance policies 3513 are included in the Governance Framework and Processes, and driven by the enterprise business model, 3514 business objectives and strategies. Where corporate management policies exist, these are usually guided 3515 and directed by the corporate executives. In peer relationships, governance policies are set by either an external entity and accepted by the peers or by the peers themselves. This creates the appropriate 3516 3517 authoritative level for the policies used for the management of the Governance Framework and 3518 Processes. Management to operationalize governance controls the life-cycle of the governing policies, 3519 including procedures and processes, for modifying the Governance Framework and Processes.

5.3.4 Management and Contracts

5.3.4.1 Management for Contracts and Policies

As we noted above, management can often be viewed as the application of contracts and individual policies to ensure the smooth running of the SOA ecosystem. Policies and service contracts specify the service characteristics that have to be monitored, analyzed and managed. These also play an important role as the guiding constraints for management, as well as being artifacts (e.g., policy and contractual documents) that also need to be managed.

5.3.4.2 Contracts

- As described in sections *Participation in a SOA Ecosystem* view and *Realization of a SOA Ecosystem* view, there are several types of contractual information in the SOA ecosystem. From the management perspective, three basic types of the contractual information relate to:
 - relationship between service provider and consumer;
- communication with the service:

3534

3536

3537

3538 3539 3540

3562

3565

3563

3564

3566 soa-ra-v1.0-csprd03

control of the quality of the service execution.

When a consumer prepares to interact with a service, the consumer and the service provider must come to an agreement on the service features and characteristics that will be provided by the service and made available to the consumer. This agreement is known as a service contract.

Service Contract

An implicit or explicit documented agreement between the service consumer and service provider about the use of the service based on

- the commitment by a service provider to provide service functionality and results consistent with identified real world effects and
- the commitment by a service **consumer** to interact with the service per specific means and per specified policies,

where both consumer and provider actions are in the manner described in the service description.

The service description provides the basis for the service contract and, in some situations, may be used as an implicit default service contract. In addition, the service description may set mandatory aspects of a service contract, e.g. for security services, or may specify acceptable alternatives. As an example of alternatives, the service description may identify which versions of a vocabulary will be recognized, and the specifics of the contract are satisfied when the consumer uses one of the alternatives. Another alternative could have a consumer identify a policy they require be satisfied, e.g. a standard privacy policy on handling personal information, and a provider that is prepared to accept a policy request would indicate acceptance as part of the service contract by continuing with the interaction. In each of these cases, the actions of the participants are consistent with an implicit service contract without the existence of a formal agreement between the participants.

In the case of business services, it is anticipated that the service contract may take an explicit form and the agreement between business consumer and business service provider is formalized. Formalization requires up-front interactions between service consumer and service provider. In many business interactions, especially between business organizations within or across corporate boundaries, a consumer must have a contractual assurance from the provider or wants to explicitly indicate choices among alternatives, e.g., only use a subset of the business functionality offered by the service and pay a prorated

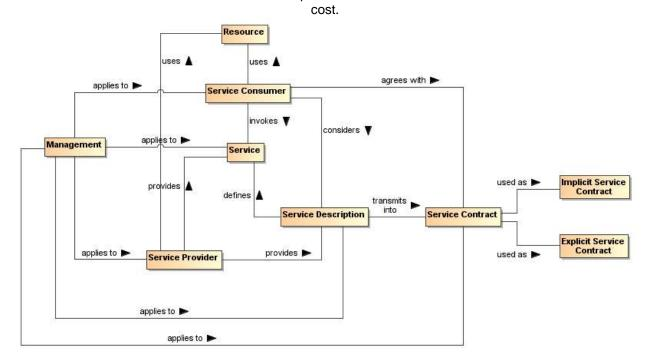


Figure 44 - Management of the service interaction

Consequently, an implicit service contract is an agreement (1) on the consumer side with the terms, conditions, features and interaction means specified in the service description "as is" or (2) a selection 3567 from alternatives that are made available through mechanisms included in the service description, and 3568 neither of these require any a priori interactions between the service consumer and the service provider. 3569 For example, a browser interface may display a checked box indicating the consumer agrees to accept 3570 future advertisement; the consumer can uncheck the box to indicate advertisements should not be sent.

An explicit service contract always requires a form of interaction between the service consumer and the service provider prior to the service invocation. This interaction may regard the choice or selection of the subset of the elements of the service description or other alternatives introduced through the formal agreement process that would be applicable to the interaction with the service and affect related joint action.

Any form of explicit contract couples the service consumer and provider. While explicit contracts may be necessary or desirable in some cases, such as in supply chain management, commerce often uses a mix of implicit and explicit contracts, and a service provider may offer (via service description) a conditional shift from implicit to explicit contract. For example, Twitter offers an implicit contract on the use of its APIs to any application with the limit on the amount of service invocations; if the application has to use more invocations, one has to enter into the explicit fee-based contract with the provider. A case where an implicit contract transforms into an explicit contract may be illustrated when one buys a new computer and it does not work. The buyer returns the computer for repair under the manufacturer's warranty as stated by an implicit purchase contract. However, if the repair does not fix the problem and the seller offers an upgraded model in replacement, the buyer may agree to an explicit contract that limits the rights of the buyer to make the explicit agreement public.

Control of the quality of the service execution, often represented as a service level agreement (SLA), is performed by service monitoring systems and includes both technical and operational business controls. SLA is a part of the service contract and, because of the individual nature of such contracts, may vary from one service contract to another, even for the same consumer. Typically, a particular SLA in the service contract is a concrete instance of the SLA declared in the service description.

Management of the service contracts is based on management policies that may be mentioned in the service description and in the service contracts. Management of the service contracts is mandatory for consumer relationship management. In the case of explicit service contracts, the contracts have to be created, stored, maintained, reviewed/controlled and archived/destroyed as needed. All the activities are management concerns. Explicit service contracts may be stored in specialized repositories that provide appropriate level of security.

Management of the service interfaces is based on several management policies that regulate

- availability of interfaces specified in the service contracts,
- accessibility of interfaces,

3571

3572

3573

3574

3575

3576

3577

3578 3579

3580

3581

3582 3583

3584

3585

3586

3587

3588

3589 3590

3591 3592

3593

3594

3595

3596

3597

3598

3599

3600

3601

3602 3603

3604

3605

3606 3607

3608

- procedures for interface changes,
- interface versions as well as the versions of all parts of the interfaces,
- traceability of the interfaces and their versions back to the service description document.

Management of the SLA is integral to the management of service monitoring and operational service behavior at run-time. An SLA usually enumerates service characteristics and expected performances of the service. Since an SLA carries the connotation of a 'promise', monitoring is needed to know if the promise is being kept. Existence of an SLA itself does not guarantee that the consumer will be provided with the service level specified in the service contract.

3609 The use of an SLA in a SOA ecosystem can be wider than just an agreement on technical performances. 3610 An SLA may contain remedies for situations where the promised service cannot be maintained, or the 3611 real world effect cannot be achieved due to developments subsequent to the agreement. A service

3612 consumer that acts accordingly to realize the real world effect may be compensated for the breach of the SLA if the effect is not realized. 3613

3614 Management of the SLA includes, among others, policies to change, update, and replace the SLA. This 3615 aspect concerns service Execution Context because the business logic associated with a defined

interface may differ in different Execution Contexts and affect the overall performance of the service. 3616

5.3.4.3 Policies

- 3618 "Although provision of management capabilities enables a service to become manageable, the extent and
- degree of permissible management are defined in management policies that are associated with the
- 3620 services. Management policies are used to define the obligations for, and permissions to, managing the
- service" [WSA]. Management policies, in essence, are the realization of governing rules and regulations.
- 3622 As such, some management policies may target services while other policies may target the management
- 3623 of the services.

3617

3626

- In practice, a policy without any means of enforcing it is vacuous. In the case of management policy, we
- 3625 rely on a management infrastructure to realize and enforce management policy.

5.3.4.4 Service Description and Management

- The service description identifies several management objects such as a set of service interfaces and
- related set of SLAs. Service behavioral characteristics and performances specified in the SLA depend on the interface type and its Execution Context. In the service description, a service consumer can find
- the interface type and its Execution Context. In the service description, a service consumer can find references to management policies, SLA metrics, and the means of accessing measured values that
- 3631 together increase assurance in the service quality. At the same time, service description is an artifact that
- 3632 must be managed.
- 3633 In the SOA ecosystem, the service description is the assembled information that describes the service but
- 3634 it may be reported or displayed in different presentations. While each separate version of the service has
- one and only one service description, different categories of service consumers may focus their interests
- on different aspects of the service description. Thus, the same service description may be displayed not
- 3637 only in different languages but also with different cultural and professional accents in the content.
- New service description may be issued to reflect changes and update in the service. If the change in the
- 3639 service does not affect its service description, the new service version may have the same service
- description as the previous version except for the updated version identifier. For example, a service
- description may stay the same if bugs were fixed in the service. However, if a change in the service
- 3642 influences any aspects of the service quality that can affect the real world effect resulting from
- 3643 interactions with the service, the service description must reflect this change even if there are no changes
- 3644 to the service interface.
- Management of the service description as well as of the explicit service contracts is essential for delivery
- of the service to the consumer satisfaction. This management can also prevent business problems rooted
- 3647 in poor communication between the service consumers and the service providers.
- 3648 Thus, management of service description contains, among others, management of the service description
- presentations, the life-cycles of the service descriptions, service description distribution practices and
- 3650 storage of the service descriptions and related service contracts. Collections of service descriptions in the
- 3651 enterprise may manifest a need for specialized registries and/or repositories. Depending on the enterprise
- 3652 policies, an allocation of purposes and duties of registries and repositories may vary but this topic is
- 3653 beyond the current scope.

5.3.5 Management for Monitoring and Reporting

- 3655 The successful application of management relies on the monitoring and reporting aspects of management
- to enable the control aspect. Monitoring in the context of management consists of measuring values of
- managed aspects and evaluating that measurement in relationship to some expectation. Monitoring in a SOA ecosystem is enabled through the use of mechanisms by resources for exposing managed aspects.
- 5000 Do A coopy and the tribute in the tribute of the coopy and the coopy are coopy and the coopy an
- In the SOA framework, this mechanism may be a service for obtaining the measurement. Alternatively,
- 3660 the measurement may be monitored by means of event generation containing updated values of the
- 3661 managed aspect.
- 3662 Approaches to monitoring may use a polling strategy in which the measurements are requested from
- 3663 resources in periodic intervals, in a pull strategy in which the measurements are requested from
- resources at random times, or in a push strategy in which the measurements are supplied by the resource
- 3665 without request. The push strategy can be used in a periodic update approach or in an 'update on
- 3666 change' approach. Management services must be capable of handling these different approaches to
- 3667 monitoring.

3654

- Reporting is the complement to monitoring. Where monitoring is responsible for obtaining measurements,
- reporting is responsible for distributing those measurements to interested stakeholders. The separation
- 3670 between monitoring and reporting is made to include the possibility that data obtained through monitoring
- might not be used until an event impacting the ecosystem occurs or the measurement requires further
- 3672 processing to be useful. In the SOA framework, reporting is provided using services for requesting
- 3673 measurement reports. These reports may consist of raw measurement data, formatted collections of data,
- or the results of analysis performed on measurement data from collections of different managed aspects.
- 3675 Reporting is also used to support logging and auditing capabilities, where the reporting mechanisms
- 3676 create log or audit entries.

3682

3683

3684

3685

3686

3687 3688

3689

3690

3691

3692

3693

3694

3695 3696

3697

3698 3699

3700

3701

3702

3703

3704

3705

3706

3707 3708

3709

3710

3711

3712

3713 3714

3715

3716

3717

5.3.6 Management for Infrastructure

All of the properties, policies, interactions, resources, and management are only possible if a SOA ecosystem infrastructure provides support for managed capabilities. Each managed capability imposes different requirements on the capabilities supplied by the infrastructure in SOA ecosystem and requires that those capabilities be usable as services or at the very least be interoperable.

While not providing a full list of infrastructural elements of a SOA ecosystem, we list some examples here:

- 1. Registries and repositories for services, policies, and related descriptions and contracts
- 2. Synchronous and asynchronous communication channels for service interactions (e.g., network, e-mail, message routing with ability of mediating transport protocols, etc.)
- 3. Recovery capabilities
- 4. Security controls

A SOA ecosystem infrastructure, enabling service management, should also support:

- 1. Management enforcement and control means
- 2. Monitoring and SLA validation controls
- 3. Testing and Reporting capabilities

The combination of manageability properties, related capabilities and infrastructure elements constitutes a certain level of SOA management maturity. While several maturity models exist, this topic is out of the scope of the current document.

5.3.7 Architectural Implication of the SOA Management

SOA Management is one of the fundamental elements of the SOA ecosystem; it impacts all aspects of a service life-cycle, service activities and actions, and a service usage. The key choices that must be made center on management means, methods and manageability properties:

- Every resource of the SOA ecosystem and, particularly, services **MUST** provide manageability properties
 - The set of manageability properties SHOULD include as minimum such properties as lifecycle, combination, configuration, event monitoring, performance, quality of services, and policy manageability
 - Combinations of manageability properties MAY be used in different management methods and tools
- Manageability properties and applicable policies SHOULD be appropriately described in the services description and contracts
- Management processes SHOULD operate (control, enforce and provide a feedback to the governance) via policies, agreements/contracts, and practices defined through governance
- Management functions and information MAY be realized as services and, thus, MUST be managed itself
- Management in the cases, where sufficient guidance is unavailable or for which agreement between all stakeholders cannot be reached, MUST be flexible and adaptable to handle unanticipated conditions without unnecessarily breaking trust relationships
- Management SHOULD engage a monitoring mechanism to enable manageability. Monitoring MUST include
 - Access mechanisms to collected SLA metrics

Assessment mechanisms to compare metrics against policies and contracts

3719 3720

3721 3722

3723

3724

3725

3726

3727

3728

3729

3730

3731

3744

3748

3749

3750 3751

3752

3753

3756

3757

3758

3759

3760

3761

3762

3763

3764

3765

Results of monitoring and reporting **MUST** be made accessible to participants in different ownership domains.

5.4 SOA Testing Model

Testing for SOA combines the typical challenges of software testing and certification with the addition of accommodating the distributed nature and independence of the resources, the greater access of a more unbounded consumer population, and the desired flexibility to create new solutions from existing components over which the solution developer has little if any control. The purpose of testing is to demonstrate a required level of reliability, correctness, and effectiveness that enable prospective consumers to have adequate confidence in using a service. Adequacy is defined by the consumer based on the consumer's needs and context of use. Absolute correctness and completeness cannot be proven by testing; however, for SOA, it is critical for the prospective consumer to know what testing has been performed, how it has been performed, and what were the results.

5.4.1 Traditional Software Testing as Basis for SOA Testing

SOA services are largely software artifacts and can leverage the body of experience that has evolved around software testing. [IEEE 829] specifies the basic set of software test documents while allowing flexibility for tailored use. Many testing frameworks are available but the SOA-RAF does not prescribe the use of any one in particular and choice will be driven by a framework that offers the right amount and level of testing. As such, IEEE-829 can provide guidance to SOA testing and a point of reference for additional test concerns introduced by a SOA approach.

IEEE-829 covers test specification and test reporting through use of several document types, including test plans; test design, test case, and test procedure specifications; and documents to identify, log, and report on test occurrences and artifacts. In summary, IEEE-829 captures (1) what was tested, (2) how it was tested, e.g. the test procedure used, and (3) the results of the test. While the SOA-RAF does not require IEEE-829 artifacts, those with responsibilities for testing should consider how aspects of IEEE-3743

5.4.1.1 Types of Testing

There are numerous aspects of testing that, in total, work to establish that an entity is (1) built as required per policies and related specifications prescribed by the entity's owner, and (2) delivers the functionality required by its intended users. This is often referred to as verification and validation.

In Section 4.4, Policies are described that can be related to testing. These policies may prescribe but are not limited to the business processes to be followed. Policies may also prescribe the standards with which an implementation must comply, as well as the qualifications of and restrictions on the users. In addition to the functional requirements prescribing what an entity does, there may also be non-functional performance and/or quality metrics that state how well the entity performs. The relation of these policies to SOA testing is discussed further below.

The identification of policies is the purview of governance (section 5.1) and the assuring of compliance (including response to noncompliance) with policies is a matter for management (section 5.3).

5.4.1.2 Range of Test Conditions

Test conditions and expected responses are detailed in the test case specification. The test conditions should be designed to cover the areas for which the entity's response must be documented and may include:

- nominal conditions
- boundaries and extremes of expected conditions
- breaking point where the entity has degraded below a certain level or has otherwise ceased effective functioning
- random conditions to investigate unidentified dependencies among combinations of conditions
- errors conditions to test error handling

- 3766 The specification of how each of these conditions should be tested for SOA resources, including the 3767 infrastructure elements of the SOA ecosystem, is beyond the scope of this document but is an area that 3768 evolves along with operational SOA experience.
- 5.4.2 Testing and the SOA Ecosystem 3769
- 3770 Testing of SOA artifacts for use in the SOA ecosystem differs from traditional software testing for several
- reasons. These include a difference in what constitutes the consumer community and what constitutes 3771
- the evolving environment that comprises the SOA ecosystem. In response, testing must include 3772
- 3773 considerations for making a service testable throughout its lifetime.

5.4.2.1 Testing and the Consumer Communities 3774

- 3775 A highly touted benefit of SOA is to enable unanticipated consumers to make use of services for
- unanticipated purposes. Examples of this could include the consumer using a service for a result that 3776
- 3777 was not considered the primary one by the provider or the service may be used in combination with other
- 3778 services in a scenario that is different from the one considered when designing for the initial target
- consumer community. It is unlikely that a new consumer will push the services back to anything 3779
- 3780 resembling the initial test phase to test the new use, and thus additional paradigms for testing are
- necessary. The potential responsibilities related to such "consumer testing" are discussed further below. 3781
- 3782 In addition to consumers who interact with a service to realize the described real world effects, the
- 3783 developer community is also intended to be a consumer. In the SOA vision of reuse, the developer
- 3784 composes new solutions using existing services, where the existing services provide desired real world
- 3785 effects that are needed by the new solution. The composed solution must be tested for its intended
- 3786 functionality, and the component service may need particular attention if its use is different from its typical
- use as a separate offering. Note, the composition developer is not expected to own a private copy of a 3787
- component service, and testing may be dependent on test interfaces provided by the component service. 3788

5.4.2.2 Testing and the Evolving SOA Ecosystem

- 3790 The distributed, unbounded nature of the SOA ecosystem makes it unlikely to have an isolated test
- environment that duplicates the operational environment. A traditional testing approach often makes use 3791
- 3792 of a test system that is identical to the eventual operational system but isolated for testing. After testing is 3793
- successfully completed, the tested entity would be migrated to the operational environment, or the test
- 3794 environment may be delivered as part of the system to become operational. This is not feasible for the
- 3795 SOA ecosystem as a whole.

3789

- 3796 SOA services must be testable in the environment and under the conditions that can be encountered in
- 3797 the operational SOA ecosystem. As the ecosystem is in constant change, so some level of testing is
- 3798 continuous through the lifetime of the service, leveraging utility services used by the ecosystem
- infrastructure to monitor its own health and respond to situations that could lead to degraded 3799
- 3800 performance. This implies the test resources must incorporate aspects of the SOA paradigm, and a
- 3801 category of services may be created to specifically support and enable effective monitoring and
- 3802 continuous testing for resources participating in the SOA ecosystem.
- 3803 While SOA within an enterprise may represent a more constrained and predictable operational
- 3804 environment, the composability and unanticipated use aspects are highly touted within the enterprise.
- 3805 The expanded perspective on testing may not be as demanding within an enterprise but fuller
- 3806 consideration of the ecosystem enables the enterprise to be more responsive should conditions change.

3807 5.4.3 Elements of SOA Testing

- 3808 IEEE-829 emphasizes identifying what is to be tested, how it is to be tested, and by whom the testing is to 3809 be done. This is equally applicable to SOA testing.
- 5.4.3.1 What is to be Tested 3810
- 3811 The focus of this discussion is the SOA service. It is recognized that the infrastructure components of
- 3812 any SOA environment are likely to also be SOA services and, as such, falls under the same testing

guidance. Other resources that contribute to a SOA environment may not be SOA services, but are expected to satisfy the intent if not the letter of guidance presented here.

The following discussion often focuses on a singular SOA service but it is implicit that any service may be a composite of other services. As such, testing the functionality of a composite service may effectively be testing an end-to-end business process that is being provided by the composite service. If new versions are available for the component services, appropriate end-to-end testing of the composite may be required in order to verify that the composite functionality is still adequately provided. The level of required testing of an updated composite service depends on policies of those providing the service, policies of those using the service, and mission criticality of those depending on the service results.

The Service Description model (Figure 16) elaborates on described aspects of a service:

- the service functionality and technical assumptions that underlie the functionality;
- the policies that describe conditions of use;

- the service interface that defines information exchange with the service;
- service reachability that identifies how and where message exchange is to occur; and
- metrics access for any participant to have information on how a service is performing.

The aspects represent joint concerns of all the stakeholders, and service testing must provide adequate assurance that each of these aspects is operational as defined. In particular:

- Service functionality is an early and ongoing focus of testing to ensure the service accurately
 reflects the described functionality and the described functionality accurately addresses the
 consumer needs.
- Policies constraining service development, such as coding standards and best practices, require
 appropriate testing and auditing during development to ensure compliance. Policies that define
 conditions of use are initially tested during service development and are continuously monitored
 during the operational lifetime of the service.
- At any point where the interface is modified or exposes a new resource, the message exchange should be monitored both to ensure the message reaches its intended destination and it is parsed correctly once received.
- The service interface is also tested when the service endpoint changes. Functioning of a service endpoint at one time does not guarantee it is functioning at another time, e.g. the server with the endpoint address may be down, making testing of service reachability a continual monitoring function through the life of the service's use of the endpoint.
- Metrics are a key indicator for consumers to decide if a service is adequate for their needs. For
 instance, the average response time or the recent availability can be determining factors even if
 there are no rules or regulations promulgated through the governance process against which
 these metrics are assessed. Testing will ensure that the metrics access indicated in the service
 description is accurate.

The individual test requirements highlight aspects of the service that testing must consider but testing must establish more than isolated behavior. The emphasis is the holistic results of interacting with the service in the SOA environment. Recall that the execution context is the set of agreements between a consumer and a provider that define the conditions under which service interaction occurs. Variations in the execution context require monitoring to ensure that different combinations of conditions perform together as desired. For example, if a new privacy policy takes additional resources to apply, this may affect quality of service and propagate other effects. These could not be tested during the original testing if the alternate policy did not exist at that time.

5.4.3.2 How Testing is to be Done

Testing should follow well-defined methodologies and, if possible, should reuse test artifacts that have proven generally useful for past testing. For example, IEEE-829 notes that test cases are separated from test designs to allow for use in more than one design and to allow for reuse in other situations. As with description of a service in the SOA ecosystem, description of testing artifacts enables awareness of the artifact and describes how the artifact may be accessed or used.

As with traditional testing, the specific test procedures and test case inputs are important so the tests are unambiguously defined and entities can be retested in the future. Automated testing and regression testing may be more important in the SOA ecosystem in order to re-verify a service is still acceptable

when incorporated in a new use. For example, if a new use requires the services to deal with input
parameters outside the range of initial testing, the tests could be rerun with the new parameters. If the
testing resources (e.g. services that support re-executing test cases) are available to consumers within
the SOA ecosystem, the testing as designed by test professionals could be consumed through a service
accessed by consumers, and their results could augment those already in place. This is discussed
further in the next section.

5.4.3.3 Who Performs the Testing

As with any software, the first line of testing is unit testing done by software developers. It is likely that initial testing will be done by those developing the software but may also be done independently by other developers. For SOA development, unit testing is likely confined to a development sandbox isolated from the SOA ecosystem.

SOA testing will differ from traditional software testing in that testing beyond the development sandbox must incorporate aspects of the SOA ecosystem, and those doing the testing must be familiar with both the characteristics and responses of the ecosystem and the tools, especially those available as services, to facilitate and standardize testing. Test professionals will know what level of assurance must be established as the exposure of the service to the ecosystem and ecosystem to the service increases towards operational status. These test professionals may be internal resources to an organization or may evolve as a separate discipline provided through external contracting.

As noted above, it is unlikely that a complete duplicate of the SOA ecosystem will be available for isolated testing, and thus use of ecosystem resources will manifest as a transition process rather than a step change from a test environment to an operational one. This is especially true for new composite services that incorporate existing operational services to achieve the new functionality. The test professionals will need to understand the available resources and the ramifications of this transition.

As with current software development, a stage beyond work by test professionals will make use of a select group of typical users (commonly referred to as beta testers) to report on service response during typical intended use. This establishes fitness by the consumers, providing final validation of previously verified processes, requirements, and final implementation.

In traditional software development, beta testing is the end of testing for a given version of the software. However, although the initial test phase can establish an appropriate level of confidence consistent with the designed use for the initial target consumer community, the operational service will exist in an evolving ecosystem, and later conditions of use may differ from those thought to be sufficient during the initial testing. Thus, operational monitoring becomes an extension of testing through the service lifetime. This continuous testing will attempt to ensure that a service does not consume an inordinate amount of ecosystem resources or display other behavior that degrades the ecosystem, but it will not undercover functional errors that may surface over time.

As with any software, it is the responsibility of the consumers to consider the reasonableness of solutions in order to spot errors in either the software or the way the software is being used. This is especially important for consumers with unanticipated uses that may go beyond the original test conditions. It is unlikely the consumers will initiate a new round of formal testing unless the new use requires a significantly higher level of confidence in the service. Rather the consumer becomes a new extension to the testing regiment. Obvious testing would include a sanity check of results during the new use. However, if the details of legacy testing are associated with the service through the service description and if testing resources are available through automated testing services, then the new consumers can rerun and extend previous testing to include the extended test conditions. If the test results are acceptable, these can be added to the documentation of previous results and become the extended basis for future decisions by prospective consumers on the appropriateness of the service. If the results are not acceptable or in some way questionable, the responsible party for the service or testing professionals can be brought in to decide if remedial action is necessary.

5.4.3.4 How Testing Results are Reported

For any SOA service, an accurate reporting of the testing a service has undergone and the results of the testing is vital to consumers deciding whether a service is appropriate for intended use. Appropriateness may be defined by a consumer organization and require specific test regiments culminating in a

- 3918 certification; appropriateness could be established by accepting testing and certifications that have been 3919 conferred by others.
- 3920 The testing and certification information should be identified in the service description. Referring to the 3921 general description model of Figure 14, tests conducted by or under a request from the service owner (see
- 3922 ownership in section 3.2.4) would be captured under Annotations from Owners. Testing done by others (such as consumers with unanticipated uses) could be associated through Annotations from 3rd Parties. 3923
- 3924 Consumer testing and the reporting of results raise additional issues. While stating who did the testing is
- mandatory, there may be formal requirements for authentication of the tester to ensure traceability of the 3925
- 3926 testing claims. In some circumstances, persons or organizations would not be allowed to state testing
- claims unless the tester was an approved entity. In other cases, ensuring the tester had a valid email 3927
- may be sufficient. In either case, it would be at the discretion of the potential consumer to decide what 3928
- level of authentication was acceptable and which testers are considered authoritative in the context of 3929
- 3930 their anticipated use.
- 3931 Finally, in a world of openly shared information, we would see an ever-expanding set of testing
- 3932 information as new uses and new consumers interact with a service. In reality, these new uses may
- 3933 represent proprietary processes or classified use that should only be available to authorized parties.
- 3934 Testing information, as with other elements of description, may require special access controls to ensure
- 3935 appropriate access and use.

5.4.4 Testing SOA Services

- 3937 Testing of SOA services should be consistent with the SOA paradigm. In particular, testing resources 3938 and artifacts should be visible in support of service interaction between providers and consumers, where
- 3939 here the interaction is between the testing resource and the tester. In addition, the idea of opacity of the implementation should limit the details that need to be available for effective use of the test resources. 3940
- 3941 Software testing is a gradual exercise going from micro inspection to testing macro effects. A typical
- 3942 testing process is likely to begin with the traditional code reviews. SOA considerations would account for
- 3943 the distributed nature of SOA, including issues of distributed security and best practices to ensure secure 3944 resources.

3936

- 3945 Code review is likely followed by unit testing in a development sandbox isolated from the operational
- 3946 environment. The unit testing is done with full knowledge of the service internal structure and knowledge of resources representing underlying capabilities. Some aspects of testing may require external
- 3947 dependencies be satisfied, and this is often done using substitutes that mimic some aspects of the 3948
- 3949 performance of an operational service without committing to the real world effects that the operational
- 3950 service would produce. Unit testing includes tests of the service interface to ensure exchanged messages
- 3951 are as specified in the service description and the messages can be parsed and interpreted as intended.
- 3952 Unit testing also verifies intended functionality and that the software has dealt correctly with internal 3953 dependencies, such as access to other dedicated resources.
- 3954 After unit testing has demonstrated an adequate level of confidence in the service, the testing must 3955 transition from the tightly controlled environment of the development sandbox to an environment that
- 3956 more closely resembles the operational SOA ecosystem or, at a minimum, the intended enterprise. While
- sandbox testing will substitute for some interactions with the SOA environment, such as an interface to a 3957
- 3958 security service without the security service functionality, the dynamic nature of SOA makes a full
- 3959 simulation infeasible to create or maintain. This is especially true when a new composite service makes
- use of operational services provided by others. Thus, at some point before testing is complete, the 3960 service will need to demonstrate its functionality by using resources and dealing with conditions that only 3961
- exist in the full ecosystem or the intended enterprise. Some of these resources may still provide test 3962
- 3963 interfaces but the interfaces will be accessible using the SOA environment and not just implemented for 3964 the sandbox.
- 3965 At this stage, the opacity of the service becomes important as the details of interacting with the service now rely on correct use of the service interface and not knowledge of the service internals. The workings 3966
- of the service will only be observable through the real world effects realized through service interactions 3967 and external indications that conditions of use, such as user authentication, are satisfied. Monitoring the 3968
- behavior of the service will depend on service interfaces that expose internal monitoring or provide 3969
- 3970 required information to the SOA infrastructure monitoring function. The monitoring required to test a new

service is likely to have significant overlap with the monitoring the SOA infrastructure includes to monitor its own health and to identify and isolate behavior outside of acceptable bounds. This is exactly what is needed as part of service testing, and it is reasonable to assume that the ecosystem transition includes use of operational monitoring rather than solely dedicated monitoring for each service being tested. Use of SOA monitoring resources during the explicit testing phase sets the stage for monitoring and a level of continual testing throughout the service lifetime.

In summary, consider the example of a new composite service that combines the real world effects and complies with the conditions of use of five existing operational services. The developer of the composite service does not own any of the component services and has limited, if any, ability to get the distributed owners to do any customization. The developer also is limited by the principle of opacity to information comprising the service description, and does not know internal details of the component services. The developer of the composite service must use the component services as they exist as part of the SOA environment, including what is provided to support testing by new users.

5.4.5 Architectural Implications for SOA Testing

3977

3978

3979 3980

3981

3982 3983

3984 3985

3986

3987

3988

3989

3990

3991

3992 3993

3994

3995

3996

3997 3998

3999

4000

4001

The discussion of SOA Testing indicates numerous architectural implications that **MUST** be considered for testing of resources and interactions within the SOA ecosystem:

- SOA services **MUST** be testable in the environment and under the conditions that can be encountered in the operational SOA ecosystem.
- The distributed, boundary-less nature of the SOA ecosystem makes it infeasible to create and
 maintain a single testing substitute of the entire ecosystem to support testing activities. Test
 protocols MUST recognize and accommodate for changes to and activities within the ecosystem.
- A standard suite of monitoring services SHOULD be defined, developed, and maintained. This SHOULD be done in a manner consistent with the evolving nature of the ecosystem.
- Services SHOULD provide interfaces that support access in a test mode.
- Testing resources **MUST** be described and their descriptions **MUST** be catalogued in a manner that enables their discovery and access.
- Guidelines for testing and ecosystem access MUST be established and the ecosystem MUST be able to enforce those guidelines asserted as policies.
- Services SHOULD be available to support automated testing and regression testing.
- Services **SHOULD** be available to facilitate updating service description by authorized participants who has performed testing of a service.

6 Conformance

6.1 Conformance Targets

- 4004 This Reference Architecture Foundation is an abstract architectural description of Service Oriented 4005 Architecture. As such, tests of conformance to the RAF should be concerned primarily with adherence to 4006 principles rather than technical details such as prescribed syntax or coding conventions. Relevant 4007 principles are set out in the RAF through
- 4008 the modeling of concepts and relationships (defining what it means to realize, own, and use SOA-4009 based systems and have such systems participate in a SOA ecosystem); and
 - a series of Architectural Implications.
- 4011 The discussion of concepts and relationships that elaborate the SOA principles in each of the main
- 4012 sections above culminates in an 'Architectural Implications' section (sections 3.4, 4.1.4, 4.2.3, 4.3.6,
- 4013 4.4.3. 5.1.4. 5.2.5. 5.3.7. and 5.4.5), where these sections contain formal conformance requirements
- ("MAY", "MUST", "SHOULD") in accordance with [RFC 2119]. 4014
- 4015 In discussing conformance, we use the term SOA-RAF Target Architecture to identify the (typically
- concrete) architecture that may be considered as conforming to the abstract principles outlined in this 4016
- 4017 document.

4002

4003

4010

4018 4019

4020

4032

SOA-RAF Target Architecture

- An architectural description of a system that is intended to be viewed as conforming to the SOA-RAF
- 4021 While we cannot guarantee interoperability between target architectures (or more specifically between
- 4022 applications and systems residing within the ecosystems of those target architectures), the likelihood of 4023 interoperability between target architectures is increased by conformance to this Reference Architecture
- 4024 Framework as it facilitates semantic engagement between the different ecosystems.

6.2 Conformance and Architectural Implications 4025

- 4026 The SOA-RAF focuses on concepts, and the relationships between them, that are needed to enable
- SOA-based systems to be realized, owned, and used. The Architectural Implications reflect specific 4027
- 4028 elements that will be reflected in a more concrete architecture based on the SOA-RAF.
- 4029 Conformance can therefore be measured both in terms of how a SOA-RAF Target Architecture uses the
- concepts and models outlined in the SOA-RAF; and how the various Architectural Implications have been 4030
- 4031 addressed.

6.3 Conformance Summary

- 4033 Concepts described in the RAF SHOULD be expressed and used in the target architecture. If used, such
- expression MUST reflect the relationships identified within this document. 4034
- 4035 Terminology within the target architecture **SHOULD** be identical to that in the RAF and the terms used
- 4036 refer to the same concepts; and any graph of concepts and relationships between them that are used
- 4037 **MUST** be consistent with the RAF.
- 4038 The SOA-RAF Target Architecture **MUST** take account of the Architectural Implications in the sections
- 4039 listed above.

Appendix A. Acknowledgements

The following individuals have participated in the work of the technical committee responsible for creation of this specification and are gratefully acknowledged:

4043 **Participants**:

4040

4044 Chris Bashioum, MITRE Corporation
 4045 Rex Brooks, Individual Member
 4046 Peter F Brown, Individual Member
 4047 Scott Came, Search Group Inc.
 4048 Joseph Chiusano, Booz Allen Hamilton

4049 Robert Ellinger, Northrop Grumman Corporation

4050 David Ellis, Sandia National Laboratories 4051 Jeff A. Estefan, Jet Propulsion Laboratory

Don Flinn, Individual Member 4052 Anil John, Johns Hopkins University 4053 4054 Ken Laskey, MITRE Corporation Boris Lublinsky, Nokia Corporation 4055 Francis G. McCabe, Individual Member 4056 4057 Christopher McDaniels, USSTRATCOM 4058 Tom Merkle, Lockheed Martin Corporation 4059 Jyoti Namjoshi, Patni Computer Systems Ltd.

4060 Duane Nickull, Adobe Inc. 4061 James Odell, Associate

4062 Michael Poulin, Fidelity Investments
 4063 Kevin Smith, Individual Member
 4064 Michael Stiefel, Associate

4065 Danny Thornton, Northrop Grumman

4066 Timothy Vibbert, Lockheed Martin Corporation 4067 Robert Vitello, New York Dept. of Labor

The committee would particularly like to underline the significant writing and conceptualization contributions made by Chris Bashioum, Rex Brooks, Peter Brown, Dave Ellis, Jeff Estefan, Ken Laskey, Boris Lublinsky, Frank McCabe, Michael Poulin, Kevin Smith and Danny Thornton

4070 4071

4068

4069

Appendix B. Index of Defined Terms

Action40	Policy Conflict77
Action Level Real World Effect51	Policy Conflict Resolution77
Actor26	Policy Constraint76
Authority28	Policy Decision76
Business functionality30	Policy Enforcement77
Business solution38	Policy Framework75
Capability31	Policy Object76
Communication36	Policy Ontology76
Composability38	Policy Owner76
Constitution25	Policy Subject76
Consumer29	Presence65
Contract36	Private State41
Delegate26	Protocol65
Endpoint65	Provider29
Governance81	Real World Effect31
Governance Framework82	Regulation83
Governance Processes82	Requirement31
Identifier32	Resource32
Joint Action40	Responsibility28
Leadership82	Right28
Logical Framework76	Risk34
Manageability100	Rule83
Manageability property100	Security90
Mediator29	Semantic Engagement37
Message Exchange68	Service Contract104
Need31	Service Level Real World Effect51
Non-Participant26	Shared State41
Obligation29	SOA Ecosystem22
Operations68	SOA-based System22
Owner29	Social Structure24
Ownership33	Stakeholder26
Ownership Boundary33	State41
Participant26	Trust34
Permission28	Willingness34
Policy35	

Appendix C. Relationship to other SOA Open Standards

Numerous efforts have been working in the space of defining standards for SOA and its applications. The
OASIS SOA-RM Technical Committee and its SOA-RA Sub-Committee has established communications
with several of these efforts in an attempt to coordinate and facilitate among the efforts. This appendix
notes some of these efforts.

C.1 Navigating the SOA Open Standards Landscape Around Architecture

The white paper *Navigating the SOA Open Standards Landscape Around Architecture* issued jointly by OASIS, OMG, and The Open Group **[SOA NAV]** was written to help the SOA community at large navigate the myriad of overlapping technical products produced by these organizations with specific emphasis on the 'A' in SOA, i.e., Architecture.

The white paper explains and positions standards for SOA reference models, ontologies, reference architectures, maturity models, modeling languages, and standards work on SOA governance. It outlines where the works are similar, highlights the strengths of each body of work, and touches on how the work can be used together in complementary ways. It is also meant as a guide to users for selecting those specifications most appropriate for their needs.

While the understanding of SOA and SOA Governance concepts provided by these works is similar, the evolving standards are written from different perspectives. Each specification supports a similar range of opportunity, but has provided different depths of detail for the perspectives on which they focus. Although the definitions and expressions may differ, there is agreement on the fundamental concepts of SOA and SOA Governance.

The following is a summary taken from [SOA NAV] of the positioning and guidance on the specifications:

- The OASIS Reference Model for SOA (SOA RM) is, by design, the most abstract of the specifications positioned. It is used for understanding core SOA concepts
- The Open Group SOA Ontology extends, refines, and formalizes some of the core concepts of the SOA RM. It is used for understanding core SOA concepts and facilitates a model-driven approach to SOA development.
- The OASIS Reference Architecture Foundation for SOA (this document) is an abstract, foundational reference architecture addressing a broader ecosystem viewpoint for building and interacting within the SOA paradigm. It is used for understanding different elements of SOA, the completeness of SOA architectures and implementations, and considerations for reaching across ownership boundaries where there is no single authoritative entity for SOA and SOA governance.
- The Open Group SOA Reference Architecture is a layered architecture from consumer and
 provider perspective with cross cutting concerns describing these architectural building blocks
 and principles that support the realizations of SOA. It is used for understanding the different
 elements of SOA, deployment of SOA in enterprise, basis for an industry or organizational
 reference architecture, implication of architectural decisions, and positioning of vendor products in
 a SOA context.
- The Open Group SOA Governance Framework is a governance domain reference model and method. It is for understanding SOA governance in organizations. The OASIS Reference Architecture for SOA Foundation contains an abstract discussion of governance principles as applied to SOA across boundaries
- The Open Group SOA Integration Maturity Model (OSIMM) is a means to assess an
 organization's maturity within a broad SOA spectrum and define a roadmap for incremental
 adoption. It is used for understanding the level of SOA maturity in an organization
- The Object Management Group SoaML Specification supports services modeling UML extensions. It can be seen as an instantiation of a subset of the Open Group RA used for representing SOA artifacts in UML.

4073

4074

4079

4080 4081

4082

4083

4084

4085

4086

4087

4088

4089

4090

4091 4092

4093 4094

4095

4096

4097

4098

4099 4100

4101

4102

4103

4104 4105

4106

4107 4108

4109

4110

4111

4112

4113

4114

4115

4116

4117

4118

4119

4120

4121

Fortunately, there is a great deal of agreement on the foundational core concepts across the many independent specifications and standards for SOA. This can be best explained by broad and common experience of users of SOA and its maturity in the marketplace. It also provides assurance that investing in SOA-based business and IT transformation initiatives that incorporate and use these specifications and standards helps to mitigate risks that might compromise a successful SOA solution.

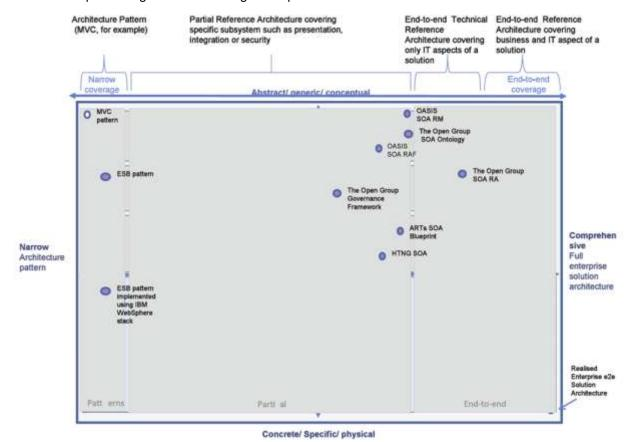


Figure 45 - SOA Reference Architecture Positioning (from 'Navigating the SOA Open Standards Landscape Around Architecture', © OASIS, OMG, The Open Group)

C.2 The Service-Aware Interoperability Framework: Canonical

Readers of the RAF are strongly encouraged to review a document recently published by the Health Level Seven (HL7) Architecture Board (ArB) entitled *The Service-Aware Interoperability Framework: Canonical.* The document was developed over the past four years, and represents a substantive, industry-specific effort (i.e. the large but vertical healthcare industry) to surface, define, and discuss in detail various aspects of a number of critical success factors involved in implementing large-scale (i.e. enterprises-level) architectures with a focus on achieving both intra- and inter-enterprise technical interoperability irrespective of the particular exchange mechanism involved, e.g. service interface, messages, or structure documents.

In addition to providing an independent validation for the both the general focus as well as some of the specifics of the RAF (especially those involving the importance of governance in achieving large-scale interoperability), the HL7 document underscores several important aspects of the RAF including:

1. A validation of one of the RAF's primary claims, i.e. the need to specifically focus on intra- and interenterprise interoperability as a first-class citizen in any enterprise (or cross-enterprise) architecture discussion irrespective of the particular choice of enterprise architecture approach, framework, or implementation technology, e.g. TOGAF, Zachman, ODP, SOA, etc. In addition, the HL7 document clearly articulates – as the RAF does as well – the difficulties involved in achieving that focus in such

- 4147 a manner that it can be manifest in operationally effective and manageable processes and 4148 deliverables.
- 4149 2. An agreement as to the critical importance of governance as the root of any successful effort to implement large-scale, cross-boundary interoperability aimed at achieving a collective shared mission or goal. In particular, both documents share the notion that 'technical-level' governance e.g. service or message-level technical interchange specifications must itself be a manifestation of a higher-level, cross-jurisdictional agreement on desired goals, responsibilities, accountabilities, and deliverables.
- 4155 3. A validation of the importance of core SOA constructs as constructs useful in expressing many of the central aspects of interoperability irrespective of whether a particular interoperability scenario is 4156 actually 'realized' using SOA-compatible technologies. (NOTE: Although it might at first appear that 4157 the OASIS document is more 'service-focused' than the 'service-aware' document from HL7, there 4158 4159 are considerably more similarities than differences in these slightly different foci secondary to the fact 4160 that both documents are intent on describing principles and framework concepts rather than delving 4161 into technical details. There are, however, certain instances where content of the OASIS document would be likely to find its analogue in SAIF Implementation Guides rather than in the SAIF Canonical 4162 4163 Definition document.)
- 4. The need for specific, explicit statements of those aspects of a given component that affects its ability to participate in a reliable, predictable manner in a variety of interoperability scenarios. In particular, component characteristics must be explicitly expressed in both design-time and run-time contexts as implicit assumptions are the root of most failures to achieve successfully cross-boundary interoperability irrespective of the chosen technical details of a particular interoperability instance.

4169 In summary, although the two documents are clearly not identical in their specifics, e.g. there are 4170 differences in the language used to name various concepts, constructs, and relationships; there are some differences in levels of abstraction regarding certain topics, etc.; and although the OASIS RAF is more 4171 directly focused on services as a final implementation architecture than the HL7 SAIF CD, the 4172 commonalities of purpose, content, and approach present in the two documents - documents which were 4173 developed by each organization without any knowledge of the others' work in what clearly are areas of 4174 4175 common interest and concern - far outweighs their differences. As such, the HL7 ArB and the OASIS 4176 RAF Task Force have agreed to work together going forward to obtain the highest degree of alignment 4177 and harmonization possible between the two documents including the possible development of a joint 4178 document under the auspices of one of the ISO software engineering threads.

- 4179 The current version of the HL7 document as well as all future versions is available at:
- 4180 http://www.hl7.org/permalink/?SAIFCDR1PUBLIC

C.3 IEEE Reference Architecture

- 4182 As the RAF has been finalized, a new initiative has appeared from the Institute of Electrical and
- 4183 Electronics Engineers (IEEE) to develop a SOA Reference Architecture. Encouragingly, the working
- 4184 group established decided not to start from scratch but instead take account of existing work. Its initial
- 4185 phase of work is currently ongoing (Summer 2012) and is concentrating on assessing both the current
- 4186 RAF and The Open Group's SOA Reference Architecture. The desire at this stage is to endorse these
- 4187 two works rather than to create a new one.

C.4 RM-ODP

4181

4188

- 4189 The Reference Model for Open Distributed Processing (the RM-ODP) is an international standard
- 4190 developed by the ISO and ITU-T standardization organizations [ISO/IEC 10746]. It provides a set of
- 4191 concepts and structuring rules for describing and building open distributed systems, structured in terms of
- 4192 five viewpoints, representing concerns of different stakeholders.
- 4193 From an architectural point of view, there is no significant difference between service-oriented
- 4194 architectures (SOA) and the architectural framework defined in ODP. Some argue that current service-
- oriented approaches can be understood as a subset of the more general ODP approach [LININGTON].
- 4196 Many of the concepts and principles in the RAF and the RM-ODP are indeed closely aligned.

- In common with the RAF, RM-ODP uses the Viewpoint construct of **[ISO/IEC 42010]** in order to articulate the work, context and concepts.
- There is a danger of over-simplifying the comparison and losing some of the important mapping between the concepts in the two works but a high-level comparison follows.
- 4201 The enterprise viewpoint and the information viewpoint share many aspects in common with the
- 4202 RAF's SOA Ecosystem view and its associated models and are mainly concerned with: understanding,
- 4203 defining and modeling organizational context in which a distributed system is to be built and operated;
- defines how sets of participants should behave in order to achieve specific objectives; roles played;
- 4205 processes and interactions involved; enterprise policies (obligations, permissions, prohibitions,
- 4206 authorizations) that constrain behavior in different roles; and descriptions of behavior expressing
- 4207 functionality or capability provided by one party to others who can use the service to satisfy their own
- 4208 business needs, resulting in an added value to them.
- 4209 The **computational viewpoint** maps closely to the RAF Service Model and is concerned with describing
- 4210 basic functionality of the processes and applications supporting enterprise activities. They are both
- 4211 concerned with interactions at interfaces between and across organizational or ownership boundaries.
- 4212 The RM-ODP standard also provides a well-defined **conformance framework**, providing links between
- 4213 specifications and implementations and thus supporting testing and which corresponds to the RAF's
- 4214 Architectural Implications sections.
- 4215 The ODP viewpoint languages are defined in abstract way and can be supported by several notations.
- 4216 The use of UML notation in expressing ODP viewpoint languages is defined in a separate ISO standard.
- 4217 Use of UML for ODP system specification ('UML4ODP' for short) [ISO/IEC IS 19793].